
Report & Accounts



PENSION FUND

2013



Contents

Chair's Introduction	4
Highlights of the year	6
Top 20 equity holdings	7
Management structure	8
Investment report	10
Myners principles	22
Statement of accounts	23
Actuarial statement	61
Scheme administration	63
Employer contributions	68
The LGPS at a glance	80
Policy Statements	81
- Funding Strategy	82
- Governance Policy	98
- Governance Compliance Statement	101
- Core Belief Statement	106
- Statement of Investment Principles	108
- Communications Policy	115
- Pension Administration Strategy	119
Useful contacts	125

Chair's introduction

Last year, investments delivered excellent returns, the Fund increased in value by £1.4bn to £12.6bn, there was a pay freeze for many employees and retirements of employees were generally well managed. Yet despite all those positives, most of our employers accounting for pension costs reports showed a small decline in funding level / increase in deficits for those employers with a 31st March year end. The reason of course is mainly because of the further falls in gilt yields to unprecedented levels. These are undoubtedly very tough times:

- tough for many of our employee members who have now experienced a pay freeze for 3 years and seen big reductions in the numbers employed at their organisation;
- tough for our employers that have to manage during a period of unprecedented reductions in public sector funding; and
- tough for us as administering authority who need to balance the aims of affordability and stability of cost with prudence and sound governance.

There remains great economic uncertainty with many developed economies struggling to return to and sustain growth.

Governments and central banks are trying to support growth through keeping interest rates low and using quantitative easing. Recent announcements suggest this will continue except perhaps in the US where the Chairman of the Federal Reserve has flagged the possibility of reducing the scale of QE. At the same time, Governments are struggling to bring their fiscal deficits down to manageable levels and thus national debts are increasing. We have seen in some European countries a violent response to the austerity measures and the impact of youth unemployment.

The UK economy is also struggling. The country's credit rating has been downgraded and the new Governor of the Bank of England has flagged his intentions of trying to keep interest rates low to support growth. The reductions being sought in public expenditure has an economic impact and they also have a material impact on scheme members and employers. From my perspective these structural changes of reducing employee membership and increasing maturity of liabilities set in the context of the current economic environment and the need to manage increasing deficits, is the biggest challenge that we face.

The Panel and I are focusing on factors that will help deliver our long term aim "to provide secure pensions, effectively and efficiently delivered at an affordable and stable cost to employers". I set out below some background on the issues and how we are responding.

Funding Issues

- Expected to remain amongst the best funded with relatively low employer contributions

The 2013 Actuarial Valuation process is now well underway. We will be consulting on our Funding Strategy Statement in the Autumn; this provides guidance to the Actuary on how he should undertake this valuation.

Whilst investment returns have exceeded the Actuary's assumption made in the 2010 valuation, the impact of the fall in yields on Government bonds more than offsets the investment gains through the adverse impact this has on the valuation of liabilities.

The expectation is that GMPF's funding level will remain amongst the best of LGPS funds on a like for like basis, but the expectation remains that further increases in employer contributions will be required from April 2014.

The consequences of the changes in membership primarily increase potential volatility of cost and affordability to the employer. The Employer Viability and Funding Working Group are focusing on the 2013 valuation and the short and long term solutions to managing volatility and affordability. Key to long term success will be ensuring that the Fund is ready to take advantage of the investment opportunities that arise.

Investment Performance

- An excellent year with returns of 14.5%

The Fund's return of 14.5% compares favorably with the local authority average of 13.8%.

GMPF has an excellent long term track record and this is detailed on page 13. It is this strong investment performance that has underpinned the funding level. Looking forward, the impact of investment returns on contributions is growing as illustrated by the fact that a 1% investment return now equates to 8% of pay.

During 2013/14, we will be implementing some changes in our investment management arrangements with the aims of improving return and increasing manager diversification.

Membership Changes

- A Perfect Storm Continues?

The recent announcement by the Chancellor flagging further savings of 10% being required by local authorities in 2015 adds to the challenges facing employers in managing their budgets. Assuming the number of employees reduces in line with the budget reductions, there could be a 30% + fall in employees by 2016.

We are also seeing the number of employers continue to increase, in particular as more schools choose to convert to academy status and employers consider alternative means of service delivery. These changes are adding to the reduction in employee members at local authorities.

The introduction of auto-enrolment and the 50:50 option in the new 2014 scheme (when a member can receive 50% of the benefits for 50% of the cost) will add to and help maintain employee membership.

Regulatory and Legislative Change

- Wide ranging changes being consulted on and introduced

DCLG is fine tuning the regulatory changes necessary to introduce the new 2014 scheme that changes the LGPS from a final salary scheme to a career average structure. The new scheme continues to offer a good benefit package with many members having the opportunity to earn a pension in excess of that achievable from the final salary scheme. We need stability in the LGPS to encourage and support pension saving. The big challenge will come if medium term investment returns do not help to reduce deficits across LGPS funds.

The introduction of the single tier pension and the end of "contracting out" in 2016 is potentially a very significant issue for employers. The NI contracted out rebate ends and this results in higher NI contributions for both employees and employers. For an employer, this cost is estimated to average 2% of the pay bill. Representations are being made to the Treasury on this matter.

The Public Service Pensions Act 2013 introduces a requirement for a LGPS Advisory Board. This will be tested by a Shadow Board that is currently in the process of being established. The Board's core role will be to make recommendations to the Secretary of State, the Pensions Regulator, Local Pension Boards and Scheme Managers to improve the effective administration, governance, performance and cost management of the LGPS. DCLG have also published a discussion paper on new governance arrangements for the LGPS at the individual fund level. There is also a call for evidence issued by DCLG/LGA looking at the options for reform that would best meet the aims of improving investment returns and dealing with deficits. These are very significant matters that could result in material changes to the way in which the LGPS is administered and delivered. We look forward to contributing to this debate.

Local Investment

We continue to progress local investment opportunities with the twin aims of commercial returns and supporting the area. It is good to see the national initiatives being developed that reflect the importance of delivering investment that gives commercial returns and other economic benefits.



Conclusion

The issues that I have flagged in my introduction are each in their own right challenging. Put them together and add in continued expectations of improving life expectancy and the weakening covenant strength of a small number of our employers and the complexity of issues that we face has never been greater.

The changes have important implications for the employee, employer and GMPF. We will need to work closely together to help manage the challenges and take advantage of the opportunities that the future brings. We will need to balance the short and long term needs of employers and in a prudent way from a Fund perspective. We also need to communicate well with employees and employers to help them take informed decisions.

GMPF has a relatively high funding level and this gives us a solid base on which to build. The Panel and I will strive to continue to take decisions from a long term perspective to help maintain our success.

I thank the Members of the Panel, the Advisors, Investment Managers and GMPF staff for their work over the last 12 months.

Councillor Kieran Quinn

Chair, Pension Fund Management Panel

Highlights of the year

Fund value increased by £1.4 billion to record

£12.6 billion

Investment return for the year of 14.5%

Best performing local authority fund over 25 years

Low pension administration cost at £13.59
per member

Average
employer rates
amongst the
lowest
in the country

High quality service standards for members maintained

Top 20 equity holdings



























£74 million



£72 million













Major holdings

GMPF publishes a list of all its equity and bond holdings each year, following the completion of its external audit. The list can be found on GMPF's website at:

www.gmpf.org.uk/investments/holdings.htm

Management structure

Tameside MBC became GMPF's administering authority in 1987, and established a management structure which is still the backbone of the operation today.

Pension Fund Management Panel

The Management Panel carries out a similar role to the trustees of a pension scheme. They are the key decision makers for:

- Investment management
- Monitoring investment activity and performance
- Overseeing administrative activities
- Guidance to officers in exercising delegated powers

Pension Fund Advisory Panel

The Pension Fund Advisory Panel works closely with the Management Panel, and advises them in all areas. Each local authority is represented on the Advisory Panel, and there are six employee representatives nominated by the North West TUC.

The members of the Panels as at 31 March 2013 are listed on the next page.

Working groups

GMPF also has six working groups which consider particular areas of its activities and make recommendations to the Management Panel. These working groups cover:

- Alternative Investments
- Business Development & Local Investment
- Employer Funding Matters
- Ethics & Audit
- Pensions Administration
- Property

Frequency of meetings

The Panels and working groups typically meet quarterly and GMPF's active investment managers attend all Panel meetings. Both active managers also attend the Ethics and Audit working group annually to report on corporate governance and responsible investment matters.

External advisors

Three external advisors assist the Advisory Panel, in particular regarding investment related issues. A key element is helping them to question the portfolio managers on their activities.

The advisors are:

RS Bowie, Senior Partner, Hymans Robertson,

J Hemingway, Investment Manager

P Moizer, Professor and Dean of Business School, University of Leeds



Statements published on GMPF's website:

Funding Strategy Statement The statement sets out how the Management Panel balances the conflicting aims of affordability, stability and prudence in the funding basis.

Governance Policy and Governance Compliance Statement

GMPF is required to maintain and publish its Governance Policy and Governance Compliance Statement detailing its governance arrangements.

www.gmpf.org.uk These statements are also available in hard copy on request.

Management Panel

Councillor K Quinn - Tameside (Chair)

Councillor B Beeley (Tameside)

Councillor GP Cooney - Tameside

Councillor J Fitzpatrick - Tameside

Councillor J Lane - Tameside

Councillor J Middleton - Tameside

Councillor S Quinn - Tameside

Councillor VP Ricci - Tameside

Councillor M Smith - Tameside (Deputy Chair)

Councillor JC Taylor - Tameside

Councillor D Ward - Tameside

Councillor M Whitley - Tameside

Councillor M Francis - Bolton

Councillor J Grimshaw - Bury

Councillor A Lone - Manchester

Councillor D Houle - Oldham

Councillor CW Lambert - Rochdale

Councillor WB Pennington - Salford

Councillor JN Pantall - Stockport

Councillor A Mitchell - Trafford

Councillor G Bretherton - Wigan

Advisory Panel

Councillor K Quinn - Tameside (Chair)

Councillor M Francis - Bolton

Councillor J Grimshaw - Bury

Councillor A Lone - Manchester

Councillor D Houle - Oldham

Councillor CW Lambert - Rochdale

Councillor WB Pennington - Salford

Councillor JN Pantall - Stockport

Councillor A Mitchell - Trafford

Councillor JB Baldwin - Wigan

GMPF Officers

The Executive Director of Pensions is GMPF's administrator, and acts as the link for members, advisers and investment managers between meetings.

The Chief Executive and Executive Director of Governance provide strategic input into the management of the Fund, and provide legal and secretarial services to the Management and Advisory Panels. The Executive Director of Finance is responsible for the preparation of GMPF's Statement of Accounts.

S Pleasant,

Chief Executive, Tameside MBC

P Morris.

Executive Director of Pensions, Tameside MBC

SJ Stewart.

Solicitor to the Fund, Executive Director of Governance, Tameside MBC

P Williams.

Executive Director of Finance, Tameside MBC

Consulting Actuary

The Fund's Consulting Actuary is Hymans Robertson.



S Taylor, Head of Investments, P Morris and Cllr K Quinn

Employee representatives

D Schofield - GMB

J Thompson - UCATT

M Baines - UNISON

M Rayner - UNISON

F Llewellyn - UNITE

A Mulryan - UNITE



J Davies and I Barnes of UBS with Cllr J Pantall

Investment report

Investment management

Management of GMPF's assets is determined within the context of the Local Government Pension Scheme (Management and Investment of Funds) Regulations 1998 as amended. These require GMPF to have regard to both the diversification and suitability of its investments and to take proper advice in making investment decisions.

During 1994, the Management Panel decided to separate GMPF's assets into two distinct parts - a Main Fund and a Designated Fund - in order to reflect a major difference between most of GMPF's employers and that of a small number of employers in their liability profiles. The Designated Fund is used for employers who have a very high proportion of pensioner liabilities.

At 31 March 2013 the total Fund value was £12,589 million. Of this total, £12,258 million was held in the Main Fund and invested across a broad spread of assets whilst £331 million was held in the Designated Fund and invested almost wholly in UK index-linked and cash.

The portfolios of the Designated Fund are passively managed in-house.

During the course of 2000/01 an extensive review of the external management arrangements of the Main Fund was undertaken. This review culminated in the adoption of a Fund specific benchmark and the appointment of UBS Global Asset Management (UK) and Capital International as active managers and Legal & General Investment Management as passive manager. UBS and Capital manage the securities portfolios investing in equities, fixed interest and index linked on a multi-asset discretionary basis, whilst Legal & General manage a multi-asset indexed securities portfolio.

During the year, the Management Panel reviewed its investment management arrangements and it decided to introduce two new mandates, a global equity mandate and a debt mandate. These changes will be progressed in 2013/14.

In 2009, GMPF published a *Core Belief Statement* on its website at *www.gmpf.org.uk/pdf/core_belief_statement.pdf*. This sets out the key underlying beliefs of the Management Panel in relation to investment issues and GMPF's overall approach to investment matters. These beliefs provide the bedrock rationale underpinning GMPF's investment activity.

The chart on the following page summarises the management arrangements for the Main Fund at the end of the year.

Custody of financial assets and banking

GMPF uses an independent custodian - currently the JP Morgan Chase Bank - to safeguard its financial assets and the rights attaching to those assets. The Custodian is responsible for the safe-keeping of GMPF's financial assets, the settlement of transactions, income collection, overseas tax reclamation and other administrative actions in relation to the investments.

GMPF's banker is Royal Bank of Scotland.

The remaining comments and results in this Investment Report relate solely to the Main Fund.

Investment strategy

In December 2000 the Panel adopted a Fund specific benchmark, which defines the proportion of the Main Fund to be invested in each asset class.

Each year the Management Panel reviews the Main Fund's investment restrictions for the coming year. The 2013 benchmark is summarised in the charts on the following page. A change implemented in 2012 has been to increase the overseas weighting to 60% of the total equity weighting and to rebalance the overseas equity split.

Each of the three managers has been given a specific benchmark reflecting their perceived skills and the relative efficiency of markets. The active managers are given ranges for each asset class allowing them to make tactical asset allocation decisions.

Statements published on GMPF's website:

Core Belief Statement

This sets out the underlying beliefs of the Management Panel in relation to investment issues.

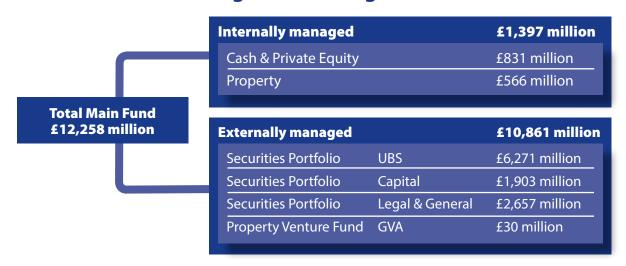
Statement of Investment Principles

GMPF is required to maintain and publish a Statement of Investment Principles detailing its investment arrangements.

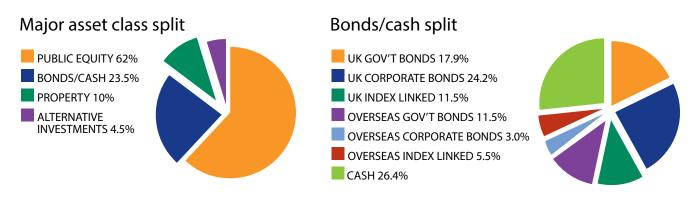
www.gmpf.org.uk

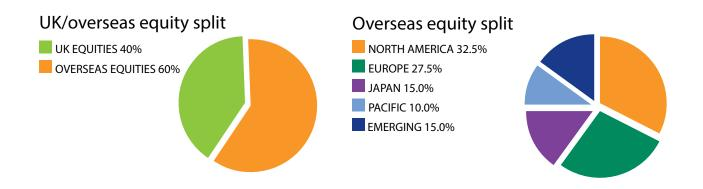
These statements are also available in hard copy on request.

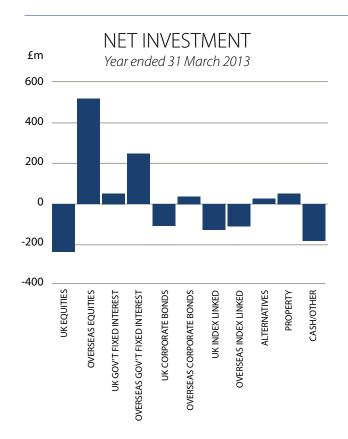
Management arrangements

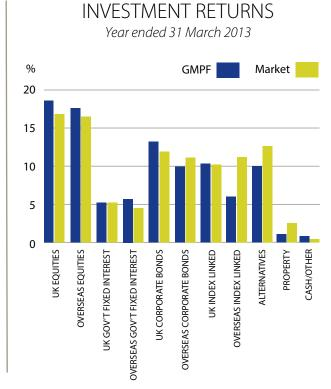


Benchmark asset allocation









GMPF's target allocation to private equity is 4% of Main Fund value, which, at the year end, was implemented by new commitments to specialised funds of £100 million per year. GMPF also has a target allocation to Infrastructure funds of 3% of Main Fund value, which at the year end, was implemented by new commitments to specialised funds averaging £75 million per year. The target allocation to the 'Special Opportunities Portfolio' (SOP) is 5% of Main Fund value. Current realistic benchmark allocations for private equity, infrastructure and SOP are 2.5%, 1% and 1% respectively.

GMPF supports local investment through the Property Venture Fund (target allocation range up to 3% of the Main Fund) and other allocations. Such local investment is restricted to 5% of Main Fund value, with current commitments at 1%.

The graph top left shows the net effect, on an economic exposure basis, of the total investment activity of the Main Fund during the year, based on the Panel's restrictions. As can be seen, during the year there has been a substantial switch out of UK Equities, Cash, UK & Overseas Index Linked, and UK Corporate Bonds with a move into Overseas Equities, and Overseas Fixed Interest.

Performance

The graph top right compares the return achieved by the Main Fund with the market/benchmark index return in each of the main investment categories during the year. The year saw positive returns delivered in all reported asset classes. Equities (both UK and Overseas) achieved the highest returns, with the returns delivered by UK securities (other than Government Bonds) exceeding the returns delivered by Overseas securities.

The Main Fund achieved a return of 14.5% during the year and out-performed the benchmark index in all asset classes other than overseas bonds (corporate and index-linked), property and alternatives.

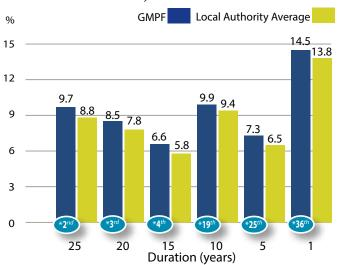
GMPF subscribes to WM's Local Authority Pension Fund Service in order to assess its performance relative to all other funds which operate under the same regulations. The graph top left on the following page looks at the Main Fund's performance as compared to the local authority average over various durations extending over 25 years. Over the long term the Main Fund has outperformed the average local authority by around 0.9% per year and, over periods of 15, 20 and 25 years, has ranked within the top 5% of such funds. Indeed, GMPF is the top performing local authority fund over the 25 year period, ranks second over the 20 year period and is third over 15 years.

Portfolio distribution

The distribution of assets across the main investment categories within the Main Fund changes as a result of the investment strategy followed by the managers and the performance achieved within each investment category. These changes are shown, on an economic exposure basis, in the graph top right on the following page.

PENSION FUND RETURNS

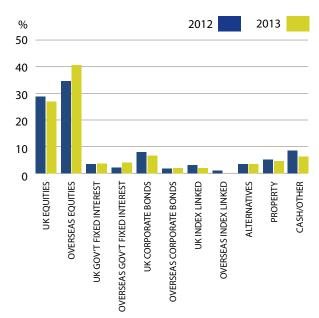
WM Local Authority Survey -Financial years to 31 March 2013



*GMPF's percentile rank within Local Authority funds

PORTFOLIO DISTRIBUTION

Market value at 31 March



Economic background

Much of the market focus over the start of the year was on European politics, rather than the economic data. There was enough positive news in Europe to prevent a market collapse but not enough to convince anyone that the real problems were being addressed.

The Eurozone continued to take centre stage in May with an inconclusive election in Greece resulting in another election being called for mid-June. This uncertainty served only to heighten concerns about the possibility of a Greek exit from the Eurozone and the potential for contagion effects to spread across Europe.

Equity markets staged something of a rally in June, with European markets leading the way higher following a series of European summits. Markets were buoyed by the fact that the summits paved the way for the European Stability Mechanism, Europe's rescue funding programme, to directly recapitalise struggling banks within the region.

During the second quarter of the financial year the Federal Reserve announced that Quantitative Easing (QE) would be 'open-ended', meaning that they would continue to expand their balance sheet for as long as necessary to fix the US economy.

In Europe, the European Central Bank announced the possibility of open-ended purchases of government debt for as long as the market pricing was considered to be inappropriate.

The Bank of Japan expanded its asset purchases programme by JPY 10 trillion to JPY 101 trillion, which put downward pressure on the Yen to help Japanese exporters and keep borrowing costs low.

The political uncertainty continued as 2012 ended with a display of brinkmanship from the US Congress as they put together a last minute deal to avoid the 'fiscal cliff'. Congress finally reached a very unsatisfactory deal on the fiscal cliff before markets re-opened for the new year by extending most of the tax breaks but putting off the difficult spending decisions for a further few months. US data managed to

show some improvement with strong growth, unemployment remaining steady, and house prices reaching their highest levels for over two years.

Within the Eurozone, consumer confidence remained low as unemployment continued to rise.

The Japanese economy entered into its third technical recession in the last four years. However, the landslide election victory of the Liberal Democratic Party in December 2012 gave markets hope that the new government might pursue a more expansionary policy.

China introduced the new leader of the Communist Party of China, Xi JinPing, amid strong economic data, suggesting a 'soft landing' for its economy.


Equities rallied at the start of 2013 despite an increase in political uncertainty.

Politicians in the US failed to agree an alternative to the 'sequester' (a package of automatic federal spending cuts which are expected to dent growth in 2013 and possibly beyond). However, investors focused on the generally supportive macro data, including an ongoing commitment to accommodative monetary policy from the Federal Reserve, resulting in the S&P 500 equity index reaching record highs towards the end of March 2013.

In the Eurozone, Cypriot politicians initially considered a oneoff levy on all depositors as part of the Cypriot bailout, despite the existence of an 'insurance' scheme for depositors. Although a solution to the Cypriot crisis was eventually reached with a levy implemented only on 'uninsured' deposits, the situation was badly mishandled, undermining the integrity of European monetary union as a whole. Repeated manifestations of the sovereign debt crisis left investors feeling jaded.

Governor Kuroda of the Bank of Japan revolutionised Japanese monetary policy by shifting to QE as adopted by the US but at a pace which is more than twice that of the US relative to the size of the economy.

Examples of holdings in our equities portfolio





It was back in 1899 that egg and butter merchant William Morrison opened a market stall in Bradford, and planted the acorn that grew into the 4th largest supermarket chain in the country today. Through its 500 plus UK stores, Morrisons has a strong focus on offering customers exceptional value, through initiatives such as its recent Payday Bonus promotion. Morrisons is proud of what makes them stand out from the crowd, such as in store butchers and fishmongers to prepare fresh food just how customers want it.



Private equity

The year saw private equity continuing to be impacted by ongoing general economic uncertainty, albeit that different regions were impacted to a greater or lesser extent. US Private equity had a strong year, whilst deal activity and fundraising slowed in Europe and buy-outs were the focus of both fundraising and investment activity in Asia. Overall private equity remains poised for a period of strong activity. Valuations improved, to reflect improving trading conditions for portfolio companies and improving quoted market values, and many portfolio companies appear well positioned to take advantage of any sustained improvements in the economy. The history of the private equity industry has shown that experienced managers that invest during recessionary periods have been able to generate aboveaverage returns, as attractively priced opportunities become available

GMPF invests in private companies through pooled vehicles raised by specialised management teams. Five new fund commitments and three additional commitments, together totalling £61 million, were made by GMPF during 2012/13. The portfolio of 86 active funds is diversified by stage of investment (from early stage investments to very large buyout investments) and geographic location across the UK, Europe, the US and Asia.

As at 31 March 2013, the target rate of annual new fund commitments was £100 million, the increase from £80 million being effective from 1 July, 2012. Of the £763 million committed to funds, some £563 million has been drawn down and invested by managers and £529 million has been returned to GMPF as distributions of sales of investments and income. The value of assets currently invested in private equity is £296 million.

During 2011, GMPF undertook a fundamental review of private equity performance measurement in conjunction with its specialist adviser (Capital Dynamics), leading to the adoption of a 'vintage year' approach. The 'since inception' performance remains stable, with an annualised return of 16.8% as at 31 March, 2013. 1980 vintage commitments have returned over 12% per year, whilst 1990 vintage commitments have returned over 25% per year. The performance of funds invested between 2000 and 2008 is over 8% per year.

Infrastructure

The infrastructure programme commenced in 2001. One further new fund commitment of £25 million was made by GMPF during 2012/13 and the portfolio grew to 14 active investments, with two funds having already been fully realised.

The target rate of new fund commitments increased during the year to an average of £75 million per year, effective from 1 July, 2012 and, as the portfolio is immature, it is recognised that the 3% target allocation will take several years to achieve. Of the £182 million committed, some £79 million has been drawndown and invested by managers. In addition, £27 million has been received back through distributions of sales of investments and income.

As at 31 March 2013 the value of assets currently invested in infrastructure is £74 million. Whilst the infrastructure portfolio is immature, the 'since inception' performance is an annualised return of 7.6% per year as at 31 March, 2013.


Special Opportunities Portfolio

GMPF established the 'Special Opportunities Portfolio' (SOP) in 2009/10 in order to broaden the range of assets in which it invests, to improve diversification and assist with stability, and to take advantage of opportunities as they arise or as market conditions allow.

Two new commitments totalling £100 million were made by GMPF in 2012/13, resulting in a portfolio of four investments. Of the £163 million committed to date, some £73 million has been drawn down and invested by managers. In addition, £16 million has been received back through distributions of realisations and income. A number of potential opportunities remain under active consideration.

As at 31 March 2013 the value of the investments within SOP was £63 million. The short lifespan of the portfolio to date does not lend itself to the calculation of meaningful performance numbers, but overall positive returns have been generated since the first investment was made in 2009.

Examples of holdings in our private equity portfolio



U.POL

GMPF, through its investment in Graphite Capital, backed the £130 million buy-out of U-POL in September 2010. U-POL specialises in the manufacture and distribution of automotive refinishing products – everything from cutting compounds to wax polishes and primers to top coats. U-POL operates in 100 countries, largely supplying professional body shops, although the range is also available to the general public through specialist retailers.

U-POL is the market leader in this sector in the UK and has strong, growing positions in the US, China, Russia and other overseas territories.





Property

GMPF's directly-owned property assets are valued annually as at 31st December. Its directly-owned portfolio comprised 58 holdings. These are complemented by a portfolio of 9 specialist indirectly owned investments. The total value of directly-owned and indirectly-owned holdings was in excess of £466 million.

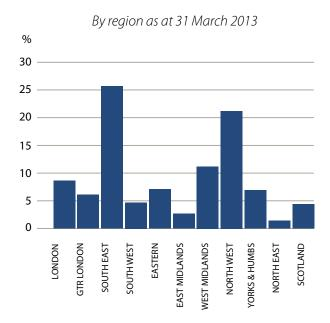
New investments acquired during the financial year were a supermarket in Warrington, let to J. Sainsbury; a supermarket in Gerrards Cross let to Waitrose; and a large industrial unit in Luton let to Westferry Printers Ltd., a subsidiary of Express Newspapers Ltd.. In addition binding agreements were signed for the purchase of two restaurants in Cambridge, let to Ask Restaurants Ltd. trading as Zizzi, and Cau Restaurants Ltd. Properties sold during the financial year were two industrial estates in Wythenshawe, an office building in Staines, and a parade of shops in Swindon.

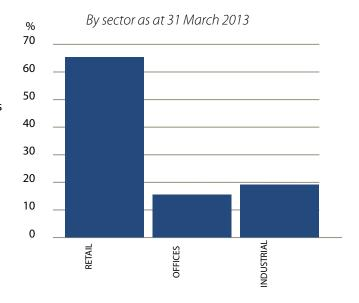
The directly-owned portfolio continues to be strongly-weighted towards the retail sector, with a slight underweighting to the office sector and a broadly neutral weighting in the industrial sector. It is geographically well-diversified and contains standard high street shop units, retail warehouses, supermarkets and shopping centres, mixed-use investments in suburban London, offices, and single and multi-let industrial investments.

The indirect investments are held to give exposure to areas of the commercial property market where lot sizes are too large for the Fund to hold property directly, or where specialist knowledge would be required. Examples are Henderson's Central London Office Funds I and II, Henderson's UK Shopping Centre Fund, The Lendlease Retail Partnership, and Legal and General's Leisure Unit Trust.

Total return for both directly-owned and indirectly-owned investments during 2012 was 0.7% compared with the property sector's median return of 2.7%.

PROPERTY PORTFOLIO DISTRIBUTION





Property Performance for period ending 31 December 2012				
Duration GMPF Average return				
1 year	0.7%	2.7%		
5 years	-0.4%	0.4%		
10 years	5.7%	6.4%		
20 years	8.8%	8.7%		

Property assets are also held in generalist property funds to give additional exposure to property assets. The value of these holdings at 31 March 2013 was £89 million and the performance on the year was 0.1% compared to the pooled fund average return of 0.3%. Performance over 3 years is in line with the market return at 4.7%.





Greater Manchester Property Venture Fund (GMPVF)

GMPVF has an allocation of up to £300 million, and creates property investments by a process of site acquisition, building design, direct property development and property letting/management, in order to generate state of the art office, retail and industrial/workshop accommodation.

Since its establishment in 1990, GMPVF has developed more than 1 million square feet of commercial buildings within the Greater Manchester area.

GMPVF has the twin aims of generating a commercial rate of return and supporting the area. GMPVF also seeks to make an environmental impact through regeneration. To date, all completed developments have generated a profit.

The target area for GMPVF is the North West of England with a particular focus on Greater Manchester. GVA, a firm of property consultants with national coverage, are the manager of GMPVF.

The former Elisabeth House in St. Peters Square, Manchester owned jointly by GMPVF and Argent Estates Limited has been demolished to make way for the development of a major new office building of 270,000 sq feet, to be called Number One St. Peters Square.

The construction contractor is Carillion and work commenced in May 2012 with completion due in mid 2014. Part of the new building was pre let to international accounting firm KPMG and the remainder of the space in the new building is now being actively marketed.

Other prospective developments sites owned by the Fund include:

- The former Royal Mail Sorting Office, Stockport the aim is to develop commercial accommodation;
- An office development in Manchester;
- Old Haymarket, Liverpool;
- A 19 acre site known as Preston East located adjacent to Junction 31A of the M6;
- A site at Calver Park, Warrington.

GMPVF is also progressing a joint venture with Manchester City Council to develop approximately 240 family homes on five sites in Manchester. A Building Contractor has recently been selected, with the intention of applying for planning permission later this year. When the houses are built a proportion of them will be sold and the remainder will be let at market rents.

The manager continues to actively pursue viable opportunities. A current example is GMPF's participation in a consortium bidding to participate in the development of Airport City on land adjacent to Manchester Airport. This site is part of the Enterprise Zone with the aim of developing offices, advanced industrial, hotel and logistics accommodation, over the next 10 -15 years. The outcome of this submission is awaited.

The aim of the next two to three years is to continue to build a broad portfolio of investment opportunities.



GMPF approach to ethical investments and corporate governance

GMPF invests in various company shares and bonds, government bonds, property and cash around the world and has an excellent long-term investment track record. This helps keep our employer contribution rates at the lower end of the range for local authorities and, in turn, enables the authorities to spend more money on front-line services whilst maintaining attractive pensions for staff.

We invest over 60% of GMPF's assets in well diversified portfolios of UK and overseas company shares. Further assets are invested in company bonds. GMPF has holdings in some of the largest companies in the world. You can see a list of GMPF's top twenty holdings on page 7 of this report and a full list of GMPF's holdings can be found on the Investments Homepage of GMPF's website (www.gmpf.org.uk).

We have delegated the investment management of these portfolios of company shares and bonds to a small number of external professional fund management firms. However, we give the investment managers detailed quidelines within which to work.

The cornerstone of our policy on ethical investment is our interpretation of the legal position. In our view, applying ethical, environmental or any other non-commercial policy either to investments generally or to selecting fund managers, would be inconsistent with our legal duties and responsibilities. We also have a statutory responsibility to ensure proper diversification of investments. Thus we have a policy of not interfering in the day-to-day investment decisions of GMPF's investment managers. Moreover, we do not actively invest in or disinvest from companies solely or largely for social, ethical or environmental reasons. This policy is described in Section 8 of GMPF's Statement of Investment Principles (www.gmpf.org.uk).

Although we will listen to special interest groups that oppose some of GMPF's investments, for example in alcohol, gambling or pharmaceuticals, we cannot let this detract from our fiduciary duty.

Considerations such as these have led us to decide not to have or develop a detailed generalised ethical investment policy. We prefer to concentrate on developing a policy that involves using voting and other contacts to positively influence company behaviour. In our view, simply disinvesting from particular companies is a denial of responsibility. As responsible institutional investors we seek to influence companies' governance arrangements, environmental, human rights and other policies by positive use of shareholder power. An example of GMPF following this stance was our concerted involvement in a campaign to secure improvement in News Corporation's

approach to corporate governance arrangements. However, none of this prevents us applying ethical or environmental criteria on a case by case basis if considered relevant and appropriate. For example, for many years we chose not to invest in South Africa. Moreover, the legal status of the Fund is such that all property is held by Tameside MBC and consequently we would not do anything that conflicted with its statutory duties as a Local Authority.

The whole area of voting and exercising influence over the companies one holds shares in is known as 'corporate governance'. GMPF has a well-developed approach to such matters including:

- Issuing voting guidelines to our managers including, among other matters, a UK Environmental Investment Code which, where appropriate, we require the managers to apply in their voting behaviour;
- Having an Ethics and Audit Working Group whose role is to oversee corporate governance and related matters, including monitoring GMPF's external managers' voting behaviour and other relevant activity;
- Subscribing to the research and advisory service of PIRC Ltd who are an important advisor in this field;
- Monitoring developments in corporate governance and the activities of GMPF's managers in this area; and
- GMPF is also a member of the 'Local Authority Pension Fund Forum', which provides a large investor base to influence companies' corporate governance and social responsibility; and the Institutional Investor Group on Climate Change, a forum for pension funds and investment managers. Councillor Kieran Quinn, Chair of GMPF's Management and Advisory Panels was elected Chair of LAPFF in January, 2013.

We have considered the possibility of investing in specialist ethical investments and funds or vehicles but our current view is that evidence on the returns of such funds or vehicles is not as clear as it might first appear. For example, the seemingly competitive returns of ethical funds or vehicles could simply be the result of the well-known 'small companies effect' and not the result of ethical investing at all. The small companies effect arises because small companies can give above average returns at different times within an economic cycle.

Ethical vehicles tend to invest more in small companies rather than large ones, because large companies are more likely to have dealings in areas that ethical vehicles dislike. For this reason and others, including that such investment would tend to run counter to our overall preference for using shareholder influence, GMPF does not invest in such specialist investment vehicles. However, we do review this periodically.

Myners principles

In March 2001, Paul Myners published his Review of Institutional Investment. It was a wide ranging report on how some of the main players - trustees, actuaries, investment consultants and fund managers - carry out their roles. The Government supported the report's conclusions, and in October 2001, it issued a revised set of 10 investment principles.

In December 2004, HM Treasury published a consultation document reviewing progress made with the recommendations in the Myners Report. GMPF officers had participated in the review and GMPF considered the consultation document to be positive in terms of the Local Authority 'model' of appointing lay councillors working with GMPF officers giving expert advice.

The National Association of Pension Funds (NAPF), of which GMPF is a member, was also generally supportive of the review's findings and the revisions proposed to the current principles. NAPF undertook to carry out a further review in 2007 to assess progress.


This NAPF review was published in November 2007 and a number of recommendations were made to update the Principles to ensure the continued spread of best practice.

The Government welcomed the NAPF review, launched a consultation paper in March 2008 and published a response to that consultation in October 2008 setting out a revised set of six investment principles. As required by the Regulations, the publication of CIPFA's Guidance on the Application of the revised Myners Principles in December 2009, prompted GMPF to consider its position in relation to the six revised principles in the context of its Statement of Investment Principles.

This section summarises the current GMPF position on the six revised best practice principles. Further comment is incorporated in the Statement of Investment Principles, the latest version of which was adopted by GMPF on 11 June, 2010.

- 1. Effective decision making: Key strategic investment decisions are taken by the Pension Fund Management Panel, for example asset allocation and investment management arrangements. In taking such decisions, the Panel receives advice from its Actuary, other external Advisors and in house staff. GMPF also incorporates specialist advice where appropriate, for example on private equity and corporate governance issues. Implementation decisions are delegated to the Executive Director of Pensions and external Managers. The training needs of Panel members are periodically considered by the Management Panel and suitable training arrangements are made. GMPF is developing its approach to the CIPFA skills and knowledge framework for members of the Management Panel. The Management Panel members participate in 4 formal training sessions per annum. This is supported by attendance at seminars and conferences and detailed consideration and discussion of specific issues at Working Groups
- 2. Clear objectives: GMPF's investment objective is to help deliver low and stable employer contribution rates. This equates to a long term real rate of return of approximately 3% to 3.5% pa compared to RPI. An asset liability study undertaken during 2000 culminated in the adoption of a Fund specific benchmark, the current version of which is described on page 11. The Management Panel is developing a performance measurement framework to measure the overall performance of its Advisors.
- 3. Risk and Liabilities: The Management Panel has an active risk management programme in place. The overall approach to risk and the key risks and the measures to control them are detailed in GMPF's Statement of Investment Principles and its Funding Strategy Statement. GMPF continues to consider how to further develop its approach to assessing overall risk, mitigating unrewarded risk wherever possible, and identifying any residual risk.

- **4. Performance Assessment:** The Management Panel currently undertakes informal assessment of its own decisions and the advice of the Advisors to, and officers of, GMPF and is developing its approach to formal assessment in these areas. The performance of external Managers is monitored on a quarterly basis (annually for property).
- 5. Responsible Ownership: Each external fund active manager is required to report their policy and activity in this area to GMPF's specialist "Ethics and Audit Working Group" on an annual basis. GMPF is developing its approach to measuring the effectiveness of its strategy. GMPF is a member of the Local Authority Pension Fund Forum (LAPFF) which promotes the investment interests of local authority pension funds and seeks to maximise their influence as shareholders while promoting corporate social responsibility and high standards of corporate governance among the companies in which they invest. Councillor Kieran Quinn, Chair of GMPF's Management and Advisory Panels was elected Chair of LAPFF in January, 2013. GMPF has adopted a Statement of compliance with the Financial Reporting Council's UK Stewardship Code, which replaced the Institutional Shareholders Committee's Code on the Responsibilities of Institutional Investors.
- 6. Transparency and Reporting: GMPF's Statement of Investment Principles, Funding Strategy Statement, Core Belief Statement and Governance Compliance Statement are published on GMPF's website together with a full list of holdings at the year end. The results of monitoring GMPF's investment managers are contained elsewhere in this Annual Report and Accounts which is also published on the website. All four documents are freely available in hardcopy to interested parties and their availability is publicised widely amongst scheme members. GMPF communicates at least annually with all its members. Pensioners are also invited to a biennial Forum.



INDEPENDENT AUDITOR'S REPORT TO THE MEMBERS OF TAMESIDE METROPOLITAN BOROUGH COUNCIL - GREATER MANCHESTER PENSION FUND

Opinion on the pension fund financial statements

We have audited the pension fund financial statements of Greater Manchester Pension Fund for the year ended 31 March 2013 under the Audit Commission Act 1998. The pension fund financial statements comprise the Fund Account, the Net Assets Statement and the related notes. The financial reporting framework that has been applied in their preparation is applicable law and the CIPFA/LASAAC Code of Practice on Local Authority Accounting in the United Kingdom 2012/13.

This report is made solely to the members of Tameside Metropolitan Borough Council in accordance with Part II of the Audit Commission Act 1998 and for no other purpose, as set out in paragraph 48 of the Statement of Responsibilities of Auditors and Audited Bodies published by the Audit Commission in March 2010. To the fullest extent permitted by law, we do not accept or assume responsibility to anyone other than the Authority and the Authority's Members as a body, for our audit work, for this report, or for the opinions we have formed.

Respective responsibilities of the Executive Director of Finance and auditor

As explained more fully in the Statement of the Responsibilities of the Executive Director of Finance, the Executive Director of Finance is responsible for the preparation of the Authority's Statement of Accounts, which includes the pension fund financial statements, in accordance with proper practices as set out in the CIPFA/LASAAC Code of Practice on Local Authority Accounting in the United Kingdom, and for being satisfied that they give a true and fair view. Our responsibility is to audit and express an opinion on the financial statements in accordance with applicable law and International Standards on Auditing (UK and Ireland). Those standards require us to comply with the Auditing Practices Board's Ethical Standards for Auditors.

Scope of the audit of the pension fund financial statements

An audit involves obtaining evidence about the amounts and disclosures in the financial statements sufficient to give reasonable assurance that the financial statements are free from material misstatement, whether caused by fraud or error. This includes an assessment of:

whether the accounting policies are appropriate to the fund's circumstances and have been consistently applied and adequately disclosed; the reasonableness of significant accounting estimates made by the Executive Director of Finance and the overall presentation of the financial statements. In addition, we read all the financial and non-financial information in the explanatory foreword to identify material inconsistencies with the audited financial statements. If we become aware of any apparent material misstatements or inconsistencies we consider the implications for our report.

Opinion on other matters

In our opinion, the information given in the explanatory foreword and the content of the Annual Report for the financial year for which the financial statements are prepared is consistent with the financial statements.

Opinion on the pension fund financial statements

In our opinion the pension fund's financial statements:

- give a true and fair view of the financial transactions of the pension fund during the year ended 31 March 2013 and the amount and disposition of the fund's assets and liabilities as at 31 March 2013; and
- have been properly prepared in accordance with the CIPFA/LASAAC Code of Practice on Local Authority Accounting in the United Kingdom 2012/13.

Mark Heap

Director

for and on behalf of Grant Thornton UK LLP, Appointed Auditor

4 Hardman Square, Spinningfields, Manchester M3 3EB

26 September 2013

Fund account for the year ended

31 March 2012 £000		Note	31 March 2013 £000
	Contributions and benefits		
(111,440)	Contributions from employees	5	(107,089)
(300,484)	Contributions from employers	5	(289,649)
(411,924)			(396,738)
(11,139)	Transfers in (individual)		(10,810)
(423,063)			(407,548)
527,834	Benefits payable	6	497,698
19,233	Payments to and on account of leavers	7	17,409
3,586	Administration expenses (net)	8	3,723
550,653			518,830
127,590	Net withdrawals from dealings with members		111,282
	Returns on investments		
(270,583)	Investment income	9	(269,421)
(928)	Reduction/(increase) in market value of investments	11	(1,301,301)
2,932	Taxation	10	1,943
1,106	(Profit)/loss on foreign currency		6
9,577	Investment management expenses (net)	8	11,178
(257,896)	Net (profit)/loss on investments		(1,557,595)
(130,306)	Net increase in the Fund during the year		(1,446,313)
(11,012,410)	Net assets of the Fund at start of year		(11,142,716)

Net Assets Statement at

31 March 2012 £000		Note	31 March 2013 £000
	l		
2,317,210	UK equities	11	2,621,704
2,441,650	Overseas equities	11	3,241,218
709,673	UK fixed interest corporate bonds	11	678,531
177,664	Overseas fixed interest corporate bonds	11	228,256
143,405	UK fixed interest government bonds	11	164,992
175,861	Overseas fixed interest government bonds	11	435,880
385,801	UK index linked government bonds	11	256,089
104,498	Overseas index linked government bonds	11	350
336,264	Investment property	11	358,877
646	Derivative contracts	11	0
3,458,916	Pooled investment vehicles	11	3,931,131
889,383	Cash and deposits	11	643,529
222,598	Other investment assets	11	84,947
11,363,569	Investment assets		12,645,504
(72)	Derivative contract liabilities	11	0
(235,869)	Other investment liabilities	11	(59,928)
(235,941)	Investment liabilities		(59,928)
31,371	Current assets	11	13,531
(16,283)	Current liabilities	11	(10,078)
15,088	Net current assets		3,453
11,142,716	Net assets of Fund		12,589,029

1. Notes to the Accounts

From 1st April 2010 GMPF was required to prepare its financial statements under International Financial Reporting Standards (IFRS). The financial statements have been prepared in accordance with the Code of Practice on Local Authority Accounting in the United Kingdom 2012/13 based on IFRS, published by the Chartered Institute of Public Finance and Accountancy. This requires that GMPF accounts should be prepared in accordance with International Accounting Standard (IAS) 26, except where interpretations or adaptations to fit the public sector are detailed in the Code. The financial statements summarise the transactions of GMPF and deal with net assets at the disposal of the Management Panel. They do not take account of obligations to pay pensions and benefits which fall due after the end of the GMPF financial year. Under IFRS, GMPF is required to disclose the actuarial present value of promised retirement benefits. This is disclosed as a separate note (Note 25). The full actuarial position of GMPF, which does take account of pension and benefit obligations falling due after the year end, is outlined in the Note 22. These financial statements should be read in conjunction with that information.

2. Accounting Policies

Basis of preparation: The accounts have been prepared on an accruals basis - that is, income and expenditure is recognised as it is earned or incurred. Transfer values are recognised on a received or paid basis. Investment property income is recognised on a due date for payment basis.

Financial assets & liabilities: On initial recognition, GMPF is required to classify financial assets and liabilities into held to maturity investments, available for sale financial assets, held for trading, designated at fair value through the fund account, or loans and receivables. Financial assets may be designated as at fair value through the fund account only if such designation (a) eliminates or significantly reduces a measurement or recognition of inconsistency, or (b) applies to a group of financial assets, financial liabilities or both that GMPF manages and evaluates on a fair value basis, or (c) relates to an instrument that contains an embedded derivative which is not evidently closely related to the host contract.

Additional Voluntary Contributions (AVCs): GMPF provides an AVC scheme for its contributors, the assets of which are invested separately from GMPF. These AVC sums are not included in GMPF's financial statements because GMPF has no involvement in the management of these assets. Members participating in this arrangement each receive an annual statement confirming the amount held in their account and the movements in the year. Further details are provided in Note 24.

Additional Voluntary Contributions Income: Where a member is able and chooses to use their AVC fund to buy scheme benefits, this is treated on a cash basis and is categorised within Transfers In.

Investment Income: Interest and dividends on fixed interest and equity investments and on short-term deposits has been accounted for on an accruals basis.

Accrued Investment Income: Accrued investment income has been categorised within investments in accordance with the Pensions Statement of Recommended Practice (SORP) (Revised May 2007).

Foreign Income: Foreign income is translated into sterling at the rate applicable at the date of conversion. Income due at the year-end is translated at the rate applicable at 31 March 2013.

Foreign Investments: Foreign investments are translated at the exchange rate applicable at 31 March 2013. Any gains or losses arising on translation of investments into sterling are accounted for as a change in market value of investment.

Rental income: Rental income from operating leases on investment properties owned by the fund is recognised on a straight line basis over the term of the lease. Any lease incentives granted are recognised as an integral part of the total rental income, over the term of the lease. Contingent rents are only recognised when contractually due.

Benefits: Benefits includes all benefit claims payable by GMPF during the financial year. **Investment values:** All financial assets are valued at their fair value as at 31 March 2013 determined as follows:

At 31 March 2013	Valuation basis/technique	Main assumptions
Equities and bonds	Pricing from market data providers based on observable price quotations.	Use of pricing source. There are minor variations in the price dependent upon the pricing feed used.
Direct Investment Property	Independent valuations for freehold and leasehold investment properties at fair value; the main investment property portfolio has been valued by Drivers Jonas Deloitte, Chartered Surveyors, as at 31 December 2012 subsequently adjusted for transactions undertaken between 1 January 2013 and 31 March 2013. The Greater Manchester Property Venture Fund portfolio has been valued as at 31 March 2013 by GVA. In both cases valuations have been in accordance with RICS Red Book	Investment properties have been valued on the basis of open market value (the estimated amounts for which a property should exchange between a willing buyer and seller) and market rent (the expected benefits from holding the asset) in accordance with the Royal Institution of Chartered Surveyors' Appraisal and Valuation Manual. The values are estimates and may not reflect the actual values.
Indirect property (Part of Pooled Investment Vehicles)	Independent valuations for freehold and leasehold properties less any debt within the individual property fund plus/minus other net assets.	Freehold and leasehold properties valued on an open market basis. Valuation carried out in accordance with the principles laid down by the Royal Institution of Chartered Surveyors Appraisal and Valuation Manual and independent audit review of the net assets within the individual property fund.
Derivatives	Derivative contracts are valued at fair value. Futures contracts' fair value is determined using exchange prices at the reporting date. The fair value is the unrealised profit or loss at the current bid market quoted price. The amounts included in change in market value are the realised gains and losses on closed futures contracts and the unrealised gains and losses on open futures contracts. The fair value of the forward currency contracts is based on market forward exchange rates at the year end date and determined as the gain or loss that would arise if the outstanding contract was matched at the year end with an equal and opposite contract	
Private equity and infrastructure	Valuation in accordance with International Private Equity and Venture Capital Valuation guidelines or equivalent.	Earnings multiples, public market comparables and estimated future cash flows.

At 31 March 2013	Valuation basis/technique	Main assumptions
Special opportunities portfolio	The funds are valued either in accordance with accounting standards codification 820 or with International Financial Reporting Standards (IFRS). The valuation basis, determined by the relevant Fund Manager, may be any of quoted market prices, broker or dealer quotations, transaction price, third party transaction price, industry multiples and public comparables, transactions in similar instruments, discounted cash flow techniques, third party independent appraisals or pricing models.	In reaching the determination of fair value, the investment managers consider many factors including changes in interest rates and credit spreads, the operating cash flows and financial performance of the investments relative to budgets, trends within sectors and/or regions, underlying business models, expected exit timing and strategy and any specific rights or terms associated with the investment, such as conversion features and liquidation preferences. The preparation of financial statements in conformity with IFRS requires management to make judgments, estimates, and assumptions that affect the application of policies and the reported amounts of assets and liabilities, income and expense. The estimates and assumptions are reviewed on an on-going basis
Cash and other net assets	Value of deposit or value of transaction	Cash and account balances are short- term, highly liquid and subject to minimal changes in value.

Financial instruments at fair value through the fund account: Financial assets and liabilities are stated at fair value as per the Net Assets Statement which is prepared in accordance with the Pensions SORP (Revised May 2007), requiring assets and liabilities to be reported on a fair value basis. Gains and losses on financial instruments that are designated as at fair value through the fund account are recognised in the fund account as they arise. The carrying values are therefore the same as fair values.

Loans & receivables: Non-derivative financial assets which have fixed or determinable payments and are not quoted in an active market are classified as loans and receivables.

Cash and cash equivalents: Cash comprises of cash in hand and demand deposits. Cash equivalents are short term, highly liquid investments that are readily convertible to known amounts of cash and that are subject to minimal risk of changes in values.

Acquisition costs of investments: Acquisition costs of investments are included in the purchase price.

Investment Management Expenses: Investment management expenses are shown within the fund account on page 25. These costs are met from within the employer contribution rate. Certain of GMPF's external securities managers have contracts which include performance fees in addition to the annual management fees. The performance fees are based upon one off, non-rolling, 3-yearly calculations. It is GMPF policy to accrue, on a prudent basis, for any performance fees which are considered to be potentially payable.

Net (Profit)/Loss on Foreign Currency: Net (profit)/loss on foreign currency comprises the change in value of short-term deposits due to exchange rate movements during the year

Actuarial present value of promised retirement benefits: The actuarial present value of promised retirement benefits is assessed on an annual basis by the Actuary in accordance with the requirements of IAS19 and relevant actuarial standards. As permitted under IAS26, GMPF has opted to disclose the actuarial present value of promised retirement benefits by way of a note to the net asset statement (see note 25).

Derivatives: GMPF uses derivative financial instruments to manage its exposure to specific risks arising from its investment activities. GMPF does not hold derivatives for speculative purposes. Derivative contract assets are fair valued at bid prices and liabilities are fair valued at offer prices. Changes in fair value of derivative contracts are included in change in fair value. Future contracts are exchange traded and fair value is determined using exchange prices at their reporting date. Amounts due or owed to the broker are amounts outstanding in respect of initial margin and variation margin. Forward foreign exchange contracts, are over the counter contracts and are valued by determining the gain or loss that arise from closing out the contract at the reporting date, by entering into an equal and opposite contract at that date.

Transfers: Transfer values represent amounts received and paid during the period for individual members who have either joined or left GMPF during the financial year and are calculated in accordance with Local Governance Pension Scheme Regulations. Individual transfers in/out are accounted for when received/paid, which is normally when the member liability is accepted or discharged. This reflects when liabilities are transferred and received. Transfers in from members wishing to use the proceeds of their additional voluntary contributions to purchase scheme benefits are accounted for on a receipts basis and are included in transfers in. Bulk (group) transfers are accounted for in accordance with the terms of the transfer agreement.

Taxation: GMPF is a registered public service scheme under section 1(1) of Schedule 36 of the Finance Act 2004 and as such is exempt from UK income tax on interest received and from capital gains tax on the proceeds of investments sold. Income from overseas investments suffers withholding tax in the country of origin, unless exemption is permitted. Irrecoverable tax is accounted for as a fund expense as it arises.

Administration expenses: Administrative expenses are accounted for on an accruals basis. The costs of administration are met by employers through their employer contribution rate. All staff costs of the administering authority's pensions service are charged direct to GMPF.

2a. Critical judgements in applying accounting policies

In applying the policies, GMPF has had to make certain judgements about complex transactions, or those involving uncertainty. Those with most significant effect are:

- GMPF will continue in operational existence for the foreseeable future as a going concern;
- No investments are impaired (further detail on the investment strategy and approach to managing risk can be found in Note 4).

Any judgements made in relation to specific assets and liabilities, in addition to information stated in the relevant notes, can also be found in Note 2: Accounting Policies.

Compliance with IFRS requires the assumptions and uncertainties contained within figures in the accounts and the use of estimates to be explained. GMPF accounts contain estimated figures, taking into account historical experience, current trends and other relevant factors, as detailed below:

Unquoted private equity investments

It is important to recognise the highly subjective nature of determining the fair value of private equity investments. They are inherently based on forward-looking estimates and judgements involving many factors. Unquoted private equities are valued by the investment managers using guidelines set out by the British Venture Capital Association. The value of unquoted private equities, infrastructure and special opportunities held via investment in specialist pooled investment vehicles at 31 March 2013 was £433,729,000 (£373,871,000 at 31 March 2012).

Pension Fund Liability

The pension fund liability on an actuarial basis is calculated every three years by an appointed actuary. For the purpose of reporting the actuarial present value of promised retirement benefits, this liability value is updated annually in intervening years by the Actuary. The methodology used is in line with accepted guidelines and in accordance with IAS 19. Assumptions underpinning the valuations are agreed with the Actuary and are summarised in Note 25. This estimate is subject to significant variances based on change to the underlying assumptions.

3. Classification of Financial Instruments

Accounting policies describe how different asset classes of financial instruments are measured and how income and expenses, including fair value gains and losses, are recognised. The following table analyses the carrying amounts of financial assets and liabilities by category and net assets statement heading. No financial assets were reclassified during the accounting period.

	£000	feceivables £000	£000
Financial assets:			
Equities	5,862,922	0	0
Fixed interest	1,507,659	0	0
Index linked	256,439	0	0
Derivatives	0	0	0
Pooled investment vehicles	3,931,131	0	0
Cash	0	643,529	0
Other investment assets	84,947	0	0
Current assets	0	13,531	0
	11,643,098	657,060	0
Financial liabilities:			
Derivatives	0	0	0
Other investment liabilities	(59,928)	0	0
Current liabilities	0	0	(10,078)
	(59,928)	0	10,078
Total	11,583,170	657,060	(10,078)
		At 31 March 2012	
	Designated as fair value	Loans and	Financial liabilities at
	Designated as fair value through profit and loss £000	Loans and receivables £000	Financial liabilities at amortised cost £000
Financial assets:	through profit and loss	receivables	amortised cost
Financial assets: Equities	through profit and loss £000	receivables	amortised cost
Financial assets: Equities Fixed interest	through profit and loss £000 4,758,860	receivables £000	amortised cost £000
Equities	through profit and loss £000	receivables £000	amortised cost £000
Equities Fixed interest	through profit and loss £000 4,758,860 1,206,603	receivables £000 0	amortised cost £000 0 0
Equities Fixed interest Index linked	through profit and loss £000 4,758,860 1,206,603 490,299	receivables £000 0 0	amortised cost £000 0 0
Equities Fixed interest Index linked Derivatives	through profit and loss £000 4,758,860 1,206,603 490,299 646	receivables £000 0 0 0	### amortised cost ### ### ### ### ### ### ### ### ### #
Equities Fixed interest Index linked Derivatives Pooled investment vehicles	4,758,860 1,206,603 490,299 646 3,458,916	receivables £000 0 0 0 0	### amortised cost ### ### ### ### ### ### ### ### ### #
Equities Fixed interest Index linked Derivatives Pooled investment vehicles Cash	4,758,860 1,206,603 490,299 646 3,458,916 0	0 0 0 0 0 0 0 889,383	### amortised cost ### ### ### ### ### ### ### ### ### #
Equities Fixed interest Index linked Derivatives Pooled investment vehicles Cash Other investment assets	through profit and loss £000 4,758,860 1,206,603 490,299 646 3,458,916 0 222,598	receivables £000 0 0 0 0 0 0 889,383 0	amortised cost £000 0 0 0 0 0 0 0 0 0
Equities Fixed interest Index linked Derivatives Pooled investment vehicles Cash Other investment assets	through profit and loss £000 4,758,860 1,206,603 490,299 646 3,458,916 0 222,598	receivables £000 0 0 0 0 0 889,383 0 31,371	### amortised cost ### ### ### ### ### ### ### ### ### #
Equities Fixed interest Index linked Derivatives Pooled investment vehicles Cash Other investment assets Current assets	through profit and loss £000 4,758,860 1,206,603 490,299 646 3,458,916 0 222,598	receivables £000 0 0 0 0 0 889,383 0 31,371	### amortised cost ### ### ### ### ### ### ### ### ### #
Equities Fixed interest Index linked Derivatives Pooled investment vehicles Cash Other investment assets Current assets Financial liabilities:	through profit and loss £000 4,758,860 1,206,603 490,299 646 3,458,916 0 222,598 0 10,137,922	receivables £000 0 0 0 0 889,383 0 31,371 920,754	### Amortised cost ### ### ### ### ### ### ### ### ### #
Equities Fixed interest Index linked Derivatives Pooled investment vehicles Cash Other investment assets Current assets Financial liabilities: Derivatives	through profit and loss £000 4,758,860 1,206,603 490,299 646 3,458,916 0 222,598 0 10,137,922	receivables £000 0 0 0 0 0 889,383 0 31,371 920,754	amortised cost £000 0 0 0 0 0 0 0 0 0 0 0 0 0
Equities Fixed interest Index linked Derivatives Pooled investment vehicles Cash Other investment assets Current assets Financial liabilities: Derivatives Other investment liabilities	through profit and loss £000 4,758,860 1,206,603 490,299 646 3,458,916 0 222,598 0 10,137,922 (72) (235,869)	0 0 0 0 0 0 0 889,383 0 31,371 920,754	### Amortised cost ### ### ### ### ### ### ### #

Designated as fair value through profit and loss

At 31 March 2013

Loans and receivables

Financial liabilities at amortised cost

Net Gains and Losses on Financial Instruments

31 March 2012 £000		31 March 2013 £000
	Financial assets:	
5,000	Fair value through fund account	1,325,000
0	Loans and receivables	0
0	Financial liabilities measured at amortised cost	0
	Financial liabilities:	
0	Fair value through profit and loss	0
0	Loans and receivables	0
0	Financial liabilities measured at amortised cost	0
5,000	Total	1,325,000

3a. Valuation of Financial Instruments carried at Fair Value

The table below provides an analysis of the financial assets and liabilities of GMPF that are carried at fair value in the GMPF net asset statement grouped into levels 1 to 3 based on the degree to which fair value is observable. Further details of the values shown can be found in note 11.

	At 31 March 2013				
	Level 1 £000	Level 2 £000	Level 3 £000	Total £000	
Financial assets:					
Equities	5,862,922	0	0	5,862,922	
Fixed interest	0	1,507,659	0	1,507,659	
Index linked	0	256,439	0	256,439	
Derivatives	0	0	0	0	
Pooled investment vehicles	0	3,260,093	671,038	3,931,131	
Financial liabilities:					
Derivatives	0	0	0	0	

	At 31 March 2012				
	Level 1 Level 2 Level 3 Total £000 £000 £000				
Financial assets:					
Equities	4,758,860	0	0	4,758,860	
Fixed interest	0	1,206,603	0	1,206,603	
Index linked	0	490,299	0	490,299	
Derivatives	0	646	0	646	
Pooled investment vehicles	0	3,085,045	373,871	3,458,916	
Financial liabilities:					
Derivatives	0	(72)	0	(72)	

The valuation of financial instruments has been classified into three levels according to the quality and reliability of information used to determine the fair values.

Level 1: Inputs to Level 1 are quoted prices on the asset being valued in an active market where there is sufficient transaction activity to allow pricing information to be provided on an ongoing basis. Financial instruments classified as Level 1 predominantly comprise actively traded shares.

Level 2: Level 2 prices are those other than Level 1 that are observable eg composite prices for fixed income instruments and fund net asset value prices. This is considered to be the most common level for all asset classes other than equities.

Level 3: Level 3 prices are those where at least one input, which could have a significant effect on the instrument's valuation, is not based on observable market data. Such instruments would include the GMPF private equity and infrastructure investments which are valued using various valuation techniques that require significant management judgement in determining appropriate assumptions, including earnings multiples, public market comparables and estimated future cash flows.

The valuation techniques used by GMPF are detailed in Note 2.

A reconciliation of fair value measurements in Level 3 is set out below.

31 March 2012 £000		31 March 2013 £000
318,876	Opening balance	373,871
86,756	Acquisitions	77,467
(42,441)	Disposal proceeds	(51,559)
0	Transfer into level 3	232,697
	Total gains/(losses) included in the fund account:	
6,355	- on assets sold	8,090
4,325	- on assets held at year end	30,472
373,871	Closing balance	671,038

GMPF has cash, other investment assets and liabilities which will mature in the next 12 months. No valuation technique is required in relation to these investments and therefore assignment to a level is not applicable

4. Financial risk management

The nature of GMPF's activities exposes it to a variety of financial risks:

- Market risk the possibility that financial loss might arise for GMPF as a result of changes in such measures as interest rates and stock market movements;
- Credit risk the possibility that other parties might fail to pay amounts due to GMPF; and
- Liquidity risk the possibility that GMPF might not have the funds available to meet its commitment to make pension payments.

GMPF has an active risk management programme in place and the measures which it uses to control key risks are set out in its Funding Strategy Statement.

The Funding Strategy Statement is prepared in collaboration with GMPF's Actuary, Hymans Robertson LLP, and after consultation with GMPF's employers and investment advisors.

The Funding Strategy Statement is reviewed in detail at least every three years in line with triennial valuations being carried out, with the next full review due to be completed by 31 March 2014.

GMPF's approach to risk measurement and its management is set out in its Statement of Investment Principles (SIP). The Management Panel recognises that risk is inherent in any investment activity. The overall approach is to reduce risk to a minimum where it is possible to do so without compromising returns (e.g. in operational matters), and to limit risk to prudently acceptable levels otherwise (e.g. in investment matters).

The means by which GMPF minimises operational risk and constrains investment risk is set out in further detail in its SIP - See Note 21.

Some risks lend themselves to being measured (eg using such concepts as 'Active Risk' and such techniques as 'Asset Liability Modelling') and where this is the case, GMPF employs the relevant approach to measurement. GMPF reviews new approaches to measurement as these continue to be developed.

GMPF's exposures to risks and its objectives, policies and processes for managing and measuring the risks has not changed throughout the course of the year.

Market risk

Market risk is the risk of loss from fluctuations in equity prices, interest and foreign exchange rates and credit spreads. GMPF is exposed to market risk from its investment activities, particularly through its equity holdings. The level of risk exposure depends on market conditions, expectations of future price and yield movements and the asset mix.

Price risk

Price risk represents the risk that the value of a financial instrument will fluctuate as a result of changes in market prices (other than those arising from interest rate risk or foreign exchange risk) whether those changes are caused by factors specific to the individual instrument or its issuer or factors affecting all such instruments in the market.

GMPF is exposed to equity and derivative price risk. This arises from investments held by GMPF for which the future price is uncertain. All securities investments present a risk of loss of capital. The maximum risk resulting from financial instruments is determined by the fair value of the financial instruments.

GMPF seeks to limit its exposure to price movements by diversifying its portfolio as explained within its SIP and by restricting the freedom of its Fund Managers to deviate from benchmark allocations.

Estimates of potential market price movements, based on an analysis of historical volatility of asset class returns, conducted by The WM Company are set out in the table below.

Asset type

Potential market movements (+/-)

	31 March 2012	31 March 2013
UK equities	17.00%	14.50%
Overseas equities	15.00%	12.80%
Government bonds	6.00%	5.20%
Corporate bonds	5.70%	5.30%
Index linked government bonds	5.90%	7.30%
Investment property	7.40%	1.50%
Alternatives	6.70%	4.20%

The potential price movements disclosed above are broadly consistent with a one standard deviation movement in the change in value of the assets over the last three years. This analysis assumes that all other variables, in particular foreign currency exchange rates and interest rates, remain the same.

Had the market price of GMPF's investments increased/decreased in line with the data within the table above, the change in the market value of the net assets available to pay benefits would have been as shown in the tables below.

Asset type	31 March 2013	% change	Value on increase	Value on decrease
	£000		£000	£000
UK equities	3,308,147	14.50%	3,787,828	2,828,466
Overseas equities	4,972,497	12.80%	5,608,976	4,336,017
Government bonds	939,472	5.20%	988,325	890,620
Corporate bonds	1,052,731	5.30%	1,108,525	996,936
Index linked	450,643	7.30%	483,540	417,746
Alternatives	433,729	4.20%	451,946	415,513
Investment property (including indirect property)	597,804	1.50%	606,771	588,837
Derivatives	0	0.00%	0	0
Cash and deposits	744,992	0.00%	744,992	744,992
Other investment assets	24,678	0.00%	24,678	24,678
Investment assets	12,524,693		13,805,581	11,243,805

Asset type	31 March 2012	% change	Value on increase	Value on decrease
	£000		£000	£000
UK equities	3,119,582	17.00%	3,649,911	2,589,253
Overseas equities	3,740,870	15.00%	4,302,001	3,179,740
Government bonds	607,378	6.00%	643,821	570,935
Corporate bonds	1,037,265	5.70%	1,096,389	978,141
Index linked	650,006	5.90%	688,356	611,655
Alternatives	373,870	6.70%	398,919	348,821
Investment property (including indirect property)	568,961	7.40%	611,064	526,858
Derivatives	646	0.00%	646	646
Cash and deposits	1,042,393	0.00%	1,042,393	1,042,393
Other investment assets	222,598	0.00%	222,598	222,598
Investment assets	11,363,569		12,656,098	10,071,040

It is important to note that the contemporaneous occurrence of the package of one standard deviation events illustrated above would represent a far more extreme outcome than the occurrence of any single one standard deviation event. Diversification is designed and implemented precisely to avoid such an extreme occurrence.

The impact of a movement in asset market values of the size estimated above would be to increase or decrease the value of GMPF by approximately £1.3 billion as at 31 March 2013 and £1.3 billion as at 31 March 2012.

Interest rate risk

GMPF invests in financial assets for the primary purpose of obtaining a return on investments. These investments are subject to interest rate risks which represent the risk that the fair value or future cash flows of a financial instrument will fluctuate because of changes in market interest rates.

GMPF's direct exposure to interest rate movements as at 31 March 2013 and 31 March 2012 is set out below. These disclosures present interest rate risk based on the underlying financial asset at fair value.

Asset type		31 March 2012 £000	31 March 2013 £000
Cash and deposits		889,383	643,529
Fixed Interest Securities		1,206,603	1,507,659
Index Linked Securities		490,299	256,439
Managed funds	- overseas bonds	12,909	14,856
Insurance policies	- UK fixed interest	229,024	273,099
	- UK index linked securities	159,707	194,204
	- UK corporate bonds	137,019	131,088
	- UK cash instruments	153,010	163,624
	- overseas fixed interest	59,088	65,500
		3,337,042	3,249,998

GMPF recognises that interest rates can vary and can affect both income to the fund and the value of the net assets available to pay benefits.

The analysis below assumes that all other variables, in particular exchange rates, remain constant, and shows the effect in the year on the net assets available to pay benefits of a +/-1% point change in interest rates.

Asset type		31 March 2013	Change in year in the net assets available to pay benefits	
		£000	1% point -1% poin £000 £000	
Cash and deposits		643,529	6,435	(6,435)
Fixed interest securities		1,507,659	15,077	(15,077)
Index linked securities		256,439	2,564	(2,564)
Managed funds	- overseas bonds	14,856	149	(149)
Insurance policies	- UK fixed interest	273,099	2,731	(2,731)
	- UK index linked securities	194,204	1,942	(1,942)
	- UK corporate bonds	131,088	1,311	(1,311)
	- UK cash instruments	163,624	1,636	(1,636)
	- overseas fixed interest	65,500	655	(655)
Total change in assets available		3,249,998	32,500	(32,500)

Asset type		31 March 2012	Change in year in the net assets available to pay benefits	
		£000	1% point £000	-1% point £000
Cash and deposits		889,383	8,894	(8,894)
Fixed interest securities		1,206,603	12,066	(12,066)
Index iinked securities		490,299	4,903	(4,903)
Managed funds	- overseas bonds	12,909	129	(129)
Insurance policies	- UK fixed interest	229,024	2,290	(2,290)
	- UK index linked securities	159,707	1,597	(1,597)
	- UK corporate bonds	137,019	1,370	(1,370)
	- UK cash instruments	153,010	1,530	(1,530)
	- overseas fixed interest	59,088	591	(591)
Total change in assets available		3,337,042	33,370	(33,370)

In respect of non-cash assets, the amounts reported above represent a minimum view of the impact of a 1% point variation in interest rates. The price impact on bonds with greater than one year to maturity, of a 1% point variation in interest rate, is very materially higher than 1% of fair value.

The impact of a movement in interest rates of the size estimated above would be to increase or decrease the value of GMPF by approximately £31.9 million as at 31 March 2013 and £33.4 million as at 31 March 2012.

Currency risk

Currency risk represents the risk that the fair value of future cash flows of a financial instrument will fluctuate because of changes in foreign exchange rates. GMPF has substantial overseas investments which are denominated in foreign currencies and thus has exposure to gains and losses arising from movements in exchange rates.

GMPF had no Forward Currency contracts at 31 March 2013 but did have a number extant at 31 March 2012 (see analysis in Note 11) which sought to hedge some exposures to foreign currency back to Sterling.

The following table summarises GMPF's currency exposure as at 31 March 2013 and 31 March 2012.

Currency exposure – asset typ	2012 £0	2013 £0	
Equities	overseas quoted	2,441,650	3,241,218
Fixed interest	overseas public sector quoted	175,861	435,880
	overseas corporate quoted	177,664	228,256
Index linked	overseas public sector quoted	104,498	350
Managed funds	overseas quoted equity	391,287	587,807
	overseas bonds	12,909	14,856
	overseas private equity & infrastructure	233,607	266,725
	overseas special opportunities portfolio	7,989	18,267
Unit trusts	overseas private equity	2,044	1,761
Insurance policies	overseas quoted equity	907,933	1,143,472
	overseas fixed interest	59,088	65,500
Cash	foreign currency	40,479	32,791
Gross exposure		4,555,009	6,036,883
Foreign currency contracts (net)		(23,202)	0
Net exposure	4,531,807	6,036,883	

An estimate of the likely volatility associated with currency movements, based upon an analysis of historical data over the last three years conducted by The WM Company, is given in the table below:

Currency exposure – asset type		Asset value as at 31 March 2013	% change	Value on increase	Value on decrease
		£000		£000	£000
Equities	overseas quoted	3,241,218	8.04%	3,501,812	2,980,624
Fixed interest	overseas public sector quoted	435,880	5.80%	461,161	410,599
	overseas corporate quoted	228,256	5.80%	241,495	215,017
Index linked	overseas public sector quoted	350	8.70%	381	320
Managed funds	overseas quoted equity	587,807	6.40%	625,427	550,187
	overseas bonds	14,856	6.40%	15,807	13,905
	overseas private equity & infrastructure	266,725	8.15%	288,463	244,987
	overseas special opportunities portfolio	18,267	8.70%	19,856	16,678
Unit trusts	overseas private equity	1,761	8.70%	1,914	1,607
Insurance policies	overseas quoted equity	1,143,472	8.21%	1,237,351	1,049,593
	overseas fixed interest	65,500	5.80%	69,299	61,701
Cash	foreign currency	32,791	8.42%	35,552	30,030
		6,036,883		6,498,518	5,575,248
Foreign currency contracts		0		0	0
Total overseas assets		6,036,883		6,498,518	5,575,248

Currency exposure – asset type		Asset value as at 31 March 2012	% change	Value on increase	Value on decrease
		£000		£000	£000
Equities	overseas quoted	2,441,650	9.10%	2,663,840	2,219,460
Fixed interest	overseas public sector quoted	175,861	8.20%	190,282	161,440
	overseas corporate quoted	177,664	6.00%	188,324	167,004
Index linked	overseas public sector quoted	104,498	9.80%	114,739	94,257
Managed funds	overseas quoted equity	391,287	7.90%	422,199	360,375
	overseas bonds	12,909	7.90%	13,929	11,889
	overseas private equity & infrastructure	233,607	8.90%	254,398	212,816
	overseas special opportunities portfolio	7,989	9.80%	8,772	7,206
Unit trusts	overseas private equity	2,044	9.80%	2,244	1,844
Insurance policies	overseas quoted equity	907,933	9.40%	993,279	822,587
	overseas fixed interest	59,088	7.10%	63,283	54,893
Cash	foreign currency	40,479	9.90%	44,486	36,472
		4,555,009		4,959,775	4,150,243
Foreign currency contracts (net)		(23,202)	8.40%	(25,151)	(21,253)
Total overseas as	ssets	4,531,807		4,934,624	4,128,990

The potential currency movements disclosed above are broadly consistent with a one standard deviation movement in the change in value of the currencies against Sterling over the last three years. This analysis assumes that all other variables, in particular interest rates, remain constant.

The impact of a movement in the value of foreign currencies against Sterling of the size estimated above would be to increase or decrease the value of GMPF by approximately £462 million as at 31 March 2013 and £403 million as at 31 March 2012.

Credit risk

Credit risk represents the risk that the counterparty to a transaction or a financial instrument will fail to discharge an obligation and cause GMPF to incur a financial loss. The market values of investments generally reflect an assessment of credit in their pricing and consequently the risk of loss is implicitly provided for in the carrying value of GMPF's financial assets and liabilities.

In essence, GMPF's entire investment portfolio is exposed to some form of credit risk. However, the selection of high quality counterparties, brokers and financial institutions minimises the credit risk that may occur through the failure to settle a transaction in a timely manner.

Contractual credit risk is represented by the net payment or receipt that remains outstanding, and the cost of replacing the derivative positions in the event of counterparty default. The residual risk is minimal due to the various insurance policies held by the exchanges to cover defaulting counterparties.

Deposits are not made with banks and financial institutions unless they are rated independently and meet Tameside MBC's (TMBC), as administering authorities, credit criteria. TMBC has also set limits as to the maximum percentage of the deposits placed with any one class of financial institution. In addition, TMBC invests an agreed percentage of its funds in the money markets to provide diversification. Money market funds chosen all had a "AAA" rating from a leading ratings agency.

TMBC believes it has managed its exposure to credit risk, and has had no experience of default or uncollectable deposits. GMPF's cash holding under its Treasury Management arrangements at 31 March 2013 was £611,666,000 (31 March 2012 £849,650,000). This was held with the following institutions.

SUMMARY	RATING	BALANCE at 31 March 2012 £000	BALANCE at 31 March 2013 £000
Money market Funds			
Invesco	AAA	31,500	0
Blackrock	AAA	50,000	50,000
Fidelity	AAA	50,000	0
Insight	AAA	50,000	50,000
J P Morgan	AAA	50,000	0
RBS	AAA	50,000	0
SSGA	AAA	50,000	50,000
Goldmans	AAA	50,000	20,050
IGNIS	AAA	50,000	50,000
D B Advisors	AAA	50,000	0
Prime Rate	AAA	50,000	50,000
HSBC	AAA	50,000	0
Scottish Widows	AAA	50,000	0
Legal & General	AAA	0	50,000
Banks			
HSBC	AA	25,000	25,000
Santander	Α	50,000	0
RBS	Α	51,100	54,616
Bank of Scotland	Α	0	50,000
Local authorities & public bodies			
Tyne & Wear Pension Fund	N/A	10,000	0
Salford	N/A	5,900	15,900
Peterborough	N/A	2,000	0
Northumberland	N/A	25,000	0
Mid Suffolk	N/A	5,000	0
King's Lynn	N/A	1,500	0
Highland	N/A	1,800	0
Greater London	N/A	25,000	0
Glasgow	N/A	15,850	0
Lancashire	N/A	0	25,000
North Lanark	N/A	0	13,000
Falkirk Council	N/A	0	5,000
Aylesbury Vale CC	N/A	0	5,000
North Ayreshire	N/A	0	5,000
Blackpool Council	N/A	0	10,000
Falkirk Council	N/A	0	5,000
Gosport Council	N/A	0	5,000

London Borough of Haringey	N/A	0	10,000
Leeds City Council	N/A	0	18,000
Wakefield	N/A	0	5,000
PCC For West Yorkshire	N/A	0	10,100
Rochdale	N/A	0	10,000
Southampton	N/A	0	5,000
Southampton	N/A	0	5,000
Mid Suffolk DC	N/A	0	5,000
South Ayreshire	N/A	0	5,000
		849,650	611,666

Liquidity risk

Liquidity risk represents the risk that GMPF will not be able to meet its financial obligations as they fall due. TMBC therefore take steps to ensure that GMPF has adequate cash resources to meet its commitments. This will particularly be the case for cash from the liability matching mandates from the main investment strategy to meet the pensioner payroll cost; and also cash to meet investment commitments.

GMPF has guidelines in place with TMBC who provide its cash management service. An important element of these guidelines is to ensure sufficient cash is available to meet GMPF's requirements, in addition, significant sums are held in money market funds and accounts that provide instant access.

GMPF had in excess of £611 million cash balances at 31 March 2013. The estimated net cash flow after taking into account investment returns will remain positive over the next 3 years. There is, therefore, no significant risk that it will be unable to meet its current commitments.

All financial liabilities at 31 March 2013 are due within one year.

Management prepares periodic cash flow forecasts to understand and manage the timing of GMPFs cash flows. The appropriate strategic level of cash balances to be held is a central consideration when preparing GMPF's annual investment strategy.

The effects of reductions in public expenditure are expected to result in a significant maturing of GMPF's liabilities, with fewer employee members and more pensioner and deferred members. However, when income from investments is taken into account, GMPF is expected to continue to be cash flow positive for the foreseeable future and it will not be a forced seller of investments to meet its pension obligations.

5. Contributions

By Category:

31 March 2012	
£000	
(300,484)	Employers
(111,440)	Members
(, , ,	
(411,924)	

31 March 2013 £000
(289,649)
(107,089)
(396,738)

By Employer Type:

31 March 2012 £000		31 March 2013 £000
(342,153)	Part 1 Schedule 2 Scheme Employer	(325,844)
(4,387)	Part 2 Schedule 2 Scheduled Body	(4,947)
(55,804)	Community Admission Body	(56,271)
(9,580)	Transferee Admission Body	(9,676)
(411,924)		(396,738)

Scheme employers can be split into those listed in Part 1 of Schedule 2 (such as local authorities) which participate automatically, and those listed in Part 2 (such as town councils) which can only participate if they choose to do so by designating employees or groups of employees as eligible. Part 2 employers are called designating bodies. Community admission bodies provide a public service in the United Kingdom otherwise than for the purposes of gain and have sufficient links with a Scheme employer. Transferee admission bodies are commercial organisations carrying out work for local authorities under a best value or other arrangement. A further analysis by employer is contained in Note 20 of these Statements.

At the 2010 Actuarial Valuation, GMPF was assessed as 96.4% funded. Contribution increases are phased over the 3 year period ending 31 March 2014. The phasing results in minimal deficit contributions in aggregate, albeit some employers will make contributions in excess of their future service rate.

The contribution rates specified in the Actuarial Valuation are minimum contribution rates. Some employers have and may make voluntary payments in excess of these minimum rates. In addition, a small number of employers are required to make explicit deficit payments – details of these can be found in the 2010 Actuarial Valuation report located at **www.qmpf.org.uk**.

6. Benefits Payable

By Category:

31 March 2012 £000		31 March 2013 £000
374,141	Pensions	405,610
142,332	Commutation & lump sum retirement benefits	81,755
11,361	Lump sum death benefits	10,333
527,834		497,698

By Employer Type:

31 March 2012 £000		31 March 2013 £000
433,550	Part 1 Schedule 2 Scheme Employer	401,945
15,902	Part 2 Schedule 2 Scheduled Body	15,671
71,573	Community Admission Bodies	73,441
6,809	Transferee Admission Bodies	6,641
527,834		497,698

Scheme employers can be split into those listed in Part 1 of Schedule 2 (such as local authorities) which participate automatically, and those listed in Part 2 (such as town councils) which can only participate if they choose to do so by designating employees or groups of employees as eligible. Part 2 employers are called designating bodies. Community admission bodies provide a public service in the United Kingdom otherwise than for the purposes of gain and have sufficient links with a Scheme employer. Transferee admission bodies are commercial organisations carrying out work for local authorities under a best value or other arrangement. A further analysis by employer is contained in Note 20 of these Statements.

7. Payments to and on account of leavers

31 March 2012 £000		31 March 2013 £000
0	Group transfers to other schemes	0
19,205	Individual transfers to other schemes	17,342
(21)	Payments for members joining state scheme	(8)
(11)	Income for members from state scheme	(19)
60	Refunds to members leaving service	94
19,233		17,409

8. Administration and investment management expenses

The costs of administration and investment management are met by the employers through their employer contribution rate.

Investment Expenses

31 March 2012 £000		31 March 2013 £000
1,208	Employee costs	1,314
611	Support services including IT	532
7,177	Management fees	8,763
385	Custody fees	369
52	Performance monitoring service	55
144	Actuarial fees - investment consultancy	145
9,577		11,178

Administrative Expenses

31 March 2012 £000		31 March 2013 £000
2,568	Employee costs	2,744
487	Support services including IT	613
329	Printing and publications	186
37	Pension fund management panel	38
31	External audit fees	22
58	Internal audit fees	57
76	Actuarial fees	63
3,586		3,723

9. Investment income

31 March 2012 £000		31 March 2013 £000
(58,124)	Fixed interest (corporate and government bonds)	(58,068)
(169,762)	Equities	(169,264)
(7,599)	Index linked	(6,152)
(9,737)	Pooled investment vehicles	(11,346)
(24,172)	Property (gross)	(23,033)
4,305	Property non-recoverable expenditure	2,601
(5,263)	Interest on cash deposits	(3,643)
(231)	Stocklending	(516)
(270,583)		(269,421)

In accordance with IAS 12 - Income Taxes, investment income includes withholding taxes and irrecoverable withholding tax is analysed separately as a tax charge. Income received by Legal and General pooled funds is automatically reinvested within the relevant sector fund and thus excluded from the above analysis. Similarly UBS pooled funds for Emerging Market Equities and UK Small Companies, Capital International pooled funds for Emerging Market Equities and High Yield Bonds, Aviva Investors Property Fund, Standard Life Pooled Property Pension Fund and Standard Life Investments UK Property Development Fund in which GMPF invest have income automatically reinvested with that fund.

10. Taxation

GMPF is exempt from UK income tax on interest and from capital gains tax on the profits resulting from the sale of investments. GMPF is exempt from United States withholding tax on dividends and can recover all or part of the withholding tax deducted in some other countries. The amount of withholding tax deducted from overseas dividends which GMPF is unable to reclaim in 2012/13 amounts to £1,943,000 (2011/12 £2,932,000) and is shown as a tax charge.

As Tameside MBC is the administering authority for GMPF, VAT input tax was recoverable on all GMPF activities including expenditure on investment and property expenses.

11. Investments at fair value

The following tables analyse the carrying amounts of the financial assets and liabilities by category.

Value at 1 April 2012 £m		Purchases £m	Sales £m	Change in fair value £m	Value at 31 March 2013 £m
	Designated as at fair value through the fund account				
4,759	Equities	1,920	(1,628)	812	5,863
1,207	Fixed interest	1,586	(1,372)	87	1,508
490	Index linked	80	(331)	17	256
336	Property	61	(8)	(30)	359
1	Derivatives	5	(8)	2	0
3,459	Pooled investment vehicles	522	(463)	413	3,931
10,252		4,174	(3,810)	1,301	11,917
	Loans and receivables				
889	Cash				644
2	Other investments and net assets				28
11,143	Total				12,589

Value at 1 April 2011 £m		Purchases £m	Sales £m	Change in fair value £m	Value at 31 March 2012 £m
	Designated as at fair value through the fund account				
4,972	Equities	1,768	(1,811)	(170)	4,759
1,211	Fixed interest	1,424	(1,475)	47	1,207
379	Index linked	243	(157)	25	490
340	Property	14	(14)	(4)	336
4	Derivatives	14	(16)	(1)	1
3,204	Pooled investment vehicles	755	(604)	104	3,459
10,110		4,218	(4,077)	1	10,252
	Loans and receivables				
856	Cash				889
46	Other investments and net assets				2
11,012	Total				11,143

The change in market value of investments during the year comprises all increases and decreases in the market value of investments held at any time during the year, including profits and losses realised on sales of investment during the year. The net change in fair values shown as £1,301 million above equates to the figure £1,301,300,000 shown in the Fund Account.

Transaction costs are included in the cost of purchases and sale proceeds. They include costs directly charged to the scheme such as fees, commissions, stamp duty and other fees. The value of transaction costs incurred during the year amounted to £3,854,000 (2011/12 £3,446,000). In addition to the transaction costs disclosed above, indirect costs are incurred through the bid-offer spread on investments within the pooled investment vehicles. The amount of indirect costs is not separately provided to the scheme.

Equities

31 March 2012 £000		31 March 2013 £000
2,317,210	UK quoted	2,621,704
2,441,650	Overseas quoted	3,241,218
4,758,860		5,862,922

Fixed interest

31 March 2012 £000		31 March 2013 £000
143,405	UK public sector quoted	164,992
175,861	Overseas public sector quoted	435,880
709,673	UK corporate quoted	678,531
177,664	Overseas corporate quoted	228,256
1,206,603		1,507,659

Index linked

31 March 2012 £000		31 March 2013 £000
385,801	UK public sector quoted	256,089
104,498	Overseas public sector quoted	350
490,299		256,439

Investment Property

31 March 2012 £000		31 March 2013 £000
317,023	UK - Main property portfolio	328,400
19,241	UK - Greater Manchester Property Venture Fund	30,477
336,264		358,877

All directly held investment property is located in England or Scotland and, in order to reduce risk, is diversified over several sectors which include high street retail, offices, industrial/retail warehousing and leisure. Gross and net rental income are shown in Note 9 of these accounts.

With the sole exception of one investment property where a rent sharing arrangement is in place with the freeholder, no directly held investment property has restrictions on its realisation, remittance of income or disposal proceeds.

Committed expenditure in relation to investment property can be found at Note 17.

In accordance with the Investment Property Strategy set by the Management Panel, at 31 March 2013, the investment property manager had taken decisions to sell three investment properties and these were being actively marketed at this date. Their market values totalled £4,475,000.

The following tables summarise the movement in the fair value of investment properties over the year:

Movement in the fair value of investment properties over the year	£000
Balance at 1 April 2012	336,264
Purchases	52,941
Expenditure during year	5,184
Disposals	(10,575)
Net gains/ losses from fair value adjustments	(24,937)
Balance at 31 March 2013*	358,877

^{*}Of which £4,475,000 relates to properties being marketed at 31 March 2013

Movement in the fair value of investment properties over the year	£000
Balance at 1 April 2011	339,811
Purchases	13,211
Expenditure during year	831
Disposals	(13,468)
Net gains/ losses from fair value adjustments	(4,121)
Balance at 31 March 2012**	336,264

^{**}Of which £6,275,000 relates to properties being marketed at 31 March 2012

Future Operating Lease Rentals Receivable

31 March 2012 £000		31 March 2013 £000
20,094	Not later than 1 year	21,039
58,389	Later than 1 year, but not later than 5 years	65,919
130,039	Later than 5 years	159,378
208,522	Total	246,336

The future minimum lease payments due to GMPF under non - cancellable operating leases are stated above.

Where a lease contains a "tenants break" clause then it is only up to this point that the aggregation is made.

Derivatives

31 March 2012 £000		31 March 2013 £000
	Investment assets:	
646	Forward Currency contracts	0
0	FTSE 100 Index future	0
646		0
	Investment liabilities:	
(72)	Forward Currency contracts	0
574	Net (liability)/asset	0

Derivative receipts and payments represent the realised gains and losses on futures contracts and forward currency contracts. GMPF's objectives in entering into derivative positions is to decrease risk in the portfolio.

31 March 2012 Contract	Settlement Date	Settlement Currency Bought Currency Sold		Currency Sold 000	Asset £000	Liability £000	
Forward currency contracts	Within 1 month	GBP	33,180	USD	52,135	619	0
Forward currency contracts	Within 1 month	GBP	20,777	EUR	24,895	24	0
Forward currency contracts	Within 1 month	EUR	2,160	GBP	1,798	3	0
Forward currency contracts	Within 1 month	USD	52,135	GBP	32,633	0	(72)
Forward currency contracts	Within 1 month	GBP	3,676	EUR	4,410	0	0
	1					646	(72)

The above table analyses the derivative contracts held at 31 March 2012 by maturity date. The Forward Currency contracts were all traded on an over the counter basis.

Pooled investment vehicles

31 March 2012 £000			31 March 2013 £000
98,747	Managed funds	-property	100,690
391,287		-overseas equity	587,807
12,909		-overseas corporate bonds	14,856
91,297		-UK private equity & infrastructure	102,109
233,607		-overseas private equity & infrastructure	266,725
38,811		-UK special opportunities portfolio	44,771
7,989		-overseas special opportunities portfolio	18,267
103,890	Unit trusts	-property	107,305
2,044		-overseas private equity	97
122		-UK private equity	1,761
30,060	Insurance policies	-property	29,314
802,372		-UK quoted equity	686,443
229,024		-UK fixed interest	273,099
159,707		-UK index linked securities	194,204
137,019		-UK corporate bonds	131,088
153,010		-UK cash instruments	163,624
907,933		-overseas quoted equity	1,143,472
59,088		-overseas fixed interest	65,500
3,458,916			3,931,131

Cash

31 March 2012 £000		31 March 2013 £000
848,904	Sterling	610,738
40,479	Foreign currency	32,791
889,383		643,529

Other investments balances and net assets

	Terres balances and net assets	
31 March 2012 £000		31 March 2013 £000
171,379	Amounts due from broker	37,387
25,839	Outstanding dividends and recoverable withholding tax	25,687
24,868	Gross accrued interest on bonds	21,533
512	Other accrued interest and tax reclaims	340
222,598	Other investment assets	84,947
(235,681)	Amounts due to broker	(59,663)
0	Variation margin	0
(188)	Irrecoverable withholding tax	(265)
(235,869)	Other investment liabilities	(59,928)
	Employer contributions:	
26,741	- Main scheme	8,916
216	- Additional pensions	203
146	Property	356
4,268	Other	4,056
31,371	Current assets	13,531
(2,596)	Property	(2,677)
(4,995)	Employer contributions - main scheme	0
(1,369)	Employer contributions - additional pensions	(1,784)
(6,307)	Admin & Investment management expenses	(4,229)
(1,016)	Other	(1,388)
(16,283)	Current liabilities	(10,078)
15,088	Net Current Assets	3,453
1,817	Other investment balances and net assets	28,472

12. Local investments

GMPF invests within the North West of England with a focus on the Greater Manchester conurbation in property development and redevelopment opportunities. This programme of investments is delivered through Greater Manchester Property Venture Fund.

31 March 2012 £000		31 March 2013 £000
19,241	Greater Manchester Property Venture Fund	30,477

13. Designated Funds

A small number of employers within GMPF have a materially different liability profile. Some earmarked investments are allocated to these employers. The investments of the Designated Fund incorporated in the Net Asset statement are as follows:

31 March 2012 £000		31 March 2013 £000
212,983	Index linked	221,246
128,728	Cash	108,410
1,375	Other investment balances	1,411
343,086	Net	331,067

14. Summary of manager's portfolio values at 31 March

2012			20	13
£m	%		£m	%
		Externally managed		
5,339	47.9%	UBS Global Asset Management	6,271	49.8%
2,449	22.0%	Legal & General	2,657	21.1%
1,652	14.8%	Capital International	1,903	15.1%
19	0.2%	GVA	30	0.2%
9,459	84.9%		10,861	86.2%
		Internally managed		
374	3.4%	Private equity	434	3.5%
343	3.1%	Designated funds	331	2.6%
550	4.9%	Property	566	4.5%
417	3.7%	Cash, other investments and net assets	397	3.2%
1,684	15.1%		1,728	13.8%
11,143	100.0%	Total	12,589	100.0%

15. Concentration of investment

As at 31 March 2013 GMPF held 21.1% of its net assets in an insurance contract with Legal & General Assurance (Pensions Management) Limited. It is a linked long term contract under Class III of Schedule 1 of the Insurance Companies Act 1982 and not a "with profits" contract.

The entire value of the policy can be realised after one month's notice and future premiums are payable at GMPF's discretion. The policy document has been issued (policy number MF32950) and the value is incorporated in the Net Asset statement within pooled investment vehicles across the following underlying asset classes:

31 March 2012 £000		31 March 2013 £000
802,372	UK equities	686,443
907,933	Overseas equities	1,143,471
229,024	UK fixed interest	273,099
137,019	UK corporate bonds	131,088
59,088	Overseas fixed interest	65,500
159,707	UK Index linked	194,204
153,010	UK cash instruments	163,624
2,448,153		2,657,429

Details of any single investment exceeding 5% of any class or type of security are detailed in the following table (where a year on year comparator figure falls below 5%"Not Applicable"(N/A)is inserted):

Value as at 31 March 2012	Asset class value at 31 March 2012	% of asset class	Investment	Type and nature of investment	Value as at 31 March 2013	Asset class value at 31 March 2013	% of asset class
£000	£000	%			£000	£000	%
272,874	4,758,860	5.70%	BP	Equities - ordinary shares	N/A	5,862,922	N/A
265,005	3,458,916	7.70%	Capital International Emerging Markets Fund	Pooled investment vehicles - shares in open-ended investment company	285,000	3,931,758	7.20%
619	646	95.80%	Currency Forwards	Derivatives - sterling bought, US\$ sold	N/A	0	N/A
N/A	1,206,603	N/A	US Government	Treasury Bonds 0.25% - Fixed October 2015	85,214	1,507,659	5.65%
N/A	1,206,603	N/A	US Government	Treasury Bonds 1.75% - Fixed October 2015	208,158	1,507,659	13.80%
N/A	3,458,916	N/A	UBS Global Emerging Markets Fund	Shares in an open-ended investment company	302,414	3,931,758	7.70%
28,205	490,299	5.80%	UK Government	Treasury Bonds 2.5% - Index Linked July 2016	22,066	256,439	8.60%
71,489	490,299	14.60%	UK Government	Treasury Bonds 2.5% - Index Linked August 2013	70,305	256,439	27.40%
138,022	490,299	28.20%	UK Government	Treasury Bonds 2.5% - Index Linked April 2020	136,025	256,439	53.00%

16. Notifiable interests

As at 31 March 2013 GMPF had holdings of 3% or over in the ordinary share capital of the following quoted companies

UK Equity 31 March 2012 %		UK Equity 31 March 2013 %
7.4	Dixons Retail PLC	7.4
7.3	HMV Group PLC	7.2
6.0	Kesa Electricals PLC	N/A
7.3	Molins PLC	7.3
3.5	Premier Farnell PLC	3.4
3.0	Scapa Group PLC	3.0
9.3	STV Group PLC	9.3
N/A	Chemring Group PLC	3.4
N/A	Darty PLC	6.5
N/A	SIG PLC	3.1

17. Commitments

31 March 2012 £000	Asset type	Nature of commitment	31 March 2013 £000
1,633	Investment property	Commitments regarding refurbishment works	20
260,458	Indirect private equity and infrastructure managed funds	Commitments to funds	318,274
40,120	Special opportunities portfolio managed fund	Commitments to funds	93,815
7,780	Property managed funds	Commitments to funds	7,610
36,350	Property unit trusts	Commitments to funds	16,350
26,600	Property unit trusts	Commitments to lend	26,600
372,941			462,669

The above expenditure was contractually committed as at the 31 March and a series of stage payments are to be made at future dates.

18. Related party transactions

In the course of fulfilling its role as administering authority to GMPF, Tameside MBC incurred costs for services (e.g. salaries and support costs) of £5,074,000 on behalf of the GMPF and paid HMRC VAT (net) of £327,000. Total payments due to Tameside MBC, therefore, amounted to £5,401,000 (2011/12 £5,663,000). GMPF reimbursed Tameside MBC £5,098,000 for these charges and there is a creditor of £303,000 owing to Tameside MBC at the year end (2011/12 £203,000 within Creditors). This creditor has been settled since the year end.

The Executive Director of Pensions has his entire full-time remuneration and employers pension contributions of £130,535 (2011/12 £128,162) charged to GMPF.

There is no direct charge to GMPF for the services provided by other key management personnel who comprise of the Chief Executive, Executive Director of Finance, and Executive Director of Governance of Tameside MBC, but a contribution towards their cost is included in the recharge as detailed above. They receive no additional salary or remuneration for undertaking this role. Details of the total remuneration of these officers, who are regarded as key management personnel and the Chair of the Management Panel can be found by accessing the following links:

www.tameside.gov.uk/statementofaccounts/1213 (note 46); and www.tameside.gov.uk/constitution/part6#appendixa

Paragraph 3.9.4.3 of the CIPFA Code of Practice on Local Authority Accounting in the United Kingdom exempts local authorities from the key management personnel disclosure requirements of IAS 24, on the basis that the disclosure requirements for officer remuneration and members' allowances detailed in section 3.4 of the Code (which are derived from the requirements of Regulation 7(2)-(4) of the Accounts and Audit (England) Regulations 2011 and Regulation 7A of the Accounts and Audit (Wales) Regulations 2005) satisfy the key management personnel disclosure requirements of paragraph 16 of IAS 24. This applies in equal measure to the accounts of Greater Manchester Pension Fund.

The disclosures required by Regulation 7(2)-(4) of the Accounts and Audit (England) Regulations can be found in the main accounts of the administering authority – Tameside MBC.

No senior officers responsible for the administration of GMPF have entered into any contract, other than their contract of employment with Tameside MBC (administering authority).

Under legislation introduced in 2003/04, Councillors are entitled to join the pension scheme. Councillor J Pantall, member of the GMPF Management Panel, and Employee representative F Llewellyn both received pension benefits from GMPF during the financial year. In addition, the following Councillors, members of the GMPF Management and Advisory Panels, and Employee representatives made contributions to GMPF during the financial year:

K Quinn	J Fitzpatrick	A Mitchell	M Rayner
S Quinn	J Lane	A Mulryan	A Lone
G P Cooney	M Smith	J Thompson	D Ward
D Schofield	J C Taylor	M Baines	G Bretherton

Each member of the GMPF Management and Advisory Panels and Working Groups formally considers declarations of interest at each meeting. In addition, an annual return of all declarations of interest is obtained from the members by their respective Councils. Those relevant to GMPF Management Panel membership are listed below.

K Quinn	Director of New Charter Housing Trust (contributing employer to GMPF) Director of Manchester Airport PLC (contributing employer to GMPF)
S Quinn	Committee Member Better Choices (contributing employer to GMPF) Committee Member North West Local Authorities Employers Organisation (Contributing employer to GMPF)
G P Cooney	Director of New Charter Housing Trust (contributing employer to GMPF) Employee of Manchester City Council (contributing employer to GMPF)
J Middleton	Director of New Charter Housing Trust (contributing employer to GMPF)
V P Ricci	Director of New Charter Housing Trust (contributing employer to GMPF)
J C Taylor	Chairman of Tameside Sports Trust (contributing employer to GMPF)
J Fitzpatrick	Member of Shareholder Committee Manchester Airport Plc (contributing employer to GMPF)
M Smith	Employee of Manchester Working Limited (contributing employer to GMPF) Consultative Committee Member Manchester Airport Plc (contributing employer to GMPF) Member of Greater Manchester Fire & Rescue Authority (contributing employer to GMPF)
A Mitchell	Committee Member of Groundwork Organisation (contributing employer to GMPF)
W Pennington	Member of the General Assembly of the University of Manchester (contributing employer to GMPF)

GMPF has an investment in Elisabeth House Manchester Joint Venture unit trust which, at 31 March 2013 was valued at £11,500,000 (2011/12 6,200,000). Peter Morris, Executive Director of Pensions, GMPF and Cllr M Whitley are directors of the Elisabeth House Manchester General Partner. They receive no remuneration for this position.

The administering authority, Tameside MBC, falls under the influence of The United Kingdom Department of Communities and Local Government. GMPF may have significant holdings of UK Government Bonds depending on investment decisions

19. Employer related investment

Greater Manchester Property Venture Fund includes a standing investment of office accommodation leased to Wigan MBC. It is valued at £1,740,000 as at 31 March 2013 (2011/12 £2,300,000) and is included in the Investment property category within the net asset statement.

20. Contributions received and benefits paid during the year ending 31 March 2013

Contributions Received 2012 £m	Benefits Paid 2012 £m		Contributions Received 2013 £m	Benefits Paid 2013 £m
(29)	33	Bolton Borough Council	(31)	33
(18)	21	Bury Borough Council	(17)	21
(54)	110	Manchester City Council	(49)	83
(23)	29	Oldham Borough Council	(20)	29
(22)	30	Rochdale Borough Council	(23)	31
(24)	36	Salford City Council	(25)	32
(21)	26	Stockport Borough Council	(20)	27
(19)	30	Tameside Borough Council (administering authority)	(18)	29
(17)	20	Trafford Borough Council	(17)	21
(28)	37	Wigan Borough Council	(27)	34
(92)	77	Other scheme employers *	(84)	78
(65)	79	Admitted bodies *	(66)	80
(412)	528		(397)	498

^{*} A full list of all scheme and admitted bodies can be found on pages 69 to 79.

21. Funding Strategy Statement and Statement of Investment Principles

GMPF has published a Funding Strategy Statement which can be found on pages 82 to 97 and a Statement of Investment Principles which can be found on pages 108 to 114.

22. Actuarial Review of the Fund

GMPF's last Actuarial valuation was undertaken as at 31 March 2010. A copy of the valuation report can be found on the GMPF website – www.gmpf.org.uk.

The funding policy is set out in the Funding Strategy Statement (FSS) dated 4 March 2011. The key funding principles are as follows:

- To ensure the long-term solvency of the Fund as a whole and the solvency of each of the notional sub-funds allocated to individual employers;
- To ensure that sufficient funds are available to meet all benefits as they fall due for payment;
- To ensure that employers are aware of the risks and the potential returns of the investment strategy;
- To help employers recognise and manage pension liabilities as they accrue, with consideration as to the effect on the operation of their business where the Administering Authority considers this to be appropriate;
- To try to maintain stability of employer contributions;
- To use reasonable measures to reduce the risk to other employers, and ultimately to the Council Tax payer, from an employer ceasing participation or defaulting on its pension obligations;
- To address the different characteristics of the disparate employers or groups of employers to the extent that this is practical and cost-effective; and
- To maintain the affordability of the Fund to employers as far as is reasonable over the longer term

The Valuation revealed that the Fund's assets, which at 31 March 2010 were valued at £10,445 million, were sufficient to meet 96.4% of the present value of promised retirement benefits earned. The resulting deficit was £390 million.

The key financial assumptions adopted for the 2010 valuation were:

Financial assumptions		
Discount rate		
Pay increases*		
Price inflation/Pension increases		

31 March 2010			
Nominal % Real % p.a. % p.a.			
6.3%	3.0%		
4.8%	1.5%		
3.3%	-		

^{*}plus an allowance for promotional pay increases. Short term pay growth was assumed to be 1% p,a, for 2010/2011, 2011/2012 and 2012/2013, reverting to 4.8% p.a. thereafter.

The liabilities were assessed using an accrued benefits method that takes into account pensionable membership up to the valuation date. It also makes an allowance for expected future salary growth to retirement or expected earlier date of leaving pensionable membership.

23. Stocklending

GMPF's custodian, J P Morgan, is authorised to release stock to third parties under a stocklending agreement. Under the agreement, GMPF do not permit J P Morgan to lend UK or US equities.

At the year end the value of stock on loan was £147.7 million (31 March 2012: £69.8 million) in exchange for which the custodian held collateral at fair value of £154.9 million (31 March 2012: £74.2 million), which consisted exclusively of UK, US and certain other government bonds.

24. AVC Investments

GMPF provides an AVC scheme for its contributors, the assets of which are invested separately from GMPF. These amounts are not included in the GMPF accounts in accordance with regulation 4(2)(b) of the Local Government Pension Scheme (Management and Investment of Funds) Regulations 2009 (SI 2009 No 3093).

The scheme provider is Prudential where the sums saved are used to secure additional benefits on a money purchase basis for those contributors electing to pay additional voluntary contributions. The funds are invested in a range of investment products including with profits, fixed interest, equity, cash, deposit, property, and socially responsible funds, as follows:

Contributions paid	£5,919,679
Units purchased	743,189
Units sold	563,497
Fair value as at 31 March 2013	£62,836,787
Fair value as at 31 March 2012	£62,538,515

25. Actuarial present value of promised retirement benefits

CIPFA's Code of Practice on Local Authority Accounting 2012/2013 requires administering authorities of LGPS funds that prepare pension fund accounts to disclose what IAS26 Accounting and Reporting by Retirement Benefit Plans refers to as the actuarial present value of promised retirement benefits.

This value has been calculated by GMPF's Actuary, Hymans Robertson LLP, using the assumptions below.

Assumptions used

The assumptions used are those adopted for the administering authority's IAS19 Employee Benefits report at each year end as required by the CIPFA Code of Practice on Local Authority Accounting 2012/2013.

Financial assumptions

31 March 2012 % p.a.	Year ended:	31 March 2013 % p.a.
2.50%	Inflation/pension increase rate	2.80%
4.30%	Salary increase rate*	4.60%
4.80%	Discount rate	4.50%

^{*} salary increases are 1% p.a. nominal until 31 March 2015 reverting to the long term rate thereafter.

Mortality

Life expectancy is based on GMPF's VitaCurves with improvements in line with the Medium Cohort and a 1% underpin from 2010. Based on these assumptions, the average future life expectancies at age 65 are summarised below:

	Males	Females
Current pensioners	20.1 years	22.9 years
Future pensioners***	22.5 years	25.0 years

^{**} future pensioners are assumed to be currently aged 45

This assumption is the same as at 31 March 2012

Commutation

An allowance is included for future retirements to elect to take 50% of the maximum additional tax-free cash up to HMRC limits for pre-April 2008 service and 75% of the maximum tax-free cash for post-April 2008 service.

Balance sheet



Liabilities have been projected using a roll forward approximation from the latest formal funding valuation as at 31 March 2010. No allowance has been made for unfunded benefits.

Sensitivity analysis

The sensitivities regarding the principle assumptions used to measure the scheme liabilities are set out below.

31 March 2012			31 March 2013	
Approximate % increase to promised retirement benefits	Approximate monetary amount (£m)	Change in assumptions at year ended 31 March	Approximate % increase to promised retirement benefits	Approximate monetary amount (£m)
7%	987	0.5% increase in the Pension Increase Rate	7%	1145
3%	423	0.5% increase in the Salary Increase Rate	3%	491
3%	423	1 year increase in member life expectancy	3%	491
10%	1,410	0.5% decrease in Real Discount Rate	10%	1,635

It should be noted that the above figures are appropriate only for preparation of the accounts of GMPF. They should not be used for any other purpose.

Actuarial statement

This statement has been prepared in accordance with Regulation 34(1) of the Local Government Pension Scheme (Administration) Regulations 2008, and Chapter 6 of the CIPFA/LASAAC Code of Practice on Local Authority Accounting in the UK 2012/13.

Description of Funding Policy

The funding policy is set out in the Administering Authority's Funding Strategy Statement (FSS), dated 4 March 2011. In summary, the key funding principles are as follows:

- to ensure the long-term solvency of the Fund as a whole and the solvency of each of the notional sub-funds allocated to individual employers;
- to ensure that sufficient funds are available to meet all benefits as they fall due for payment;
- to ensure that employers are aware of the risks and potential returns of the investment strategy;
- to help employers recognise and manage pension liabilities as they accrue, with consideration as to the effect on the operation of their business where the Administering Authority considers this to be appropriate;
- to try to maintain stability of employer contributions;
- to use reasonable measures to reduce the risk to other employers and ultimately to the Council Tax payer from an employer ceasing participation or defaulting on its pension obligations;
- to address the different characteristics of the disparate employers or groups of employers to the extent that this is practical and cost-effective; and
- to maintain the affordability of the Fund to employers as far as is reasonable over the longer term.

The FSS sets out how the Administering Authority seeks to balance the conflicting aims of securing the solvency of the Fund and keeping employer contributions stable.

Funding Position as at the last formal funding valuation

The most recent actuarial valuation carried out under Regulation 36 of the Local Government Pension Scheme (Administration) Regulations 2008 was as at 31 March 2010. This valuation revealed that the Fund's assets, which at 31 March 2010 were valued at £10,445 million, were sufficient to meet 96.4% of the liabilities (i.e. the present value of promised retirement benefits) accrued up to that date. The resulting deficit at the 2010 valuation was £390 million.

Individual employers' contributions for the period 1 April 2011 to 31 March 2014 were set in accordance with the Fund's funding policy as set out in its FSS.

Principal Actuarial Assumptions and Method used to value the liabilities

Full details of the methods and assumptions used are described in the valuation report dated 31 March 2011.

Method

The liabilities were assessed using an accrued benefits method which takes into account pensionable membership up to the valuation date, and makes an allowance for expected future salary growth to retirement or expected earlier date of leaving pensionable membership.

Assumptions

A market-related approach was taken to valuing the liabilities, for consistency with the valuation of the Fund assets at their market value.

The key financial assumptions adopted for the 2010 valuation were as follows:

Financial Assumptions	31 March 2010	
	Nominal % p.a.	Real % p.a.
Discount Rate	6.3%	3.0%
Pay Increases*	4.8%	1.5%
Price Inflation / Pension Increases	3.3%	-

^{*} plus an allowance for promotional pay increases. Short term pay growth was assumed to be 1% p.a. for 2010/11, 2011/12 and 2012/13, reverting to 4.8% p.a. thereafter.

The key demographic assumption was the allowance made for longevity. As a member of Club Vita, the baseline longevity assumptions adopted at this valuation were a bespoke set of VitaCurves that were specifically tailored to fit the membership profile of the Fund. Longevity improvements were in line with standard PXA92 year of birth mortality tables, with medium cohort projections and a 1% p.a. underpin effective from 2010. Based on these assumptions, the average future life expectancies at age 65 are as follows:

	Males	Females
Current Pensioners	20.1 years	22.9 years
Future Pensioners	22.5 years	25.0 years

Copies of the 2010 valuation report and Funding Strategy Statement are available on request from Tameside Metropolitan Borough Council, administering authority to GMPF.

Experience over the year since April 2010

The Administering Authority monitors the funding position on a regular basis as part of its risk management programme. The most recent funding update was produced as at 31 December 2012. It showed that the funding level (excluding the effect of any membership movements) has deteriorated over the period because of a fall in real gilt yields, which places a higher value on the liabilities.

The next actuarial valuation will be carried out as at 31 March 2013. The Funding Strategy Statement will also be reviewed at that time.

Steven Law

Fellow of the Institute and Faculty of Actuaries
For and on behalf of Hymans Robertson LLP
9 May 2013



20 Waterloo Street, Glasgow, G2 6DB



Background to GMPF and LGPS

GMPF is the largest fund in the statutory Local Government Pension Scheme for England and Wales. Tameside MBC is the administering authority for GMPF.

Employees of all local and joint authorities in the Greater Manchester area and of many other public bodies have automatic access to the LGPS (unless they are eligible to be a member of another public service pension scheme, such as the teachers, police officers, fire-fighters, Civil Service or NHS pension schemes). Employees of a wide range of other bodies that provide a public service can also join the LGPS if they are covered by a relevant resolution or by an admission agreement. Local authority councillors may also be eligible to join the LGPS. A list of employers who contribute to the GMPF can be found on pages 69 to 79.

The LGPS is currently what is known as a 'final salary pension scheme', whereby someone's membership of the LGPS together with their pay on or near retirement is used to work out their pension benefits. Statutory regulations define the benefits to be paid and not GMPF's investment performance or market conditions. The main benefits offered by the LGPS as it stood at 31 March 2013 are outlined on page 80.

Standard employee contributions vary according to levels of pay, ranging from 5.5% to 7.5% of pay. Employers meet the balance of the cost of the LGPS through variable employer contributions. The employer contribution rates are set by GMPF's actuary every three years following a valuation of the fund. Employer contribution rates can rise or fall depending on the solvency of GMPF and the estimated cost of providing benefits for future membership. The last valuation took place as at 31 March 2010 and the contribution rates to be applied for the three years from 1 April 2011 were then determined. The employer contribution rates for the years 2011-12 and 2012-13 are shown on pages 69 to 79.

Members of the LGPS are contracted out of the State Second Pension (S2P) because it provides at least broadly equivalent benefits. Members and their employers pay lower National Insurance contributions as a result. The LGPS is also registered with Her Majesty's Revenue and Customs, giving rise to various tax benefits, including tax relief on employee contributions.

Membership and Employers

The total number of members overall within GMPF continues to grow. The total number of employee, pensioner and deferred members at 31 March 2013 was 276,122 compared to 269,969 at 31 March 2012. In recent years we have seen the number of pensioner and deferred members grow and employee members reduce. This year we have seen more of the former but the number of employee members has remained approximately the

same. In future years we may see the number of employee members rising too, due to the effects of auto-enrolment, but potentially off set by the effects of planned public expenditure reductions.

There has also continued to be an increase in the number of employers contributing to GMPF in 2012-13. The overall number of actively contributing employers now stands at 342, compared to 301 as at 31 March 2012, with the main source of new employers continuing to be academies. There have also been a number of new admitted bodies. In most cases, these admission agreements have been made to allow existing LGPS members who are outsourced by a local authority or other Scheme employer to a private contractor to continue as members of the LGPS. In other cases, agreements have been made to reflect an existing body's change of legal status.

The total number of employers at 31 March 2013 is made up of 10 local authorities, 3 higher education corporations, 21 further education corporations, 12 foundation or voluntary schools, 86 academies, a further 24 scheme employers and 186 admitted bodies.

Changes to Scheme rules

The LGPS (Miscellaneous) Regulations 2012 came into force on 1 October 2012 and made some detailed changes to the LGPS. A long-standing gap in the Regulations was that when an employer ceased to exist, there was no body that could make member related decisions, for example regarding ill health retirement applications. In practice the administering authority has always stepped into the breach, with the changes to the Regulations confirming this practice.

For details about future changes to the LGPS see the section later headed 'LGPS 2014'.

Death Grants

One of the most contentious areas of work relates to the payment of death grants, due to potential beneficiaries lodging claim and counterclaim. There have also been several cases heard by the Pensions Ombudsman (not involving GMPF) where he has set out how he expects discretions regarding death grants to be applied. In particular, significant events, for example someone getting married after making a death grant nomination, must be taken into account. Practice had also evolved at the Pensions Office, allowing a surviving spouse to be recognised as such rather than as an executor who needs to obtain Letters of Administration.

These developments led to a review of GMPF's policy regarding the payment of death grants, with new guidelines being adopted in July.

Scheme Additional Voluntary Contributions (AVCs)

AVCs continued to be a popular method of providing extra retirement benefits. However so many members have decided to start to pay them at the very end of their careers and thus the Prudential's traditional model, of collecting charges over several to many years, was leading to them undercharging in a material number of instances. They therefore introduced early withdrawal charges as percentage penalties – none of which applied to existing payers of AVCs – but with no cash limit. Attempts were made to persuade the Prudential to introduce a cap, but these were unsuccessful. We did ask various regulators to consider the issue, but none were able to help. Even with the early withdrawal charges, should they apply, AVCs typically remain a good deal to basic rate taxpayers and a very good deal to those paying higher rate tax.

LGPS 2014

The original timetable aimed to have the regulations for the new scheme made by 31 March 2013 to allow a full year for computer programs to be re-written, literature prepared, administrators trained, members informed and so on. The actuality was that no regulations were made by 31 March 2013 and by that date only the first consultation about draft regulations had taken place.

GMPF's reply to that consultation (and later ones) can be found in the 2014 Scheme section on GMPF's website. But in summary it expressed principles that have been expressed for years, with some new comments relating specifically to the new scheme. In particular, we support

- an affordable and sustainable Scheme;
- career averaging;
- sensible governance;
- a lower-cost option, and thus the 50:50 option;
- aggregation of membership that is not unreasonably costly for employers;
- one scheme for both employees and councillors.

The intention continues to be that the new scheme will operate from 1 April 2014, albeit definitive regulations remain outstanding. Its implementation will be challenging.

Other Regulatory & Legislative Issues

We also raised our concerns about the ending of contracting-out in 2016, and the extra National Insurance this would require from both employers and employees. These are serious concerns as the ending of contracting-out, unless there is a compensating change elsewhere or extra funding, will cost employers approximately 2% of pensionable pay on average. In aggregate, the LGA estimates it will cost LGPS employers around £800 - £1,000 million.

Employer Training & Performance

More training to employers was provided than ever before. This included courses being run at the Pensions Office, at Hyde (not least a day on auto-enrolment) and visits from the Pensions Office to employers' premises.

Some employers had major staffing changes that affected their capacity to deal with their pension related work and responsibilities. This was in many cases due to people leaving and taking many years of experience with them. These employers then tended to struggle with supplying the information required for effective and efficient administration, not least the prompt notification of all starters and leavers. The Pensions Office is working with these employers to try and improve performance and the service delivered to scheme members.

EPICi and DART

The Fund now has over 500 employer records, and the complexity of arrangement is growing, necessitating improvements to our current administration arrangements. South Yorkshire Pensions Authority (SYPA) had developed just such a system: its Employer Pensions Information Centre - internal. This was bought and installed during the year and is working well.

SYPA had also developed a data analysis tool, known as DART. This system has also been bought and allows the swift extraction of statistical reports and it will help improve administrative efficiency.

Framework Group

There is an increasing focus on LGPS funds working more closely together to improve efficiency and effectiveness. As an example, GMPF and nine other funds came together to form a framework group to go out to tender for a new computerised pensions administration system. This has been supported by Eversheds Solicitors. The process continues and effort and cost have been materially less than if we had gone out to tender by ourselves.

Value for Money

Benchmarking continues via our membership of the CIPFA club for administering authorities. Our administration costs are still very competitive, with the administration cost per member being £13.59. This compares favourably with the average of £21.42. We also continue to meet with our colleagues from the other five metropolitan funds in order to share ideas and best practice.

We use a mortality tracing firm to help identify deaths of UK pensioners that have not been notified to the Pensions Office.

DCLG is also currently consulting on governance issues and it has also issued a "Call for Evidence" to help form the most effective way of managing the LGPS with the objective of aiming to reduce deficits and improve investment returns.

The outcome of these reviews could result in radicial changes in the way in which LGPS funds are governed and decisions taken.

Automatic enrolment is now in its implementation phase. This means nearly all GMPF's employers must automatically enrol all eligible employees into a workplace pension. It is a phased implementation through to 2017.

Performance Standards

The Pensions Office uses a number of key performance standards in order to measure its work. These standards were reviewed at the beginning of 2011 and a new set of standards were adopted. The table below lists these standards, together with the performance over the year, and includes the total number of cases that were measured.

The requirement is for the Pensions Office to adhere to the standards at a level of 90% or better. As can be seen, this has been achieved for all standards.

Task	Total number of cases	Standard	Within Standard
Written queries answered or acknowledged	3518	5 days	98.35%
New starters processed	10235	10 days	99.60%
Changes in details processed	19489	10 days	99.88%
Helpline telephone calls answered in office hours	40122	100%	96.92%
Pensions forecasts for deferred members	71339	Issued before 31st May	99.70%
Pensions forecasts for active members	61402	Within 5 months of year end	100.00%
Estimates for divorce purposes	415	15 days	99.28%
Non LGPS transfer into the fund processed	64	10 days	99.21%
Non LGPS transfer out quotations processed	634	10 days	99.21%
Non LGPS transfer out payments processed	221	10 days	98.64%
Internal and concurrent transfers processed	818	10 days	90.46%
Refund payments made	334	10 days	97.60%
Deferred benefits calculated	8031	10 days	93.72%
Annuity quotations calculated	131	5 days	100.00%
ARC illustrations calculated	284	10 days	98.94%
AVC amendments notified to employers	754	10 days	100.00%
New retirements benefit options sent	2267	10 days	99.65%
New retirements processed for payment	2290	5 days	99.43%
Deferred benefits processed for payment	2590	5 days	98.34%
Notifications of death processed	3092	5 days	97.80%
Dependant's pensions processed for payment	1053	5 days	98.86%
Death grants processed for payment	417	5 days	99.28%
Retirement lump sum processed by payroll	4214	5 days	100.00%
Payments recalled due to death	2979	By noon on eve of pay day	100.00%
Changes to bank details made	5180	By payroll cut off date	100.00%

Membership levels

Membership changes over the last three years were as follows:

	March 2010	March 2011	March 2012	March 2013
Employees	101,860	97,014	89,783	88,988
Deferreds (all types)	80,195	85,628	90,907	95,529
Pensioners (all types)	80,876	84,673	89,279	91,605
Total	262,931	267,315	269,969	276,122

As expected, the number of pensioner and deferred members continued to grow. Somewhat surprisingly though, despite the effects of reductions in public service budgets, the number of employee members held steady. This is partly explained by the delays at some employers in the provision of data. And next year, due to several large employers auto-enrolling, it is likely to increase.

Exam success Congratulations to Claire Hey, Pensions Office, who was the Chartered Institute of Payroll Professional's (Pensions Faculty) joint top student for Year 1.

Communications

The Pensions Helpline continues to be a popular way for members to communicate with us about their pensions. Over 40,000 calls were received by the Helpline team during the year, with some of the most popular calls being from members informing us of address and bank changes, requesting booklets and forms, and asking questions about tax and their own pension benefits.

Annual benefit statements were issued to employee and deferred members, and a Pension Power newsletter was published for employee members in December.

An unpleasant feature of the year was a resurgence of the mis-selling of pension products with the Pension Power therefore containing a two page article: Don't get ambushed by the pensions cowboys.



Literature relating to outwards transfers has also been strengthened to include explicit warnings about the dangers of leaving the guaranteed and inflationproofed world of the LGPS.

A complaint was made by GMPF to the Advertising Standards Authority about the advertising and false claims of a pension "liberation" organisation. The ASA upheld our complaint and if the company continues to use misleading advertisements, the ASA can impose various sanctions.

Changes have also been made regarding Disclosure, allowing the December Pension Power to be published electronically for those for whom we had email addresses and had not exercised their right to optout of e-communications. This went well and so we are continuing the collection of email addresses to maximise the benefits from e-comms.

Pension Forecasts were also issued to deferred members. Pensioner members received their P60 with our 'Grapevine' newsletter.

Employer contribution rates



Scheme employers:	<u>-</u>	Min Employer Contribution Rate	
Local Authorities	2011-12 %	2012-13 %	
Bolton Borough Council	16.5	17.2	
Bury Borough Council	16.4	17.1	
Manchester City Council	14.6	15.6	
Oldham Borough Council	16.6	16.8	
Rochdale Borough Council	16.2	16.6	
Salford City Council	16.0	16.9	
Stockport Borough Council	15.4	16.0	
Tameside Borough Council	16.3	17.3	
Trafford Borough Council	15.9	16.9	
Wigan Borough Council	16.6	17.6	

Scheme employers:	Min Employer Contribution Rate	
Further Education Corporations	2011-12 %	2012-13 %
Aquinas College	14.9	14.9
Ashton under Lyne 6th Form College	14.9	14.9
Bolton 6th Form College	14.9	14.9
Bolton College	17.9	18.4
Bury College	16.0	16.9
Cheadle & Marple 6th Form College	15.8	15.8
Holy Cross College	14.9	14.9
Hopwood Hall College	15.5	16.3
Loreto 6th Form College	14.9	14.9
Oldham 6th Form College	14.9	14.9
Oldham College	13.2	13.2
Rochdale 6th Form College	14.9	14.9
Salford City College	15.9	16.6
St John Rigby 6th Form College	14.9	14.9
Stockport College of Further & Higher Education	15.6	16.2
Tameside College	13.6	13.6
The Manchester College	14.4	14.4
Trafford College	17.2	17.8
Wigan & Leigh College	16.9	16.9
Winstanley College	14.9	14.9
Xaverian 6th Form College	14.9	14.9

Scheme employers:	Min Employer Contribution Rate	
Higher Education Corporations	2011-12 %	2012-13 %
The University of Bolton	17.2	17.9
Manchester Metropolitan University	16.2	17.1
Royal Northern College of Music	16.3	16.3

Scheme employers:	Min Employer Contribution Rate	
Foundation & Voluntary Schools etc	2011-12 %	2012-13 %
Altrincham Grammar School for Girls (to 16.08.11)	15.9	-
Ashton on Mersey School Sports College (to 30.04.12)	15.9	16.9
Bamford Primary School (to 31.08.11)	16.2	-
Blessed Thomas Holford Catholic School	15.9	16.9
Broadoak School (to 30.04.12)	15.9	16.9
Canon Slade C of E School	16.5	17.2
Crossgates School	16.2	16.6
Healey Primary School	16.2	16.6
Hollingworth Business & Enterprise College	16.2	16.6
Loreto Grammar School (to 31.07.12)	15.9	16.9
Marple Hall School	15.4	16.0
Reddish Vale Technology College (to 31.01.12)	15.4	-
Sale High School	15.9	16.9
Smithy Bridge Primary School	16.2	16.6
St Ambrose Barlow RC High School	16.0	16.9
St Ambrose College (to 30.04.12)	15.9	16.9
St James' C of E Primary School	16.2	16.6
St Kentigern's RC Primary School	14.6	15.6
Wardle High School	16.2	16.6
West Hill High School (to 31.07.11)	16.3	-

Scheme employers:	Min Employer Contribution Rate	
Academies	2011-12 %	2012-13 %
Abraham Guest Academy Trust (from 01.01.12)	16.6	17.6
Bright Futures Educational Trust (from 17.08.11)	15.9	16.9
Altrincham College of Arts (from 01.09.12)		16.9
Altrincham Grammar School for Boys (from 01.02.11)	14.5	15.0
Audenshaw School Academy Trust	14.5	15.0
Bamford Academy (from 01.09.11)	16.2	16.6
Bolton St Catherine's Academy (from 01.09.09)	14.5	15.0
Bright Futures Educational Trust (Cedar Mount) (from 01.08.12)	-	15.6

Scheme employers:	Min Employer Contribution Rate	
Academies (continued)	2011-12	2012-13
Bright Futures Educational Trust (Melland) (from 01.08.12)	<u>%</u>	% 15.6
Bright Futures Educational Trust (Welland) (from 01.08.12)		15.6
Bright Futures Educational Trust (Stamey) (from 01.09.12)		15.6
Broadoak Primary School (from 01.10.11)	 16.0	16.9
Broughton Jewish Cassel Fox (from 01.08.12)	-	16.9
Byrchall High School Academy Trust (from 01.09.12)		17.6
Chapel Street community Schools Trust (from 01.09.12)		17.6
Cheadle Hulme Education Trust (from 01.02.12)	15.4	16.0
Cheetham Church of England Community Academy (from 01.11.11)	14.6	15.6
Chorlton High School (from 01.01.13)	-	15.6
Community First Academy Trust (Platt Bridge) (from 01.02.13)		17.6
Crompton House Church of England School (from 17.08.11)	 16.6	16.8
Denton West End Primary School (from 01.06.12)		17.3
Droylsden Academy	14.5	15.0
E-ACT (Blackley Academy)	14.6	15.6
E-ACT (The Oldham Academy North)	16.6	16.8
Eagley Infant School (from 01.04.12)	-	17.2
Eagley Junior School (from 01.06.12)		17.2
East Manchester Academy	14.6	15.6
Elmridge Academy Trust	-	16.9
Essa Academy	14.5	15.0
Fairfield High School for Girls (from 01.04.11)	14.5	15.0
Flixton Girls' School Academy Trust (from 01.08.11)	15.9	16.9
Fred Longworth High School (from 01.09.11)	16.6	17.6
Great Academies Education Trust	14.5	15.0
Harwood Meadows Primary School (from 01.04.12)		17.2
Hazel Grove High School (from 01.03.12)	15.4	16.0
Kearsley Academy	14.5	15.0
Lever Edge Primary Academy	14.5	15.0
Loreto Grammar School (Academy) (from 01.08.12)		16.9
Manchester Communication Academy	14.6	15.6
Manchester Creative and Media Academy	14.6	15.6
Manchester Enterprise Academy	14.6	15.6
Manchester Health Academy	14.6	15.6
Mellor Primary School (from 01.10.11)	 15.4	16.0
Middleton Academy Limited (St Anne's Academy)	14.5	15.0
New Bridge School (from 01.09.12)		16.8
Northern Education Trust (The Ferns) (from 01.09.12)		17.2
Oakwood Academy (from 01.05.12)		16.9
Oasis Community Learning (Harpur Mount) (from 01.01.13)		15.6
Oasis Community Learning (Limeside Academy) (from 01.09.11)	 16.6	16.8

Scheme employers:	Min Employer Contribution Rate	
Academies (continued)	2011-12	2012-13
	%	%
Oasis Community Learning (MediaCityUK Academy)	14.5	15.0
Oasis Community Learning (Oldham Academy) (from 01.09.10)	16.6	16.8
Park Road Academy Primary School	14.5	15.0
Reddish Vale Academy Trust (from 01.02.12)	15.4	16.0
Sale Grammar School	14.5	15.0
Salford Academy Trust (Albion High) (from 01.09.12)		16.9
Salford Academy Trust (Dukesgate) (from 01.09.12)		16.9
Salford Academy Trust (Marlborough) (from 01.09.12)		16.9
SS Simon and Jude C of E Academy Trust (from 01.11.12)		17.2
St Ambrose College Academy Trust (from 01.05.12)		16.9
St Barnabas C of E Primary Academy Trust (from 01.04.12)		15.6
St Bede Church of England Primary Academy (from 01.07.11)	14.5	15.0
St Paul's (Astley Bridge) C of E Primary School (from 01.10.12)		17.2
The Blue Coat School (from 01.08.11)	16.6	16.8
The Co-operative Academy of Manchester	14.6	15.6
The Dean Trust (Ashton on Mersey School) (from 01.05.12)		16.9
The Dean Trust (Broadoak School) (from 01.05.12)		16.9
The Dean Trust (Forest gate Academy) (from 01.09.12)	-	16.9
The Hathershaw College (from 01.08.11)	16.6	16.8
The King David High School (from 17.08.11)	14.6	15.6
The Rowan Learning Trust (Hawkley Hall) from 01.05.12)		17.6
The Swinton High School Academy Trust (from 01.08.11)	16.0	16.9
Trinity Church of England High School (from 01.02.12)	14.6	15.6
Tyldesley Primary School (from 01.04.12)		17.6
United Learning Trust (Manchester Academy)	12.9	12.9
United Learning Trust (Salford Academy)	12.9	12.9
United Learning Trust (Stockport Academy)	12.9	12.9
United Learning Trust (William Hulme's Grammar School)	12.9	12.9
Urmston Grammar	14.5	15.0
Waterhead Academy	16.6	16.8
Wellacre Technology Academy Trust	14.5	15.0
Wellington School	14.5	15.0
West Hill School (from 01.08.11)	16.3	17.3
Wigan UTC (from 01.01.13)		17.6
Wise Owl Trust (Briscoe Lane Academy) (from 01.09.12)		15.6
Wise Owl Trust (Seymour Road Academy) (from 01.02.13)		15.6
Yesoiday Hatorah School (from 01.04.11)	14.5	15.0

Scheme employers:	Min Employer Contribution Rate	
Others	2011-12 %	2012-13 %
Aintree Village Parish Council	18.3	18.3
Blackrod Town Council	18.3	18.3
Greater Manchester Fire & Civil Defence Authority	19.5	19.5
Greater Manchester Probation Trust	15.5	16.2
Greater Manchester Public Transport Information	14.5	15.5
Greater Manchester Waste Disposal Authority	18.7 plus £535k	19.8 plus £535k
Horwich Town Council	18.3	18.3
Manchester Airport Aviation Services Limited	19.5	19.5
Manchester Airport Ventures Limited	19.5	19.5
Manchester Port Health Authority	18.3	18.3
Northwards Housing Limited	14.0	14.0
Offerton Park Parish Council (to 11.03.12)	18.3	-
One Education Limited (from 01.09.11)	14.6	15.6
Police and Crime Commissioner for Greater Manchester	14.1	14.1
Police and Crime Commissioner for Greater Manchester (Ex Salford) (from 22.11.12)	-	14.1
Rochdale Boroughwide Housing Limited (to 25.03.12)	16.2	-
Saddleworth Parish Council	18.3	18.3
Salix Homes Limited	16.0	16.9
Shaw & Crompton Parish Council	18.3	18.3
Shevington Parish Council (from 01.09.12)	-	18.3
Six Town Housing Limited	16.4	17.1
Stockport Homes Limited	15.4	16.0
The Landing at MediaCityUK Ltd (from 29.11.12)	-	16.9
The Standards Board for England (to 31.03.12)	17.2 plus £8,013k	-
The Valuation Tribunal Service	18.3	18.3
The Velodrome Trust	15.3	15.3
Transport For Greater Manchester	14.5	15.5
Wigan & Leigh Housing Company Limited	16.6	17.6

Scheme employers:	Min Employer Contribution Rate	
Admitted Bodies	2011-12 %	2012-13 %
Action for Children (from 01.04.12)	- 70	
Adactus Housing Association Limited	14.6	15.6
Agilisys Limited (Ex Wigan) (from 01.02.13)		17.6
Allied Publicity Services (Manchester) Limited (from 29.05.09)	16.6	16.8
Alpha Homecare Limited (to 27.02.11)	16.6	
Alternative Futures Group Limited	16.2	16.6
Always There Homecare Limited	16.6	17.6
Amey Highways Limited	14.6	15.6
Ashton Pioneer Homes Limited (New Staff)	16.8 plus £6k	16.8 plus £6k
Ashton Pioneer Homes Limited (Transferred Staff)	16.8 plus £6k	16.8 plus £6k
Assessment and Qualifications Alliance	18.5	19.3
Association for Public Service Excellence (APSE)	14.5	15.4
Balfour Beatty Workplace Limited	16.2	16.6
Better Choices Limited (New Staff)	15.7	15.7
Better Choices Limited (Transferred Staff)	15.7	15.7
Better Choices Limited (Rochdale)	15.7	15.7
Birtenshaw	14.5	15.4
Bolton at Home Limited (New Staff) (from 28.03.11)	15.8	15.8
Bolton at Home Limited (Transferred Staff) (from 28.03.11)	15.8	15.8
Bolton Community Leisure Limited	16.5	17.2
Bolton Racial Equality Council (to 22.07.11)	14.5	-
Borough Care Limited	15.7	16.3
Borough Care Services Limited	21.7 plus £113k	21.7 plus £118k
Bowlee Park Housing Association	15.1	15.1
Breakthrough UK Limited	14.5	15.4
Bullough Cleaning Services Limited	16.6	16.8
Bury Gymnastics Club Limited	16.4	17.1
Business Regulation Solutions Limited	19.6	19.6
Capita IT Services (BSF) Limited [Ex-Man]	14.6	15.6
Capita IT Services (BSF) Limited [Ex-Roc]	16.2	16.6
Capita IT Services (BSF) Limited [Ex-Tam]	16.3	17.3
Care Quality Commission	21.8 plus £63k	21.8 plus £66k
Carewest (Northern) Limited	16.2	16.6
Carillion AM Government Limited (to 03.07.11)	19.5	
Carillion LGS Limited (from 01.11.11)	16.3	17.3
Carillion Services Limited [Ex- Hollingworth]	16.2	16.6

Scheme employers:	Min Employer Contribution Rate	
Admitted Bodies (continued)	2011-12	2012-13
	%	<u>%</u>
Carillion Services Limited [Ex-Tameside]	16.3	17.3
Caritas Diocese of Salford	14.5	15.4
Cash Box Credit Union (previously CUTE)	14.5	15.4
Centra (Education & Training Services) Ltd	14.5	15.4
Centre for Local Economic Strategies (CLES)	14.5	15.4
Chetham's School of Music	14.5	15.4
Church of England Children's Society	16.6	16.8
City South Manchester Housing Trust Ltd (Trfd)	17.3	17.3
City South Manchester Housing Trust Ltd (New)	17.3	17.3
City West Housing Trust Limited	16.0	16.9
Cloverhall Tenants Association Co-operative Ltd	14.5	15.4
Commission for the New Economy Limited	15.7	15.7
Community Integrated Care	14.6	15.6
Compass Contract Services (UK) Limited	16.0	16.9
Compass Contract Services (UK) Limited - ULT	12.9	12.9
Council for Voluntary Service, Rochdale	14.5	15.4
Dance Initiative Greater Manchester	14.5	15.4
Dawn Construction Limited	16.5	17.2
Eastlands Homes Partnership Limited (Trfd Staff)	14.6	15.6
Eastlands Homes Partnership Limited (New Staff)	17.3	17.3
Eastlands Homes Partnership Limited (2009 Transfers)	17.3	17.3
Elite Cleaning & Environmental Services (from 11.06.12)	-	15.6
Employment and Regeneration Partnership Limited	15.7	15.7
Enterprise Manchester Partnership Limited	14.6	15.6
E.ON UK plc [EX-OLDHAM] (from 04.07.11)	16.6	16.8
E.ON UK plc [EX-ROCHDALE/CARILLION] (from 04.07.11)	16.2	16.6
FCHO Limited (I & P) (Trfd Staff)	15.6	15.6
FCHO Limited (I & P) (New Staff)	15.6	15.6
First Manchester Limited	22.5 plus £557k	22.5 plus £757k
Great Places Housing Association (from 30.11.11)	16.6	16.8
Greater Manchester Arts Centre Limited (from 30.03.12)		15.6
Greater Manchester Buses South Ltd	19.8 plus £83K	21.7 plus £87k
Greater Manchester Immigration Aid Unit	14.5	15.4
Greater Manchester Sports Partnership	14.5	15.4
Grosvenor Facilities Management Limited	16.2	16.6
Groundwork Bury & Bolton	16.4	17.1
Groundwork Manchester Salford Stockport Tameside and Trafford (Ex-Manchester)	14.5	15.4

Scheme employers:	Min Employer Contribution Rate	
	2011-12 20	
Admitted Bodies (continued)	%	%
Groundwork Manchester Salford Stockport Tameside and Trafford (Ex-Tameside)	14.5	15.4
Groundwork Oldham and Rochdale	14.5	15.4
Group 4 Total Security Limited	14.6	15.6
Hall Cleaning Services Limited	16.5	17.2
Harrison Catering Services Limited (from 01.06.10 to 31.03.12)	16.5	-
Healthwork Limited (from 01.03.12)	14.6	15.6
Hochtief Facility Management UK Limited (Salford)	16.0	16.9
Hochtief Facility Management UK Limited (Salford2) (from 19.04.12)	16.0	16.9
Hochtief Facility Management UK Limited (Wright Robinson)	14.6	15.6
Housing 21	16.6	16.8
Individual Solutions SK Limited	15.4	16.0
Inspira Cumbria Limited	14.0	14.0
Inspirit Care Limited [Ex-Manchester]	14.6	15.6
Inspirit Care Limited [Ex-Salford]	16.0	16.9
Jacobs Engineering UK Limited	14.6	15.6
JW Cleaning Services Limited [Bolton1] (from 01.04.11)	16.5	17.2
JW Cleaning Services Limited [Bolton2] (from 01.08.11)	16.5	17.2
Kier Facilities Services Limited [Oasis] (from 01.04.11)	14.5	15.0
Kier Facilities Services Limited [Oasis Oldham] (from 01.08.11)	16.6	16.8
Kier Facilities Services Limited [Oldham]	16.6	16.8
Leigh Sports Village Limited	16.6	17.6
Life Leisure	 15.4	16.0
Liverpool Hope University	 15.5	16.0
MacIntyre Care	16.2	16.6
Manchester Airport plc	19.5 plus £970k	19.5 plus £1.016m
Manchester and District Housing Association	12.8	12.8
Manchester Centre for the Deaf	14.5	15.4
Manchester Citizens Advice Bureau	14.5	15.4
Manchester Council for Community Relations	14.5	15.4
Manchester Mental Health and Social Care Trust (from 01.09.10)	14.6	15.6
Manchester Sport and Leisure Trust	14.6	15.6
Manchester Working Limited	14.6	15.6
Marketing Manchester	14.5	15.4
May Gurney Fleet and Passenger Services Limited	 15.9	16.9
Mears Care Limited (from 21.02.11)	16.6	17.6
Mechanics Centre Ltd	14.5	15.4
Monument Cafe Limited (Bolton)	16.5	17.2
Monument Cafe Limited (Bury)	16.4	17.1

Scheme employers:	Min Employer Contribution Rate	
Admitted Bodies (continued)	2011-12	2012-13
Monument Cafe Limited (Trafford)	% 15.9	% 16.9
	19.6	19.6
Meridian Healthcare Limited	plus £64k	plus £67k
Meta Management Services Limited (from 14.05.12)		16.6
Metro Rochdale Employees Credit Union Limited	14.5	15.4
MIDAS Limited	14.5	15.4
Mitie Cleaning and Environmental Services Limited	15.9	16.9
Mitie PFI Limited	16.0	16.9
Mosscare Housing Limited	14.6	15.6
Museum of Science & Industry in Manchester (to 31.01.12)	16.1	
National Car Parks (Manchester) Limited	14.6	15.6
National Museum of Labour History	14.5	15.4
National Museum of Science and Industry (from 01.02.12)	16.1	17.1 plus £85k
Nestor Primecare Services Limited	16.6	17.6
Nestor Primecare Services Limited [Ex-M/care]	14.6	15.6
New Charter Housing Trust Group	22.8	22.4
Capita Managed IT Solutions Limited (Ex Northgate - Bolton)	16.5	17.2
Capita Managed IT Solutions Limited (Ex Northgate - Oldham) (from 01.04.11)	16.6	16.8
North Manchester Law Centre	14.5	
North Western Local Authorities Employers Organisation	14.5	15.4
NPS North West Limited	16.6	17.6
NPS Stockport Limited	15.4	16.0
NSL Limited	16.6	16.8
Nugent Care Society	14.5	15.4
Oldham Citizens Advice Bureau	14.5	15.4
Oldham Community Leisure Limited	12.0	12.0
Open College Network North West Region	14.5	15.4
Parkway Green Housing Trust (New Employees)	17.8	18.3
Parkway Green Housing Trust (Trd Employees)	17.8	18.3
Peak Valley Housing Association Limited	14.6	15.6
Peopleprint Community Media Workshop	16.2	16.6
Positive Steps Oldham	13.6	13.6
Proco NW Limited	16.6	17.6
Pure Innovations Limited	15.4	16.0
Remploy Limited	16.6	16.8
Ringway Handling Services Limited	19.5	19.5
RM Education plc	16.0	16.9
Rochdale Boroughwide Cultural Trust	16.2	16.6
Rochdale Boroughwide Housing Limited [I&P] [Trfd] (from 26.03.12)	18.0	18.0
Rochdale Boroughwide Housing Limited [I&P] [New] (from 26.03.12)	18.0	18.0
Rochdale Citizens Advice Bureau	14.5	15.4

Scheme employers:	Min Employer Contribution Rate	
	2011-12	2012-13
Admitted Bodies (continued)	%	%
Rochdale Development Agency	14.5	15.4
Rochdale Law Centre	14.5	15.4
Safegard Solutions Limited	16.2	16.6
Salford Community Leisure Limited	16.0	16.9
Salford Foundation Limited	14.5	15.4
Salford University	15.3	16.1
Shaw Community Services Limited (1)	16.6	17.6
Shaw Community Services Limited (2) (from 28.02.11)	16.6	17.6
Shopmobility Manchester	14.5	15.4
SMC Premier Cleaning Limited	16.6	16.8
SMC Premier Cleaning Limited (ex RMB) (from 01.09.12)		16.6
Sodexo Limited (Limeside Academy) (from 01.09.11)	16.6	16.8
Sodexo Limited (Oasis MediaCity)	14.5	15.0
Sodexo Limited (Oasis Oldham) (from 01.09.11)	16.6	16.8
Solutions SK Limited	15.4	16.0
South Manchester Law Centre	14.5	15.4
Southway Housing Trust (Manchester) Limited (New Staff)	18.0	18.6
Southway Housing Trust (Manchester) Limited (Trfd Staff)	18.0	18.6
Sparth Community Centre	14.5	15.4
Stagecoach Services Limited	19.8	21.7
Stockport Canal Trust	14.5	14.4
Stockport Citizens Advice Bureau	14.5	15.4
Tameside Citizens Advice Bureau	14.5	15.4
Tameside Sports Trust	15.1	15.1
Taylor Shaw Limited (Blue Coat School)	16.6	16.8
Taylor Shaw Limited (Kier)	16.6	16.8
Taylor Shaw Limited (St Augustine's)	16.6	16.8
Taylor Shaw Limited (Wythenshawe Forum)	14.6	15.6
The Ace-Centre North	12.8	12.8
The Corridor, Manchester (to 30.09.11)	14.6	-
The Salfordian Trust Company Limited	16.0	16.9
The Unity Partnership Limited	16.6	16.8
The University of Manchester	17.5	18.3
The Villages Housing Association Limited	16.6	16.8
The Working Class Movement Library	16.0	16.9
Trafford Community Leisure Trust	15.9	16.9
Trafford Housing Trust Limited	17.4	18.0
UNIAC	14.5	15.4
Viridor Waste (Greater Manchester) Limited	20.6	20.6

Scheme employers:	Min Employer Contribution Rate	
Admitted Bodies (continued)	2011-12 %	2012-13 %
Wardleworth Community Centre Association	14.5	15.4
Wates Construction Limited (from 30.11.11)	16.6	16.8
Western Skills Centre Limited	16.6	17.6
Wigan and Leigh Carers Centre (from 01.07.12)	-	17.6
Wigan Leisure and Culture Trust	16.6	17.6
Wigan Metropolitan Development Company Limited	14.5	15.4
Willow Park Housing Trust	18.0	18.7
Willow Park Housing Trust [2nd Agreement]	18.0	18.7
Wythenshawe Forum Trust Limited	14.6	15.6

Note: Some employers are required to pay further cash amounts in addition to the % rates shown – details are available on request.

The LGPS at a glance

Eligibility for membership

Membership is generally available to employees of participating employers who have contracts of employment for three months or more, are under age 75 and who are not eligible for membership of other statutory pension schemes. Employees of designating bodies or admitted bodies can only join if their employer nominates them for membership of the LGPS. Employees who have a contract of employment for less then 3 months, are under age 75 and who are not eligible for membership of other statutory pension schemes, can opt to join but are not automatically contractually enrolled into the LGPS.

Benefits on retirement

For membership from April 2008 onwards, pension benefits are calculated as 1/60th of final pay for each year of membership. Benefits for earlier membership consist of a pension calculated as 1/80th of final pay for each year of membership plus a lump sum of three times the pension. Actual membership may be enhanced automatically in cases of ill health retirement. Employers may choose to increase membership or pension. Members can normally exchange some pension to provide a bigger lump sum.

Employee contributions

The rate of contribution payable by members varies according to pay level, ranging from 5.5% of pay to 7.5% of pay. The pay ranges to which each contribution rate applies are adjusted each April in line with changes in the cost of living.

Age of retirement

Normal retirement age is age 65, but:

- Pension benefits are payable at any age if awarded due to ill health
- Members may retire with full accrued benefits from age 55 onwards if their retirement is on grounds of redundancy or business efficiency
- Members who have left employment may request payment of benefits from age 55 onwards, but requests made before age 60 need employer consent. Actuarial reductions may apply where benefits come into payment before age 65
- Members who remain in employment may also ask to retire flexibly from age 55 onwards if they reduce their hours of work or grade. Employer consent is required and actuarial reductions may apply.
- Payment of benefits may be delayed beyond age 65 but only up to age 75.

Benefits on death in service

A lump sum is payable, normally equivalent to three year's pay. The administering authority has absolute discretion over the distribution of this lump sum among the deceased's relatives, dependants, personal representatives or nominees. Pensions may also be payable to the member's widow, widower, civil partner, nominated cohabiting partner and dependent children.

Benefits on death after retirement

A death grant is payable if less than 10 years pension has been paid and the pensioner is under age 75 at the date of death, in which case the balance of 10 years of pension is paid as a lump sum. Pensions are also generally payable to the pensioner's widow, widower, civil partner, nominated cohabiting partner and dependent children.

Extra benefits

The LGPS offers several ways for members to improve benefits:

- Payment of additional regular contributions (ARCs) to buy extra pension
- A money purchase additional voluntary contribution (AVC) scheme which operates with the Prudential offering pension and life assurance options.

Cost of living increases

Pensions payable to members who retire on health grounds and to members' spouses etc and children are increased annually by law in line with increases in inflation. Pensions payable to other members who have reached the age of 55 also benefit from this annual inflation proofing. Where a member has an entitlement to a guaranteed minimum pension (which relates to membership up to 5 April 1997), some or all of the statutory inflation proofing may be provided by the Department for Work and Pensions through the State pension.

Further information

More information about the LGPS can be found in the Members Guide available from any of the participating employers or from the Pensions Office, whose address is shown on the back cover.

The LGPS will be changing in 2014.

For more details please see GMPF's website: **www.qmpf.org.uk**





Funding Strategy Statement

1 Introduction

This is the Funding Strategy Statement (FSS) of the Greater Manchester Pension Fund ("the Fund" or "GMPF"), which is administered by Tameside MBC ("the Administering Authority").

It has been prepared by the Administering Authority in collaboration with the Fund Actuary, Hymans Robertson LLP, and after consultation with the Fund's employers and investment Advisors and is effective from 31 March 2011

1.1 Regulatory Framework

Members' accrued benefits are guaranteed by statute. Members' contributions are fixed in the Regulations at a level which covers only part of the cost of accruing benefits. Employers currently pay the balance of the cost of delivering the benefits to members. The FSS focuses on the pace at which these liabilities are funded and, insofar as is practical, the measures to ensure that employers or pools of employers pay for their own liabilities.

The FSS forms part of a framework which includes:

- the Local Government Pension Scheme Regulations 1997 (regulations 76A and 77 are particularly relevant);
- the Local Government Pension Scheme (Administration) Regulations 2008 (regulations 35 and 36);
- Rates and Adjustments Certificate, which can be found appended to the Fund's triennial Actuarial Valuation report;
- actuarial factors for valuing early retirement costs and the cost of buying extra service; and
- the Statement of Investment Principles.

Operating within this framework, the Fund Actuary carries out triennial valuations to set employers' contributions and provides recommendations to the Administering Authority when other funding decisions are required, for example when employers join or leave the Fund. The FSS applies to all employers participating in the Fund.

The key requirements relating to the FSS are that:

- After consultation with such persons as it considers appropriate, the Administering Authority will prepare and publish their funding strategy.
- In preparing the FSS, the Administering Authority must have regard to:
 - FSS guidance produced by CIPFA in March 2004
 - its Statement of Investment Principles published under Regulation 12 of the Local Government Pension Scheme (Management and Investment of Funds) Regulations 2009.
 - The FSS must be revised and published whenever there is a material change in either the policy on the matters set out in the FSS or the Statement of Investment Principles.

The Fund's actuary must have regard to the FSS as part of the fund valuation process.

1.2 Reviewing the FSS

The FSS is reviewed in detail at least every three years in line with triennial valuations being carried out, with the next full review due to be completed by 31 March 2014.

The FSS is a summary of GMPF's approach to funding liabilities. It is not an exhaustive statement of policy on all issues. If you have any queries please contact Steven J Taylor in the first instance at:

steven.taylor@gmpf.org.uk

telephone: 0161-342 2880.

2 Purpose

2.1 Purpose of FSS

The then Office of the Deputy Prime Minister (ODPM) [now the Department for Communities and Local Government (CLG)] stated that the purpose of the FSS is:

- to establish a clear and transparent fund-specific strategy which will identify how employers' pension liabilities are best met going forward;
- to support the regulatory framework to maintain as nearly constant employer contribution rates as possible: and
- to take a prudent longer-term view of funding those liabilities.

These objectives are desirable individually, but may be mutually conflicting.

This statement sets out how the Administering Authority has balanced the conflicting aims of affordability of contributions, transparency of processes, stability of employers' contributions, and prudence in the approach to funding the scheme's liabilities across the range of employers participating in the Fund.

2.2 Purpose of the Fund

The Fund is a vehicle by which scheme benefits are delivered. The Fund:

- receives contributions, transfer payments and investment income;
- pays scheme benefits, transfer values and administration costs.

One of the objectives of a funded scheme is to reduce the variability of pension costs over time for employers compared with an unfunded (pay-as-you-go) alternative.

The roles and responsibilities of the key parties involved in the management of the pension scheme are summarised in the Annex.

2.3 Aims of the Funding Policy

The objectives of GMPF's funding policy include the following:

- to ensure the long-term solvency of the Fund as a whole and the solvency of each of the notional subfunds allocated to individual employers;
- to ensure that sufficient funds are available to meet all benefits as they fall due for payment;
- to ensure that employers are aware of the risks and potential returns of the investment strategy;

- to help employers recognise and manage pension liabilities as they accrue, with consideration as to the effect on the operation of their business where the Administering Authority considers this to be appropriate;
- to try to maintain stability of employer contributions;
- to use reasonable measures to reduce the risk to other employers and ultimately to the Council Tax payer from an employer ceasing participation or defaulting on its pension obligations;
- to address the different characteristics of the disparate employers or groups of employers to the extent that this is practical and cost-effective; and
- to maintain the affordability of the Fund to employers as far as is reasonable over the longer term.

3. Solvency Issues & Target Funding Levels

3.1 Derivation of employer contributions

Employer contributions are normally made up of two elements:

- a) the estimated cost of future benefits being accrued, referred to as the "future service rate"; plus
- b) an adjustment for the funding position (or "solvency") of accrued benefits relative to the Fund's solvency target, "past service adjustment". If there is a surplus there may be a contribution reduction; if a deficit a contribution addition, with the surplus or deficit spread over an appropriate period.

The Fund Actuary is required by the regulations to report the *Common Rate of Employer's Contribution*, for all employers collectively at each triennial valuation. It combines items (a) and (b) and is expressed as a percentage of pay. For the purpose of calculating the Common Contribution Rate, the surplus or deficit under (b) is currently spread over a period of up to 20 years.

The Fund Actuary is also required to adjust the Common Contribution Rate for circumstances which are deemed "peculiar" to an individual employer ². It is the adjusted contribution rate which employers are actually required to pay. The sorts of peculiar factors which are considered are discussed in Section 3.5.

In effect, the Common Contribution Rate is a notional quantity. Separate future service rates are calculated for each employer together with individual past service adjustments according to employer-specific spreading and phasing periods.

For some employers it may be agreed by all relevant parties to pool contributions, see Section 3.7.8.

A breakdown of each employer's contributions following the 2007 valuation for the financial years 2008/09, 2009/10 and 2010/11 can be found in the 31/3/07 Actuarial Valuation report (finalised in 2008). It includes a reconciliation of each employer's rate with the *Common Contribution Rate*. It also identifies which employers' contributions have been pooled with others.

The treatment of any costs of non ill-health and ill-health early retirements differs between employers who are either part of a pool involving a Local Authority employer, or a major employer grouping or not part of any pool, on the one hand, and employers who are part of a pure Non-Local Authority pool, on the other. The former have "early retirement allowances" for non ill-health and for ill-health early retirements built-in

to their employer contribution rate and initially the aggregate of these two allowances are used to fund any such costs. Costs in excess of the aggregate of the "allowances" are met by separate lump-sum employer contributions.

The latter have no "allowance" for non ill-health early retirements but do have an "allowance" for ill-health early retirements built into their contribution rates. For these employers the costs of non ill-health early retirements are met by separate lump-sum employer contributions whilst the costs of ill-health early retirements in excess of the allowance are dealt with via an appropriate adjustment to their contribution rate at the next valuation. (cf Sub-Section 3.9.1)

Employers' contributions are expressed as minima, with employers able to pay regular contributions at a higher rate. Employers should discuss with the Administering Authority before making one-off capital payments.

3.2 Solvency and Target Funding Levels

The Fund Actuary is required to report on the "solvency" of the whole Fund at least every three years.

"Solvency" for ongoing employers is defined to be the ratio of the market value of assets to the value placed on accrued benefits on the Fund Actuary's ongoing funding basis. This quantity is known as a funding level.

The ongoing funding basis has traditionally been used for each triennial valuation for all employers in the Fund. For those scheme employers where the administering authority believes they have a strong strength of covenant the ongoing funding basis will continue to apply.

Where an admission agreement for an Admission Body that is not a Transferee Admission Body and has no quarantor is likely to terminate within the next 5 to 10 years or lose its last active member within that timeframe, the Fund reserves the right to set contribution rates by reference to liabilities valued on a gilts basis (i.e. using a discount rate that has no allowance for potential investment outperformance relative to gilts). The target in setting contributions for any employer in these circumstances is to achieve full funding on a gilts basis by the time the agreement terminates or the last active member leaves in order to protect other employers in the Fund. This policy will increase regular contributions and reduce, but not entirely eliminate, the possibility of a final deficit payment being required when a cessation valuation is carried out.

1 See Regulation 77(4)

2 See Regulation 77(6)

The Fund also reserves the right to adopt the above approach in respect of those Admission Bodies with no guarantor, where the strength of covenant is considered to be weak but there is no immediate expectation that the admission agreement will cease.

The Fund Actuary agrees the financial and demographic assumptions to be used for each such valuation with the Administering Authority.

The Fund operates an identical target funding level for all ongoing employers of 100% of its accrued liabilities valued on the ongoing basis. The time horizon of the funding target for Community and Transferee Admission Bodies will vary depending on the expected duration of their participation in the Fund. Please refer to Section 3.8 for the treatment of departing employers.

3.3 Ongoing Funding Basis

The demographic assumptions are intended to be best estimates of future outcomes within GMPF as advised by the Fund Actuary, based on the past experience of LGPS funds and of GMPF. It is acknowledged that future life expectancy and, in particular, the allowance for future improvements in mortality, is uncertain. Employers should be aware that their contributions are likely to increase in future if longevity exceeds the funding assumptions.

The approach taken is considered reasonable in light of the long term nature of the Fund and the statutory guarantee underpinning members' benefits. The demographic assumptions vary by type of member and so reflect the different member profiles of employers.

The key financial assumption is the anticipated return on the Fund's investments. The investment return assumption makes allowance for anticipated returns from equities in excess of gilts. There is, however, no guarantee that equities will out-perform gilts. The risk is greater when measured over short periods such as the three years between formal actuarial valuations, when the actual returns and assumed returns can deviate sharply.

In light of the statutory requirement for the Fund Actuary to consider the stability of employer contributions, it is normally appropriate to restrict the degree of change to employers' contributions at triennial valuation dates.

Given the very long-term nature of the liabilities, a long term view of prospective returns from equities is taken. For the 2010 valuation, the Main Fund assumption is that GMPF's investments will deliver an average real additional return of 1.8% a year in excess of the return available from investing in index-linked government bonds at the time of the valuation. Based upon the asset allocation of the Main Fund as at 31 March 2010, this is equivalent to taking credit for excess returns

on equities of 2.3% pa over and above the gross redemption yield on index linked gilts on the valuation date and for excess returns of 0.4% pa on the non-equity assets (excluding gilts).

The same financial assumptions are adopted for the majority of employers. The anticipated future return on investments may vary between employers who follow different investment strategies. However, any such variations can only lead to reductions in the anticipated returns as compared with the position of the majority of employers.

3.4 Future Service Contribution Rates

The future service element of the employer contribution rate is traditionally calculated on the ongoing valuation basis, with the aim of ensuring that there are sufficient assets built up to meet future benefit payments in respect of future service. The approach used to calculate each employer's future service contribution rate depends on whether or not new entrants are being admitted. Employers should note that it is only Admission Bodies and some resolution bodies that may have the power not to admit automatically all eligible new staff to GMPF, depending on the terms of their Admission Agreements and employment contracts. It should be noted that employers within a pool will pay the contribution rate applicable to the pool as a whole. Where it is considered appropriate to do so, the Administering Authority reserves the right to set a future service rate by reference to liabilities valued on a gilts basis (most usually for admission bodies that are not a Transferee Admission Body and that have no guarantor in place).

3.4.1 Employers that admit new entrants

The employer's future service rate will be based upon the cost (in excess of members' contributions) of the benefits which employee members earn from their service each year. Technically these rates will be derived using the Projected Unit Method of valuation with a one year control period.

If future experience is in line with assumptions, and the employer's membership profile remains stable, this rate should be broadly stable over time. If the membership of employees matures (e.g. because of lower recruitment) the rate would rise.

3.4.2 Employers that do not admit new entrants

Certain Admission Bodies have closed the scheme to new entrants. This is expected to lead to the average age of employee members increasing over time and hence, all other things being equal, the future service rate is expected to increase as the membership ages.

To give more long term stability to such employers' contributions, the Attained Age funding method is typically adopted. This will limit the degree of future contribution rises by paying higher rates at the outset. However, the Administering Authority may choose to adopt the Projected Unit Method where the circumstances relating to an employer appear to warrant such treatment and where the employer has been advised of the impact of the use of this basis.

Both funding methods are described in the Actuary's report on the valuation.

Both future service rates will include expenses of administration to the extent that they are borne by the Fund and include an allowance for benefits payable on death in service and ill health retirement.

3.5 Adjustments for Individual Employers

Adjustments to individual employer contribution rates are applied both through the calculation of employer-specific future service contribution rates and the calculation of the employer's funding level.

The combined effect of these adjustments for individual employers applied by the Fund Actuary relate to:

- past contributions relative to the cost of accruals of benefits;
- different liability profiles of employers (eg mix of members by age, gender, manual/non manual, part-time/full-time);
- the effect of any differences in the valuation basis on the value placed on the employer's liabilities;
- any different deficit/surplus spreading periods or phasing of contribution changes;
- the difference between actual and assumed rises in pensionable pay;
- the difference between actual and assumed increases to pensions in payment and deferred pensions;
- the difference between actual and assumed retirements on grounds of ill-health from active status;
- the difference between actual and assumed

amounts of pension ceasing on death;

- the savings in early retirement provisions;
- the effect of more or fewer leavers than assumed; over the period between each triennial valuation.

Actual investment returns achieved by following each investment strategy between each valuation are applied proportionately across all relevant employers as appropriate. Transfers of liabilities between employers within the Fund occur automatically within this process, with a sum broadly equivalent to the reserve required on the ongoing basis being exchanged between the two employers, unless the circumstances dictate otherwise.

The Fund Actuary does not allow for certain relatively minor events occurring in the period since the last formal valuation [where Hymans Robertson calculates asset shares – see section 3.6 below], including, but not limited to:

- the actual timing of employer contributions within any financial year;
- the effect of the premature payment of any deferred pensions on grounds of incapacity.

These effects are swept up within a 'miscellaneous item' in the analysis of surplus, which is split between employers in proportion to their liabilities.

3.6 Asset Share Calculations for Individual Employers

The Administering Authority does not account for each employer's assets separately. The Fund Actuary is required to apportion the assets of the whole Fund between the employers at each triennial valuation using the income and expenditure figures provided for certain cash flows for each employer. This process adjusts for transfers of liabilities between employers participating in GMPF, but does make a number of simplifying assumptions. The split is calculated using an actuarial technique known as "analysis of surplus". The methodology adopted means that there will inevitably be some difference between the asset shares calculated for individual employers and those that would have resulted had they participated in their own ring-fenced section of GMPF. The asset apportionment is capable of verification but not to audit standard.

The Administering Authority recognises the limitations in the process, but having regard to the extra administration cost of building in new protections, it considers that the Fund Actuary's approach addresses the risks of employer cross-subsidisation to an acceptable degree.

3.7 Stability of Employer Contributions

3.7.1 Strategies re the balance between Stability & Solvency

A key challenge for the Administering Authority is to balance the need for stable, affordable employer contributions with the requirement to take a prudent, longer-term view of funding and ensure the solvency of the Fund. With this in mind, there are a number of prudential strategies that the Administering Authority may deploy in order to maintain employer contribution rates at as nearly a constant rate as possible. These include the:

- capping of employer contribution rate increases / decreases within a pre-determined range ("Stabilisation"); [3.7.2]
- use of extended deficit recovery periods; [3.7.3 & 3.7.4]
- phasing in of contribution increases / decreases;
 [3.7.5 3.7.7]
- pooling of contributions amongst employers with similar characteristics; [3.7.8]

In addition to these strategies for improving the stability of employer contributions, the Administering Authority may, at its absolute discretion, permit greater "flexibility" around the employer's contributions provided that the employer has provided additional "security" to the satisfaction of the Administering Authority. Such greater "flexibility" may include a reduced rate of contribution, an extended deficit recovery period, or permission to join a pool with another body (eg a relevant and agreeable Local Authority). Additional "security" may include, but is not limited to, provision of a suitable financial bond, a legally-binding guarantee from an appropriate third party, or security over an employer owned asset of sufficient value.

The degree of greater "flexibility" extended to a particular employer is likely to take into account factors such as:

- the extent of the employer's deficit;
- the amount and quality of the security offered;
- the employer's financial security and business plan;
- whether the admission agreement is likely to be open or closed to new entrants.

3.7.2 Stabilisation

There can be occasions when, despite the deployment of contribution smoothing mechanisms such as pooling, phasing and the extension of deficit recovery periods, the theoretical employer contribution rate is not affordable or achievable. This can occur in times of tight fiscal control or where budgets have been set in advance of new employer contribution rates being available.

In view of this possibility, the Administering Authority has commissioned the Fund Actuary to carry out extensive modelling to explore the long term effect on the Fund of capping future contribution increases and decreases. The results of this modelling indicate that it is justifiable to limit employer contribution rate changes to +1% / -1% of employers' contributions per annum from 1 April 2011, subject to the following conditions being met:

- the Administering Authority is satisfied that the status of the employer merits adoption of a stabilised approach; and
- there are no material events between now and 1 April 2011 which render the stabilisation unjustifiable.

In the interests of stability and affordability of employer contributions, the Administering Authority, on the advice of the Fund Actuary, believes that the results of the modelling demonstrate that stabilising contributions as described above can still be viewed as a prudent longer-term approach. However, employers whose contribution rates have been "stabilised" and are therefore paying less than their theoretical contribution rate should be aware of the risks of this approach and should consider making additional payments to the Fund if possible.

The Fund currently has a strong net cash inflow and can therefore take a medium to long term view on determining employer contribution rates to meet future liabilities through operating a Fund with an investment strategy that reflects this long term view. It allows short term investment markets volatility to be managed so as not to cause volatility in employer contribution rates.

The LGPS regulations require that the longer term funding objectives be to achieve and maintain assets to meet the projected accrued liabilities. The role of the Fund Actuary in performing the necessary calculations and determining the key assumptions used, is an important feature in determining the funding requirements. The approach to the actuarial valuation and the key assumptions used at each triennial valuation form part of the consultation undertaken with the FSS.

3.7.3 Deficit Recovery Periods

The Administering Authority recommends to the Actuary to adopt specific deficit recovery periods for all employers when calculating their contributions.

The deficit recovery period starts at the commencement of the revised contribution rate (1 April 2011 for the 2010 valuation). The Administering Authority would normally expect the same deficit recovery period to be used at successive triennial valuations, but would reserve the right to propose alternative recovery periods, for example to improve the stability of contributions.

Where an employer's workforce/payroll is expected to decline, the Administering Authority may choose to specify that any deficit contributions are payable as periodic lump sum cash amounts rather than as a percentage of payroll.

The Administering Authority normally targets the recovery of any deficit over a period not exceeding 20 years. However, these are subject to the maximum lengths set out in the table below.

Type of employer	Maximum length of deficit recovery period
Statutory bodies with tax raising powers and other Govt 'supported' employers	A period not exceeding 20 years
Community Admission Bodies with funding guarantees, subject to the approval of the guarantor and the agreement of the Administering Authority	A period not exceeding 20 years
Transferee Admission Bodies	The period from the start of the revised contributions to the end of the employer's contract or as otherwise agreed with the parent Local Authority letting the contract
Community Admission Bodies that are closed to new entrants e.g. Bus Companies, whose admission agreements continue after the last active member retires	A period equivalent to the expected future working lifetime of the remaining scheme members allowing for expected leavers, or such other period agreed by the employer and approved by the Administering Authority
All other types of employer	A period equivalent to the expected future working lifetime of the remaining scheme members

This maximum period is used in calculating each employer's minimum contributions. Employers may opt to pay higher regular contributions than these minimum rates. For employers that are in deficit at this valuation, there will be no reduction in contribution rates. This will lead to shorter deficit recovery periods for some employers.

3.7.4 Surplus Spreading Periods

Any employers deemed to be in surplus may be permitted to reduce their contributions below the cost of accruing benefits, by spreading the surplus element over 15 years or such other period agreed with the employer and approved by the Administering Authority.

However, to help meet the stability requirement, employers may prefer not to take such reductions.

3.7.5 Phasing in of Contribution Rises

Phasing in periods will be influenced by the perceived credit worthiness of the employer and this will normally be a maximum of 3 years, and statutory bodies with tax raising powers a maximum of 4 years. Increases of less than 2% will be phased in over a maximum of 3 years.

3.7.6 Phasing in of Contribution Reductions

Any contribution reductions will be phased in over 6 years for all employers except Transferee Admission Bodies who may adopt a shorter period.

3.7.7 The Effect of Opting for Longer Spreading or Phasing-In

Employers which are permitted and elect to use a longer deficit spreading period than was used at the 2007 valuation or to phase-in contribution changes will be assumed to incur a greater loss of investment returns on the deficit by opting to defer repayment. Thus, deferring paying contributions is expected to lead to higher contributions in the long-term (depending on the actual financial and demographic performance of the Fund relative to valuation assumptions).

However any adjustment is expressed for different employers, the overriding principle is that the discounted value of the contribution adjustment adopted for each employer will be equivalent to the employer's deficit.

3.7.8 Pooled Contributions

3.7.8.1 Smaller Employers

The Administering Authority allows smaller employers [of similar types] to pool their contributions as a way of sharing experience and smoothing out the effects of costly but relatively rare events such as ill-health retirements or deaths in service. The normal maximum number of active members to participate in a pool is set at 50.

Community Admission Bodies that are deemed by the Administering Authority to have closed to new entrants are not permitted to participate in a pool except with the approval of the relevant Local Authority and/or Administering Authority. Transferee Admission Bodies may only participate in pooling with the relevant parent Local Authority.

Employers who do not wish to continue with current/ historic pooling arrangements have been and are requested to discuss the issue with the Administering Authority.

As at the 2007 valuation, separate pools were operated for FE Colleges, Town and Parish Councils and for smaller Admission Bodies.

The Administrating Authority will consult with relevant employers if it proposes the creation of a new pool.

3.7.8.2 Other Contribution Pools

Schools are pooled with their funding Council.

Some Admission Bodies with guarantors are pooled with their Council.

Those employers that have been pooled are identified in the 31/3/10 Actuarial Valuation report (finalised in 2011).

3.8 Admission Bodies ceasing

Admission Agreements for Transferee contractors are assumed to expire at the end of the contract unless otherwise agreed by the relevant local authority and Administering Authority.

Admission Agreements for other employers are generally assumed to be open-ended until all the benefits have been paid out in full. Contributions, expressed as capital payments, can be agreed with employers after all the employees have retired. These Admission Agreements can however be terminated at any point subject to the terms of the agreement.

The Fund, however, considers any of the following as triggers for the termination of an admission agreement:

- Last active member ceasing participation in the LGPS;
- The insolvency, winding up or liquidation of the admission body;
- Any breach by the Admission Body of any of its obligations under the agreement that they have failed to remedy to the satisfaction of the Fund;
- A failure by the Admission Body to pay any sums due to the Fund within the period required by the Fund; or
- The failure by the Admission Body to renew or adjust the level of the bond or indemnity or to confirm appropriate alternative guarantor as required by the Fund.

In addition either party can voluntarily terminate the admission agreement by giving the appropriate period of notice as set out in the Admission Agreement to the other party (or parties in the case of a Transferee Admission Body).

If an Admission Body's admission agreement is terminated, the Administering Authority may instruct the Fund Actuary to carry out a special valuation to determine whether there is any deficit.

The assumptions adopted to value the departing employer's liabilities for this valuation will depend upon the circumstances. For example:

- (a) For Transferee Admission Bodies, the assumptions would be those used for an ongoing valuation to be consistent with the assumptions used to calculate the initial transfer of assets to accompany the active member liabilities transferred. Where a lower risk investment strategy has been adopted, the assumptions used in the calculation of the cessation liabilities will be consistent with that investment strategy.
- (b) For Admission Bodies that are not Transferee Admission Bodies where its participation is voluntarily ended either by themselves or the Fund, or which triggers a cessation event, the Administering Authority must look to protect the interests of other ongoing employers and will require the actuary to adopt valuation assumptions which, to the extent reasonably practicable, protect the other employers from the likelihood of any material loss emerging in future. Where there is a guarantor, the cessation valuation will normally be calculated using an ongoing valuation basis appropriate to the investment strategy. Where a quarantor does not exist then, in order to protect other employers in the Fund, the cessation liabilities and final deficit will normally be calculated using a "gilts cessation basis" with no allowance for potential future investment outperformance and with an allowance for further future improvements in life expectancy. This approach results in a higher value being placed on the liabilities than would be the case under a valuation on the ongoing funding basis and could give rise to significant payments being required.
- (c) For Admission Bodies with guarantors, it is possible that any deficit could be transferred to the guarantor in which case it may be possible to simply transfer the former Admission Bodies members and assets to the guarantor, without needing to crystallise any deficit.

Under (a) and (b), any shortfall would be levied on the departing Admission Body as a capital payment.

In the event that the Fund is not able to recover the required payment in full directly from the Admission Body or from any bond or indemnity or guarantor, then:

(a) In the case of Transferee Admission Bodies the awarding authority will be liable. At its absolute discretion, the Administering Authority may agree to recover any outstanding amounts via an increase in the awarding authority's contribution rate over an agreed period;

(b) In the case of admission bodies that are not Transferee Admission Bodies and have no guarantor, the unpaid amounts fall to be shared amongst all of the employers in the Fund. This will normally be reflected in contribution rates set at the formal valuation following the cessation date

As an alternative to (b) above where the ceasing Admission Body is continuing in business the Administering Authority, at its absolute discretion, reserves the right to enter into an agreement with the ceasing Admission Body to accept an appropriate alternative security to be held against any funding deficit and to carry out the cessation valuation on an ongoing valuation basis. This approach would be monitored as part of each triennial valuation and the Administering Authority reserves the right to revert to a "gilts cessation basis" and seek immediate payment of any funding shortfall identified.

3.9 Early Retirement Costs

3.9.1 Non III Health early retirements

The overall position in relation to non ill-health early retirements is as set out at the penultimate paragraph of Section 3.1.

It is assumed that members' benefits on age retirement are payable from the earliest age that the employee could retire without incurring a reduction to their benefit and without requiring their employer's consent to retire. Members receiving their pension unreduced before this age other than on ill-health grounds are deemed to have retired "early".

The additional costs of premature retirement are calculated by reference to these ages.

Any additional lump-sum contributions which are required to be made under Section 3.1 arising from non ill-health early retirements become due immediately upon the award of an early retirement. The Administering Authority may agree that an employer be permitted to spread the payment over a period not exceeding 5 years (or the period until the member's normal retirement date if this is shorter). However, the current norm is for the spreading period to be no longer than 3 years.

3.9.2 III health early retirement monitoring

The Fund monitors each employer's, or pool of employers, ill health early retirement experience on an ongoing basis. This information is used to determine any necessary lump-sum employer contributions pursuant to the practice outlined at the penultimate paragraph of Section 3.1.

4. Links to Investment Strategy

Funding and investment strategy are inextricably linked. Investment strategy is set by the Administering Authority, after consultation with the employers and after taking investment advice.

4.1 Investment Strategy

The investment strategies currently being pursued are described in GMPF's Statement of Investment Principles.

The investment strategies are set for the long-term, but the principal strategy (for the "Main Fund") is reviewed annually, to ensure that it remains appropriate to the relevant liability profile and takes account of major movements in market valuations. The Administering Authority has adopted a Main Fund benchmark, which sets the proportion of assets to be invested in key asset classes such as equities, bonds and property. As at 31 March 2010, the proportion to be held in equities and property was 75% of the total Main Fund assets.

The investment strategy of lowest risk would be that which provides cashflows which replicate the expected benefit cashflows (ie the liabilities). Equity investment would not be consistent with this. This strategy informs policy for part of the Fund where liabilities are mature and employers have agreed such an approach.

The Main Fund's benchmark includes a significant holding in equities in the pursuit of long-term higher returns than from a liability matching strategy. The Administering Authority's strategy recognises the relatively immature liabilities relevant to the Main Fund and the secure nature of most employers' covenants.

The same investment strategy is currently followed for all employers covered by the Main Fund. The Administering Authority offers employers the opportunity to pursue a more cautious investment strategy than the Main Fund norm.

4.2 Consistency with Funding Basis

For employers covered by the Main Fund, the funding basis adopts an asset outperformance assumption of 1.8% pa over and above the redemption yield on index linked gilts. The Main Fund's current bespoke investment strategy is broadly 75% held in real assets and 25% in monetary assets. For employers pursuing a more cautious investment strategy than the Main Fund norm, a lower asset outperformance assumption may be adopted as appropriate. Both the Fund Actuary and the investment adviser to the Fund consider that the funding basis fulfils the requirement to take a "prudent longer-term" approach to funding.

The Administering Authority is aware that in the short term – such as the three yearly assessments at formal valuations – the proportion of the assets invested in equities brings the possibility of considerable volatility and there is a material chance that in the short-term, and even the medium-term, asset returns will fall short of the outperformance target. The stability measures described in Section 3 will damp down, but not remove, the effect on employers' contributions.

The Fund does not hold a contingency reserve to protect it against the volatility of equity investments.

4.3 Balance between risk and reward

Prior to implementing its current investment strategies, the Administering Authority considered the balance between risk and reward by altering the level of investment in potentially higher yielding, but more volatile, asset classes like equities. This process was informed by the use of Asset-Liability techniques to model the range of potential future solvency levels and contribution rates.

In the light of the admission of Transferee contractors on different terms to other employers and the 2007 valuation results which showed the sensitivity of individual employers' contributions to changes in investment returns, the Administering Authority is reviewing whether its "dual strategy" approach should be refined. Enabling other investment strategies will require investment in new systems and higher ongoing costs which would have to be borne by the employers. The potential benefits of multiple investment strategies need to be assessed against the costs.

4.4 Intervaluation Monitoring of Funding Position

The Administering Authority monitors investment performance on a quarterly and annual basis. There is also detailed monitoring of new liabilities arising from early and ill-health retirements, the costs of which are met by employers. In addition, the Fund Actuary routinely assesses the funding position quarterly, taking account of actual experience compared to the financial assumptions underlying the valuation. Formally, the Administering Authority reports back to employers at the GMPF Annual General Meeting.

5 Key Risks & Controls

5.1 Types of Risk

The Administering Authority's has an active risk management programme in place. The measures that the Administering Authority has in place to control key risks are summarised below under the following headings:

- financial;
- demographic;
- regulatory; and
- governance.

5.2 Financial Risks

Risk	Summary of Control Mechanisms
Fund assets fail to deliver returns in line with the anticipated	Only anticipate long-term return on a relatively prudent basis to reduce risk of under-performing.
returns underpinning valuation of liabilities over the long-term	Analyse progress at three yearly valuations for all employers.
habilities over the long-term	Use of interim valuations.
Inappropriate long-term investment strategy	Set Fund-specific benchmark, informed by Asset-Liability modelling of liabilities.
	Proposing to examine scope for extending employer-specific investment strategies.
	Annual review of investment strategy incorporates consideration of alternative approaches.
Fall in risk-free returns on Government bonds, leading to rise in value placed on liabilities	Some investment in bonds helps to mitigate this risk and there is scope for employers to increase bond exposure.
Active investment manager under-performance relative to	Short term (quarterly) investment monitoring analyses market performance and active managers relative to their index benchmark.
benchmark	Regular reporting to employers describes Main Fund performance. If appropriate, the Fund Actuary will be asked to evaluate the implications.
Pay and price inflation significantly more than anticipated	The focus of the actuarial valuation process is on real returns on assets, net of price and pay increases.
	Inter-valuation monitoring, as above, gives early warning.
	Some investment in bonds, particularly index-linked, also helps to mitigate this risk.
	Employers pay for their own salary awards and are reminded of the geared effect on pension liabilities of any bias in pensionable pay rises towards longer-serving employees.
Effect of possible increase in employer's contribution rate on	Seek feedback from employers on scope to absorb short-term contribution rises.
service delivery and admission/ scheduled bodies	Mitigate impact through deficit spreading and phasing in of contribution rises.
	Consult employers on possibility of paying more (extra administration and higher regular contributions) to enable employer-specific investment strategies to give greater certainty of cost.

5.3 Demographic Risks

Risk	Summary of Control Mechanisms
Pensioners living longer.	Set mortality assumptions with some allowance for future increases in life expectancy.
	Fund Actuary monitors combined experience of around 50 LGPS funds to look for early warnings of lower pension amounts ceasing than assumed in funding.
	Administering Authority encourage any employers concerned at costs to promote later retirement culture. Each 1 year rise in the average age at retirement would save roughly 5% of pension costs.
Deteriorating patterns of ill health and other early retirements	Employers are charged the extra capital cost of ill health and other early retirements following each individual decision.

5.4 Regulatory Risk

Risk	Summary of Control Mechanisms
Changes to regulations, e.g. more favourable benefits package, potential new entrants to scheme,	The Administering Authority is alert to the potential creation of additional liabilities and administrative difficulties for employers and itself.
e.g. part-time employees	It considers all consultation papers issued by CLG and comments where appropriate.
Changes to national pension	The Administering Authority will consult employers where it considers that it is appropriate.
requirements and/or HM Revenue and Customs rules e.g. effect of abolition of earnings cap for post 1989 entrants from April 2006 tax simplification and budget changes for higher earners	Copies of all submissions are available for employers to see at www.gmpf.org.uk with effect from January 2005.

5.5 Governance Risk

Risk	Summary of Control Mechanisms
Administering Authority unaware of structural changes in an employer's membership (e.g. large fall in employee members, large number of retirements). Administering Authority not advised of an employer closing to new entrants.	The Administering Authority monitors membership movements on an annual basis, via a report from the administrator to the Pension Fund Management Panel. The Actuary may be instructed to consider revising the rates and Adjustments certificate to increase an employer's contributions (under Regulation 38) between triennial valuations. Deficit contributions may be expressed as monetary amounts (see Actuarial Valuation report).
Administering Authority failing to commission the Fund Actuary to carry out a termination valuation for a departing Admission Body and losing the opportunity to call in a debt.	In addition to the Administering Authority monitoring membership movements on an annual basis, it requires employers with Transferee Admission Agreements to inform it of forthcoming changes. It also operates a diary system to alert it to the forthcoming termination of Transferee Admission Agreements.
An employer ceasing to exist with insufficient funding or adequacy of a bond.	 The Administering Authority believes that it would normally be too late to address the position if it was left to the time of departure. The risk is mitigated by: Seeking a funding guarantee from another scheme employer, or external body, where-ever possible. Alerting the prospective employer to its obligations and encouraging it to take independent actuarial advice. Vetting prospective employers before admission. Where permitted under the regulations requiring a bond to protect the scheme from the extra cost of early retirements on redundancy if the employer failed. Offering lower risk investment strategies – with higher employer contributions - for Transferee Admission Bodies to reduce the risk of volatile contributions and a significant debt crystallising on termination.

END OF MAIN BODY OF FSS

ADOPTED BY THE PENSION FUND MANAGEMENT PANEL: 4 March, 2011

Annex - Responsibilities of Key Parties

The Administering Authority should:

- collect employer and employee contributions;
- invest surplus monies in accordance with the regulations;
- ensure that cash is available to meet liabilities as and when they fall due;
- manage the valuation process in consultation with the Fund's actuary;
- prepare and maintain and FSS and a SIP, both after proper consultation with interested parties; and
- monitor all aspects of the Fund's performance and funding and amend FSS/SIP

The individual employer should:

- deduct contributions from employees' pay correctly;
- pay all contributions, including their own as determined by the actuary, promptly by the due date;
- exercise discretions within the regulatory framework;
- make additional contributions in accordance with agreed arrangements in respect of, for example, augmentation of scheme benefits, early retirement strain; and
- notify the administering authorities promptly of all changes to membership or, as may be proposed, which affect future funding.

The Fund Actuary should:

- prepare valuations including the setting of employers' contribution rates after agreeing assumptions with the Administering Authority and having regard to the FSS; and
- prepare advice and calculations in connection with bulk transfers and individual benefit-related matters.

END OF ANNEX



Governance Policy

Greater Manchester Pension Fund (GMPF) – Governance Policy Statement

Constitution

The Administering Authority operates within the Council's Governance arrangements.

The statutory officer roles required are an integral part of the Fund's governance arrangements, these are:

- Head of Paid Service (Chief Executive);
- Monitoring Officer (Executive Director Governance [Borough and Fund Solicitor); and
- Chief Finance Officer (Executive Director Finance [(Borough Treasurer)]

Further details of the Council's Governance arrangements can be found on the Council's website at http://www.tameside.gov.uk/constitution

Delegation

Tameside MBC delegates its function in relation to maintaining the GMPF to the following:

- Pension Fund Management Panel
- Pension Fund Advisory Panel
- Pension Fund Working Groups
- The Executive Director of Pensions.

Frequency of meetings

The Pension Fund Management Panel, the Pension Fund Advisory Panel and the Pension Fund Working Groups meet at least quarterly.

Pension Fund Management Panel

Terms of Reference

Carries out a similar role to that of the trustees of a pension scheme. It is the key decision maker for:

- Investment Management
- Monitoring investment activity and performance
- Overseeing administrative activities
- Guidance to officers in exercising delegated powers.

The detailed terms of reference are reviewed annually by Tameside MBC and the current detailed delegations are contained in the Tameside MBC Constitution referred to below under the heading *Access To Information*.

Structure

Consists of local councillors the majority of which are drawn from Tameside MBC and the remainder drawn from other local authorities within Greater Manchester on the nomination of the remaining 9 local authorities within Greater Manchester acting through the Association of Greater Manchester Authorities. Currently all local authorities are represented on the Management Panel. All members have voting rights.

Pension Fund Advisory Panel

Terms of Reference

To work closely with the Pension Fund Management Panel and to advise on all matters.

The detailed terms of reference are reviewed annually by Tameside MBC and the current detailed delegations are contained in the Tameside MBC Constitution referred to below under the heading *Access To Information*.

Structure

Consists of 10 local councillors one drawn from each of the 10 Greater Manchester local authorities and a minimum of 2 employee representatives nominated by the North West T.U.C. Current and long standing practice is to have 6 employee representatives.

All the elected members and employee representatives have voting rights.

Pension Fund Working Groups

Terms of reference

The Fund utilises Working Groups to consider in detail specific aspects of the Fund's activities and the monitoring of performance.

There are currently six Working Groups which consider particular areas of GMPF activities and make recommendations to the Pension Fund Management and Advisory Panels. The GMPF activities covered by the working groups are:

- Business Development
- Ethics and Audit
- Pensions Administration
- Alternative Investments
- Employer Funding and Viability
- Property

Structure

Membership of the Working Groups is drawn from the members of the Management and Advisory Panels. Each Working Group is chaired by a Tameside MBC councillor.

Director of Pensions

Terms of Reference

- Responsible for implementing the decisions of the Pension Fund Management Panel and for the day-today management of the affairs of the GMPF.
- The Executive Director of Pensions is the administrator of the Fund and acts as the link for members, advisers and investment managers between meetings.
- The delegated powers of the Director of Pensions are reviewed annually and the current powers are contained in the Tameside MBC Constitution referred to below under the heading Access To Information.

In addition GMPF also has the following governance arrangements in place.

External advisers

Three external advisers assist the Pension Fund Advisory Panel in particular regarding investment related issues.

Internal control

Tameside MBC provide internal audit arrangements to GMPF both as a tool of management and with direct reporting to the Ethics and Audit Working Group.

External review

Tameside MBC including the GMPF is subject to external audit. The external auditors are appointed by the Audit Commission. This helps ensure that public funds are properly safeguarded and accounted for and are used economically, efficiently and effectively in accordance with the statutory and regulatory requirements. An audit opinion is given separately on the Fund's Annual Report and Accounts.

Annual Report and Accounts, AGM And Annual Pensioner Forum

Annually a Report and Accounts is produced for approval by the Pension Fund Management Panel at its meeting in September each year. The report currently includes the following sections:

- Chair's Introduction
- Management Structure
- Investment Report
- Statement of Accounts
- Scheme Administration
- Actuarial Statement and Employer Contributions
- Scheme at a glance

The Policy Statement comprising:

- Funding Strategy
- Statement of Investment Principles
- Governance Policy
- Governance Compliance
- Core Belief
- Communications Policy

The Annual Report and Accounts is published on the Fund's website.

An Annual General Meeting, to which all employers are invited, is held within 7 months of the year end, usually early September.

Every two years GMPF hosts a Pensioners Forum. The Annual Report and Accounts are a key element of the Pensioner Forum.

Risk Management

Risk awareness is embedded into the performance management process. Risk Management will continue to feature in the training planned for all GMPF managers. The Ethics and Audit Working Group considers risk management issues.

Communication with employers

Regular meetings are held with GMPF local authority employers and meetings with non-Scheme employers take place twice yearly, at which administrative matters are discussed and updates provided on funding and investment matters. Ad-hoc meetings with employers are held to report on key issues. Training events are also provided for employers and support is also provided by the Pensions Office.

Access to information

- A. Via the GMPF website at **www.gmpf.org.uk** the GMPF Annual Report and Accounts can be accessed:
- B. Via the Tameside MBC website at

www.tameside.gov.uk

Tameside MBC Constitution may be accessed which contains the Terms of Reference and Scheme of Delegation relating to the GMPF.

C. All of the above mentioned documents are also available in hard copy form upon request.



GMPF Governance Compliance Statement

	Not compliant	Fully compliant
(a) The management of the administration of benefits and strategic management of fund assets clearly rests within the main committee established by the appointing council.		✓
(b) That representatives of participating LGPS employers, admitted bodies and scheme members (including pensioner and deferred members) are members of either the main or secondary committee established to underpin the work of the main committee.	×	
(c) That where a secondary committee or panel has been established, the structure ensures effective communication across both levels.		✓
(d) That where a secondary committee or panel has been established, at least one seat on the main committee is allocated for a member from the secondary committee or panel.		✓

Principal A(b) – Structure

Reason for non-compliance:

In addition to the 10 local authorities within the Greater Manchester area the GMPF also has in excess of 300 non-local authority employers whose activities are diverse. It is considered impractical for each or groups of the non-local authority organisations to be separately represented on the GMPF.

To compensate for the lack of direct participation, the Fund holds an AGM to which all employers are invited and they have the opportunity to ask questions. For non local authority employers, meetings are held half yearly. This provides an opportunity for administrative, investment and funding issues to be raised.

Meetings can also be held with individual or groups of employers as required.

At the Advisory Panel, there are 6 representatives of Scheme Members appointed by the North West TUC. These representatives also participate in the Fund's Working Groups.

Principle B - Representation

	Not compliant	Fully compliant
(a) That all key stakeholders are afforded the opportunity to be represented within the main or secondary committee structure. These include:		
(i) employing authorities (including non-scheme employers, eg, admitted bodies);	×	
(ii) scheme members (including deferred and pensioner scheme members;		$\overline{}$
(iii) where appropriate, independent professional observers; and	×	
(iv) expert advisors (on an ad-hoc basis).		$\overline{}$
(b) That where lay members sit on a main or secondary committee, they are treated equally in terms of access to papers and meetings, training and are given full opportunity to contribute to the decision making process, with or without voting rights.		✓

Principal B – Representation

Reason for non-compliance:

Principle B(a)(i) – see explanation provided previously at Principle A(b).

Principle B(a)(iii) – GMPF considers that the roles envisaged by DCLG for an independent professional observer are already adequately catered for within the Fund's current governance arrangements through the participation in the Advisory Panel of 3 expert external advisors from diverse professional backgrounds.

Principle C - Selection and role of lay members

	Not compliant	Fully compliant
(a) That committee or panel members are made fully aware of the status, role and function they are required to perform on either a main or secondary committee.		√
(b) That at the start of any meeting, committee members are invited to declare any financial or pecuniary interest related to specific matters on the agenda.		√
C(a) Induction training is provided to new members. All members participate in mandatory training sessions and support is also provided for voluntary additional training. The induction of new members includes a copy of the Annual Report, that sets out the Management Arrangements and a summary of the responsibilities of the Management and Advisory Panels.		

Principle D - Voting

	Not compliant	Fully compliant
(a)The policy of individual administering authorities on voting rights is clear and transparent, including the justification for not extending voting rights to each body or group represented on main LGPS committees.		√
All members of the Management and Advisory Panels have voting rights.		

Principle E - Training/facility/time/expenses

	Not compliant	Fully compliant
(a) That in relation to the way in which statutory and related decisions are taken by the administering authority, there is a clear policy on training, facility time and reimbursement of expenses in respect of members involved in the decision-making process.		✓
(b) That where such a policy exists, it applies equally to all members of committees, sub-committees, advisory panels or any other form of secondary forum		✓
(c) That the administering authority considers the adoption of annual training plans for committee members and maintains a log of all such training undertaken.	×	

Principle E (c) - Annual training plans

Reason for noncompliance:

- (a) All members attend two mandatory training sessions per annum.
- (b) All new members receive induction training and attend three day LGE introductory training.
- (c) Support is provided to all members re their training needs.
- (d) The Working Group's provide the opportunity for in-depth consideration of all Fund
- (e) A training log is maintained for all members and training must be undertaken by all Panel members.

Principle F - Meetings (frequency/quorum)

	Not compliant	Fully compliant
(a) That an administering authority's main committee or committees meet at least quarterly.		✓
(b) That an administering authority's secondary committee or panel meet at least twice a year and is synchronised with the dates when the main committee sits.		√
(c) That an administering authority who does not include lay members in their formal governance arrangements, must provide a forum outside of those arrangements by which the interests of key stakeholders can be represented.		√

Principle G - Access

	Not compliant	Fully compliant
(a) That subject to any rules in the council's constitution, all members of main and secondary committees or panels have equal access to committee papers, documents and advice that falls to be considered at meetings of the main committee.		✓

Principle H - Scope

	Not compliant	Fully compliant
(a) That administering authorities have taken steps to bring wider scheme issues within the scope of their governance arrangements.		\checkmark

Principle I - Publicity

	Not compliant	Fully compliant
(a) That administering authorities have published details of their governance arrangements in such a way that stakeholders with an interest in the way in which the scheme is governed, can express an interest in wanting to be part of those arrangements.		√



Core Belief Statement

This is the Core Belief Statement ("the Statement") of the Greater Manchester Pension Fund ("the Fund" or "GMPF"), which is administered by Tameside MBC ("the Administering Authority").

It has been prepared by the Administering Authority in collaboration with the Fund Actuary, Hymans Robertson LLP, and after consultation with the Fund's investment Advisors and Managers.

The objective of the Statement is to set out the Fund's key investment beliefs. These beliefs will form the foundation of discussions, and assist decisions, regarding the structure of the Fund, strategic asset allocation and the selection of investment managers.

1. Investment governance

- 1.1 The Fund has the necessary skills, expertise and resources to internally manage some assets, such as property, private equity and cash.
- 1.2 Investment consultants, independent advisors and officers are a source of expertise and research to inform Management Panel decisions.
- 1.3 The Fund is developing its governance structure in order to implement tactical views more readily, but acknowledges that market timing is very difficult.
- 1.4 There can be a first mover advantage in many areas, but it is difficult to exploit and requires the Fund to be willing to take on 'unconventional risks'.

2. Long term approach

- 2.1 The strength of the employers' covenant allows a longer term deficit recovery period and for the Fund to take a long term view of investment strategy.
- 2.2 The most important aspect of risk is not the volatility of returns but the risk of absolute loss and of not meeting the objective of facilitating low, stable contribution rates for employers.
- 2.3 Illiquidity and volatility are shorter term risks which offer potential sources of additional compensation to the long term investor. Moreover, it is important to avoid being a forced seller in short term markets.
- 2.4 Participation in economic growth is a major source of long term equity return.

- 2.5 Over the long term, equities are expected to outperform other liquid assets, particularly government bonds.
- 2.6 Well governed companies that manage their business in a responsible manner will produce higher returns over the long term.

3. Appropriate investments

- 3.1 Allocations to asset classes other than equities and government bonds (eg corporate bonds, private equity and property) offer the Fund other forms of risk premia (eg additional solvency risk/illiquidity risk).
- 3.2 Diversification across asset classes and asset types will tend to reduce the volatility of the overall Fund return.
- 3.3 In general, allocations to bonds are made to achieve additional diversification. However, for a number of those scheme employers with mature liabilities, the Fund does pursue a bond driven liability based strategy.

4. Management strategies

- 4.1 Passive management provides low cost exposure to equities and bonds and is especially attractive in efficient markets.
- 4.2 Active managers can add value over the long-term, particularly in relatively inefficient markets and the Fund believes that by following a rigorous approach it is possible to identify managers who are likely to add value.
- 4.3 The Fund believes that the case for value investing is compelling, but that it may result in prolonged periods of over and underperformance in comparison to a style neutral approach.
- 4.4 Active managers are expensive and fees should be aligned to the interests of the Fund rather than performance of the market.
- 4.5 Active management performance should be monitored over multi-year rolling cycles and assessed to confirm that the original investment process on appointment is being delivered and that continued appointment is appropriate.
- 4.6 Employing a range of management styles can reduce the volatility of overall Fund returns but can also reduce overall outperformance.

Version 1.0, adopted by the Pension Fund Management Panel for Tameside MBC as administering authority for Greater Manchester Pension Fund: March 6, 2009. SJT/PFIG, March 2009.



Statement of Investment Principles

1. Background

- 1.1 This Statement has been prepared in accordance with the Local Government Pension Scheme (Management and Investment of Funds) Regulations 2009 ("the Regulations"). The Regulations require administering authorities to prepare, publish, and when appropriate revise, a written statement recording the investment policy of the pension fund; they also stipulate certain key issues which must be covered in the Statement.
- 1.2 The terms of appointments of any external fund managers are required to include a provision that the fund manager must take account of, and shall not contravene, this Statement in undertaking its management role.
- 1.3 The Local Government Pension Scheme ("the Scheme") was established by statute to provide death and retirement benefits for all eligible employees. The Scheme is a contributory, defined benefit occupational pension scheme.
- 1.4 Tameside MBC ("the Council") became the administering authority of the Greater Manchester Pension Fund ("the Pension Fund" or "the Fund") in 1987 after the abolition of the Greater Manchester County Council in 1986. The Fund covers all ten district councils of Greater Manchester and numerous other smaller employers.
- 1.5 The Statement outlines the broad investment principles governing the investment policy of the Pension Fund. In preparing the Statement, the Council has consulted those persons it considered appropriate.

2. Organisation and management arrangements of the Fund

- 2.1 The investment powers of the Council under the Scheme are given in the Regulations. Amongst other matters, the Regulations require the Council to have regard to both the suitability and diversification of its investments and to take proper advice in making decisions regarding the investment matters of the Fund.
- 2.2 The Council has delegated all its functions as administering authority of the Pension Fund to the Pension Fund Management Panel ("the Management Panel" or "the Panel") which routinely meets on a quarterly basis and whose

- Terms of Reference are detailed in the Council's "Constitution". Amongst other matters, the Panel decides on the investment policy most suitable to meet the liabilities under the Scheme and has ultimate responsibility for the investment strategy.
- 2.3 The Management Panel has in turn appointed a Pension Fund Advisory Panel and external professional Advisors, and has dedicated internal Officers of the Fund to advise it on the exercise of its delegated powers. There are also a small number of Working Groups which report quarterly to the Panel on specialist matters.
- 2.4 The Director of Pensions exercises certain delegated powers as specified in the Constitution and provides the link between the Panel, the external professional Advisors and the Fund's investment managers. Each year a Fund "Business Plan" is submitted by the Director of Pensions to the Management Panel for consideration.
- 2.5 A primary objective of the Council is to maintain a low and stable employer contribution rate. This is to be achieved by attempting to maximise the long-term investment return whilst not exceeding an acceptable degree of risk.
- 2.6 The assets of the Fund are separated into two distinct parts a Main Fund and a Designated Fund. This separation has been made in order to reflect a major difference in liability profiles between most of the employers of the Fund and that of a small number of other employers of the Fund.
- 2.7 Having taken appropriate advice, the Management Panel has decided that a bespoke benchmark, which is biased towards equity is a suitable investment benchmark for the management of the Main Fund. Detail on the Main Fund's bespoke benchmark is included in the Fund's Annual Report and Accounts. This benchmark will be reviewed annually and when appropriate in response to significant changes in the investment environment. The Designated Fund has a bespoke benchmark which is heavily orientated towards UK index linked stock.

- 2.8 The Management Panel has delegated the management of the majority of the Main Fund's securities portfolio to regulated, external, professional fund managers whose activities are defined and constrained by detailed Fund Manager Agreements. The remainder of the Main Fund (including property, venture capital/private equity and elements of UK cash) and the Designated Fund are managed internally by Officers of the Fund. The 'Treasury Management' of all UK cash is undertaken by Officers of Tameside MBC.
- 2.9 The Main Fund is largely actively managed but has a significant element, which is passively managed on a pooled basis. The appointed external fund managers have been given individual differing active multi-asset (ex property) discretionary benchmarks reflecting their perceived skills and the relative efficiency of markets. These individual benchmarks are detailed in the Fund Manager Agreements and have been chosen so as to be consistent with the overall bespoke benchmark determined for the Main Fund.
- 2.10 Each of the Main Fund's external active fund managers has been set the target of achieving a rolling three year average performance which exceeds the average performance of their individual benchmark by 1% per annum. The Fund anticipates that in two years out of three the external active fund managers' annual performance will be within 4½% of the annual performance of their individual benchmark.
- 2.11 The fees of both of the external active fund managers consist of two elements: a fixed base fee together with a performance element which is capped at a prudent level of outperformance. The fees of the Main Fund's external passive fund manager consists of an ad-valorem base fee with no performance element.
- 2.12 The Designated Fund is passively managed on a segregated basis.
- 2.13 The investment returns of the Main Fund, its underlying component portfolios and the Designated Fund are calculated quarterly by an external, third party professional performance measurement company appointed directly by the Council.

2.14 The Management Panel monitors the performance of the appointed external fund managers at each of its quarterly meetings. The performance of the specialist portfolios managed internally by Officers of the Fund is monitored annually by the Panel.

3 The types of investments to be held

- 3.1 The Regulations require the Council to have regard to the suitability of investments and define the types of investments which the Fund is permitted to hold. The Fund operates with the lower limits on investments as defined by Regulation 14(2), except for "contributions to partnerships" where it has resolved to work to a limit of 10% under regulation 14(3). This decision was taken in order to facilitate the Fund implementing its strategic allocation to private equity, infrastructure, property and other investments where pooled vehicles offer the preferred access. This decision complies with the Regulations and will remain in place until revoked.
- 3.2 In addition to the Regulations, the Council has decided to further restrict the types of investment which the appointed external fund managers may hold and to restrict the type and extent of investment activity which they are permitted to undertake. These further detailed restrictions are extensive and are documented in a Schedule to each of the Fund Manager Agreements.
- 3.3 Fund assets currently include a UK and overseas spread of equity, fixed interest bonds (including those issued by Governments, companies and other entities), index linked bonds, venture capital/private equity and property. The Main Fund's external active fund managers are permitted limited use of certain derivatives. The Fund supplements its investment income by participating in a Commission Recapture program.

4 The Balance between different Types of Investments

- 4.1 The Regulations require the Council to have regard to the diversification of its investments.
- 4.2 The overall bespoke benchmark of the Main Fund comprises a mix of different assets (broadly 75% real assets and 25% monetary assets) which is sufficient to provide adequate diversification for the Main Fund. The Fund's Annual Report and Accounts contains more detail on the overall Main Fund benchmark.
- 4.3 The strategic balance of investments takes account of the risk/return characteristics of each asset class and in particular the potential for enhanced long term returns from equity and the higher level of short term volatility associated with that asset class. The overall bespoke benchmark provides a reasonable long-term balance appropriate to the liabilities relevant to the Main Fund and its funding position.
- 4.4 For the Main Fund, tactical asset allocation is delegated to the appointed external fund managers who must operate within asset class and country restrictions which are documented in a Schedule to the Fund Manager Agreements.
- 4.5 The bespoke benchmark of the Designated Fund has also been specifically chosen in the context of the relevant liabilities and funding position.

5 Risk: measurement and management

- 5.1 The Management Panel recognises that risk is inherent in any investment activity. The overall approach is to seek to reduce risk to a minimum where it is possible to do so without compromising returns (eg in operational matters), and to limit risk to prudently acceptable levels otherwise (eg in investment matters).
- 5.2 Operational risk is minimised by:
 - Having custody of the Fund's financial assets provided by a regulated, external, third party, professional custodian appointed directly by the Council with control and liability issues thoroughly addressed in a Custody Agreement;
 - Having the deeds of direct property investments held securely by the Fund's Legal Section;

- Documenting control and liability issues relating to the relationships with the appointed external fund managers in the Fund Manager Agreements;
- Having an external, third party, accounting provider independently maintain complete accounting records relating to the investment activity of the appointed external fund managers and to the entitlements (eg income) arising from the Fund's securities portfolios;
- Officers of the Council's Internal Audit and of the Fund's Investments Group receiving reports on and reviewing the internal operating procedures of the appointed external custodian, fund managers and accounting provider; and
- Subjecting internal investment management activity to close Internal Audit scrutiny.
- 5.3 Investment risk is constrained by:
 - Diversifying across investment managers;
 - Diversifying across types of investment;
 - Restricting external appointed fund manager investment activity as documented in a Schedule to the Fund Manager Agreements;
 - Selecting appropriate investment benchmarks in order to control the risk that the assets will not be sufficient to meet the liabilities whilst also having a strong likelihood of achieving a good return;
 - Taking appropriate internal and external professional advice on the investment activity of both the externally managed securities portfolios and of the internally managed portfolios;
 - Quarterly, formal, Management Panel monitoring of asset allocation against the investment benchmarks and asset class restrictions; and
 - Quarterly, formal, Management Panel monitoring of investment manager and overall Fund activity and performance
- 5.4 Some risks lend themselves to being measured (eg using such concepts as 'Active Risk' and such techniques as 'Asset Liability Modelling') and where this is the case, the Fund employs the relevant approach to measurement. The Fund reviews new approaches to measurement as these continue to be developed.

6 The expected return on investments

- 6.1 There is a broad expectation that in the longer term the return on equity will be greater than on other assets.
- 6.2 The overall Main Fund return is expected to be broadly in line with the overall bespoke benchmark. Over the last twenty years this benchmark has averaged a return which is comfortably ahead of both price and earnings inflation over the same period. However over any shorter period, such as one or five years, actual Main Fund returns may vary significantly from the benchmark and indeed benchmark returns may vary significantly from their long-term averages.
- 6.3 Over the long term appropriate to the liabilities of the Scheme it is expected that the investment returns of both the Main Fund and the Designated Fund will be at least in line with the assumptions underlying the actuarial valuations.

7 The Realisation of Investments

- 7.1 General investment principles require that issues of liquidity and marketability be considered in making any investment decision. Current employer and employee contributions are expected to broadly match or exceed pension payments. In addition the Fund also receives significant investment income. Thus it is not expected that there will be any material need to realise investments in the foreseeable future other than to seek higher returns.
- 7.2 The vast majority of the Pension Fund's assets are readily marketable. However some investments, such as property and more so venture capital/private equity, are less easy to realise in a timely manner. Such relative illiquidity is not considered to have any significant adverse consequences for the Fund.
- 7.3 The Council would inform the appointed external fund managers of any projected need to withdraw funds in order to enable the fund managers to plan an orderly realisation of assets if this proves necessary.

8 Socially Responsible Investment

- 8.1 The Council holds a policy of not interfering in the day to day investment decisions of its investment managers and does not actively invest in nor disinvest from companies solely or largely for social or ethical or environmental reasons.
- 8.2 As a responsible investor, the Council wishes to promote corporate social responsibility, good practice and improved company performance amongst all companies in which it invests. On environmental issues, the Council wishes to promote and encourage compliance with its own "UK Environmental Investment Code". The Fund's appointed external fund managers are encouraged to operate a policy of constructive shareholder engagement with companies.
- 8.3 The Council endeavours to be a socially responsible investor wherever possible but does so within the duties placed upon it under statute and under general trust law principles to manage the Scheme in the best financial interests of the Scheme members and beneficiaries.
- 8.4 From time to time the Fund will pursue certain specific issues direct with investee companies, either individually or, more usually, collectively with other institutional investors via its membership of the 'Local Authority Pension Fund Forum' or the 'Institutional Investors Group on Climate Change', or by means of other ad-hoc groupings.

9 The Exercise of Investment Rights

- 9.1 The exercise of rights which are not voting rights (eg dividend entitlements, rights issues etc) are delegated by the Council to the investment managers of the Pension Fund as part of their normal investment responsibilities.
- 9.2 The Council wishes to exercise the voting rights attaching to its investments to promote and support good corporate governance principles.
- 9.3 The Council requires the appointed external active fund managers to vote on behalf of the Fund at every opportunity in the UK and when reasonably practicable and commercially prudent overseas.

- 9.4 In casting the Fund's votes in the UK, the appointed external active fund managers are mandated to implement the Fund's bespoke "UK Voting Guidelines". Any overseas votes exercised must be cast in line with the spirit of the Guidelines.
- 9.5 The appointed external passive fund manager votes in respect of the Fund at every opportunity in the UK, routinely in respect of the largest 100 US companies and in exceptional circumstances elsewhere overseas.
- 9.6 In casting votes in respect of the Fund in the UK, the appointed external passive fund manager normally implements its own 'Voting Policy'. However the fund manager will vote in respect of the Fund according to the Fund's instructions on a case by case basis should the Fund so require.

10 Stocklending

- 10.1 The Fund itself has participated in a prudently structured Stocklending program via its Custodian since March 2003.
- 10.2 The Fund does not lend UK and US Equities and does not take Cash as collateral. The maximum volumes of stock "on loan" are set at a lower level than the Regulations permit. All loans must be pre-collateralised and be subject to recall upon demand.
- 10.3 Certain pooled vehicles within which the Fund invests may undertake an amount of Stocklending on behalf of the pooled vehicle investors. Where this occurs, the extent of the activity is disclosed by the pooled vehicle. The Fund considers this aspect of the pooled vehicle when making investment decisions.

- Compliance with the guidance given by the Secretary of State (Six CIPFA/Myners Principles)
- 11.1 The Appendix hereto states the extent to which the Fund complies with the guidance given by the Secretary of State and the six principles of investment practice set out in the CIPFA document: "Investment Decision Making and Disclosure in the Local Government Pensions Scheme: A Guide to the Application of the Myners Principles" (2009).
- 11.2 The Appendix also gives reasons for not complying where the Fund does not do so.

Version 2.0, Adopted by the Pension Fund Management Panel for Tameside MBC as administering authority of the Greater Manchester Pension Fund: June 11, 2010

SJT/PFIG, June, 2010

Appendix to Statement of Investment Principles

The Secretary of State guidance (Six CIPFA/Myners Principles for Investment Decision Making and Disclosure in the LGPS)

Principle	Compliance
Effective	The Fund considers that it is compliant with this principle.
decision making	See Section 2) [in particular 2.1 - 2.4]. The Management Panel has decided against a focused 'investment subcommittee' approach to investment decision-making in favour of maintaining the Fund's long-standing inclusive approach. The training needs of Panel members are periodically considered by the Panel and suitable training arrangements are made. The Fund is developing its approach to the CIPFA skills and knowledge framework for members of the Management Panel and to the adoption of training plans.
Clear	The Fund considers that it is compliant with this principle.
objectives	See Sections 2) [in particular 2.5 - 2.12], 3), 4) and 5). The Management Panel is developing a performance measurement framework to measure the overall performance of its advisors.
Risk and	The Fund considers that it is compliant with this principle.
liabilities	See Sections 2) [in particular 2.7], 3), 4) and 5). The Management Panel has an active risk management programme in place. The key risks and the measures to control them are detailed in the Fund's Funding Strategy Statement. The Fund is considering how to further develop its approach to assessing overall risk, mitigating unrewarded risk wherever possible, and identifying any residual risk.
Performance	The Fund considers that it is not fully compliant with this principle.
assessment	See Sections 2) [in particular 2.10, 2.13, and 2.14] and 5.4. The Management Panel currently undertakes informal assessment of its own decisions and the advice of the advisors to, and officers of, the Fund and is developing its approach to formal assessment in these areas.
Responsible	The Fund considers that it is not fully compliant with this principle.
ownership	See Sections 8) and 9). Each appointed external active fund manager reports on its policy and activity in this area to the Fund's specialist "Ethics and Audit Working Group" on an annual basis. The Fund is developing its approach to measuring the effectiveness of its strategy. The Fund is a member of the Local Authority Pension Fund Forum (LAPFF) which promotes the investment interests of local authority pension funds and seeks to maximise their influence as shareholders while promoting corporate social responsibility and high standards of corporate governance among the companies in which they invest. The Fund is considering its position on the Institutional Shareholders Committee's Code on the Responsibilities of Institutional Investors.
Transparency	The Fund considers that it is fully compliant with this principle.
and reporting	See Sections 2), 4) and, in particular, 6). The Fund's Statement of Investment Principles and Governance Compliance Statement are published on the Fund's website together with a full list of the Fund's holdings at year end. The results of monitoring the Fund's investments managers are contained in the Fund's Annual Report and Accounts which is also published on the website. All three documents are freely available in hardcopy to interested parties and their availability is publicised widely amongst scheme members.

END OF APPENDIX (11/06/10)



Communications Policy

Introduction

This statement is published to state the Greater Manchester Pension Fund's strategy of engagement with its stakeholders and to satisfy legislation⁽¹⁾ to prepare, maintain and publish a written statement setting out our policy concerning the following aspects of our communications activities:

- 1: Communications with contributing members
- 2: Communications with deferred members
- 3: Communications with pensioner members
- 4: GMPF Online
- 5: Communications with members' representatives
- 6: Communications with prospective members
- 7: Communications with employing authorities
- 8: Consultation strategy

The Statement of Communications Policy will be revised and republished following any material change in policy.

1 Communications with contributing members

1.1: Benefit illustrations

Once a year we send all members a benefit illustration direct to their home address. This summarises the basic information we hold about them such as date of birth, hours of work, pay for pension purposes and gives estimates of the current and future value of the member's benefits. It also includes an estimate of the current value of survivors' pension benefits.

1.2: Pension Power newsletter

Usually twice a year we produce a newsletter, the main purpose of which is to satisfy disclosure requirements⁽²⁾ by informing contributing members about changes in the regulations of the LGPS. Because of its nature, this publication is not produced at fixed times, but rather in response to changes in the regulations, with reference to the time restrictions imposed by the Disclosure Regulations. It is mailed to home addresses.

1.3: Website

Information about the Scheme is held on the website. We also publish newsflashes and bulletins on the website to provide topical updates about the Scheme.

1.4: Roadshows & seminars

We run information sessions in members' places of work. These are run on demand in conjunction with employers, for a minimum of 20 employees. We run more specialist sessions for members affected by issues such as a public services transferring to a private organisation. We also participate in pre-retirement courses, which are organised by a number of our employers.

1.5: Literature

The main point of reference for members to find out about the key aspects of the LGPS is our Members Guide. This is supported by a range of literature, which goes into more detail on topics such as making a nomination or topping up benefits. A different Guide is produced for councillor members to whom different rules apply, regarding the calculation of benefits.

1.6: Pensions helpline

We provide two helplines: 0161 301 7100 for pensioners and 0161 301 7000 for other members.

2 Communications with deferred members

A member who has left their employer and who has left their benefits on hold is classed as a deferred member. The two main ways of communicating with this class of member are as follows:

2.1: Benefit illustrations

Once a year we send deferred members a benefit illustration direct to their home address. This summarises the basic information we hold about them and gives the up to date value of their benefits.

2.2: Newsletters

As the need arises we send a separate newsletter to all deferred members. This satisfies disclosure requirements by informing them about those changes in the regulations of the LGPS that affect them. Because of its nature, this publication is not produced at fixed times, but rather in response to changes in the regulations, with reference to the time restrictions imposed by the Disclosure Regulations. This newsletter is also mailed to home addresses.

2.2: Pensions helpline

Deferred members can also telephone the helpline.

- (1) Local Government Pension Scheme (Amendment) (No. 2) Regulations 2005
- (2) Occupational Pension Schemes (Disclosure of Information) Regulations 1996 (as amended) & 2008.

3 Communications with pensioner members

Pensioner members include retired members and dependants, eg widows. The main ways we communicate with this class of member are as follows:

3.1: Pensions Payslip

All pensioners receive a combined payslip and P60 when the April pension payment is made. Mailed with this is the Pensions Grapevine newsletter (see 3.2). All pensioner members will receive a May payslip and will also receive a payslip at any other time where the amount of net pension changes by more than £5.

3.2: Pensions Grapevine newsletter

This newsletter is mailed direct to home addresses. It is produced once a year and is sent with the April payslips. It includes information regarding the amount of pensions increase, tax codes, a summary of the Fund's finances and other information of relevance to pensioners.

3.3: Pensioners' Forum

This event is held every other year and gives pensioners an opportunity to visit information stands staffed by specialists in various fields such as tax, State benefits and will making. Presentations are made by staff from GMPF and visiting speakers, covering the Fund's finances, pensioner matters and other items.

3.4: Pensioners' helpline

Pensioners can telephone 0161 301 7100.

4 GMPF Online

All members may register for GMPF Online. This allows them, via a PIN, to see data relating to themselves, eq. pension payments.

5 Communications with members' representatives

Materials available to members are available on request to their representatives. Also, as new literature is produced, samples are sent to the six employee representatives that are members of the Pension Fund Advisory Panel.

6 Communications with prospective members

6.1: Basic information

It is a requirement under the Disclosure Regulations that all prospective members are given basic information about the Scheme. In view of this we ask all GMPF employers to give a copy of the Members' Guide (see 1.5) to every prospective member, ideally with their letter of appointment.

6.2: Promoting the Scheme

We also have a simple booklet, which gives very brief details of the Scheme and its benefits. This is available on demand, for distribution by employers, and is especially relevant to those employers who do not have a policy of automatic entry for new staff (ie some admission bodies). We can also use the booklet to target non-members, reminding them of the benefits of joining.

7 Communications with Employing Authorities

7.1: Annual General Meeting

We hold our AGM within 7 months of year end (generally in September) and an invitation is extended to every employer. The AGM includes a presentation summarising the Annual Report & Accounts.

7.2: Regular meetings

We regularly host meetings to keep our employing authorities up to date with developments in the Scheme, and to give them a forum to discuss common issues, good practice etc. For these meetings we divide our employers into two groups: local authorities and non-local authorities. The former meet quarterly and the latter biannually.

7.3: Seminars

As the need arises we host more specialist seminars on subjects such as auto-enrolment, and open these to representatives from all employers.

7.4: Employers' Website

We have a separate website for employers where they can access information of a more technical nature.

7.5: Employers' Guide

We have also produced our own guide to the Local Government Pension Scheme that provides employers with detailed technical guidance on many aspects of the Scheme Regulations.

8 Consultation & engagement strategy

8.1: The strategy

The different types of member are consulted regularly. A selection of each member group receives a questionnaire, in order to express satisfaction levels with our service, to make suggestions for improvement and any other comments.

8.2: Member groups

- Representative groups are selected and up to 2000 questionnaires issued. The groups are:
- New Members
- Long-term active members
- New pensioners
- Long-term pensioner members
- Deferred Members
- Non-members & Leavers

8.3: Results

The results are reported to the Pensions Administration Working Group and published on the GMPF and Tameside websites. Recommendations for service improvement are considered and added to the Business Plan if appropriate.



Pension Administration Strategy

- 1: The Regulations
- 2: Review of the Charter
- 3: Employer Duties & Responsibilities
- 4: Pensions Office Duties & Responsibilities
- 5: Unsatisfactory performance

The commencement date for this revised strategy is 1 February 2013.

This strategy recognises that for administration costs to be minimised, and the mutual service to the member to be maximised, employers and the administering authority must co-operate closely.

- 1 The Regulations
- 1.1 This Strategy is made under regulation 65 of the LGPS (Administration) Regulations 2007. Related legislation includes:
 - The LGPS (Benefits, Membership & Contributions) Regulations 2007;
 - The LGPS (Transitional Provisions) Regulations 2007 Regulations;
 - The Local Government (Early Termination of Employment) (Discretionary Compensation) (England and Wales) Regulations 2000;
 - The Occupational Pension Schemes (Disclosure of Information) Regulations 1996;

including any amendments to any of these Regulations.

This Strategy is complemented by the Pensions Office' Guide to the Local Government Pension Scheme.

2 Review

2.1 This Strategy will be reviewed at least triennially and will be revised following any material change in policies that relate to the Strategy.

3 Employer Duties & Responsibilities

- 3.1 Each employer shall nominate a person who will act as the Pensions Office's primary contact. There may be separate contact persons for Pension Fund Accountancy.
- 3.2 Authorised officers whose names and specimen signatures are held by the Pensions Office (the Office) must sign all documents and/or instructions received from an employer. In signing a document an authorised officer is not merely certifying that the form comes from the employer stated, but also that the information being provided is correct. Consequently if an authorised officer is certifying information that someone else has compiled, eg leaving information including a final pay, (s)he should satisfy him/herself that the information is correct.
- 3.3 It is the employer's responsibility to ensure that details of the nominated representative and authorised signatures are correct, and to notify the Office of changes to either immediately.
- 3.4 The employer shall provide the Office with year-end information to 31 March each year in an approved format no later than 30 April or the next working day in valuation year, and by 15 May or the next working day in the other two years. Such information should be accompanied by a final statement, duly signed by an authorised officer, balancing the amounts paid over during the year with the totals on the year end return certifying that the amounts paid reflect the contributions deducted from employees during the year. The information should distinguish those amounts representing deductions for voluntary contributions, with those for ARCs being differentiated, and the employees paying those voluntary contributions.

During the year the employer should forward notifications to the Office, with 90% compliance or better (excluding retirements), as follows:

New starters	within two months of the employee joining, or such shorter period as required by any auto-enrolment obligations under the Pensions Act 2008 (generally this tends to be before or within one month of the employee's automatic enrolment date).	
Change in contributor's details FORM PF5	within 2 months of the event. Changes that are notified electronically, either on-line or via a computerised file, should also be made within two months of the event.	
Early leavers FORM PF48	within 2 months of the employee leaving.	
Retirements	With retirements it is recognised that some members retire with little or no notice and so the 90% performance standard will not apply. Nonetheless where possible it is the mutual desire of employer and Office to pay the retirement grant (cleared funds), into the member's bank account on the first day of retirement. Consequently, retirement notifications (Form PF71e) should be received by the Office at least a month before the last day of service where possible.	
Incapacity	Regarding incapacity retirements, some employers give notice whilst others make payments in lieu instead. With the latter it is understood that PF71e forms will be sent necessarily after the member has left. When a PF71e is not forwarded prior to retirement, it should be forwarded as soon as possible thereafter.	
Disclosure Regulations	Great care must also be taken to avoid breaking the Disclosure Regulations. Consequently when a retirement takes place before age 65 the latest a PF71e is to be received in the Office is no later than one month after the date of retirement. Where a retirement takes place on or after age 65, the Office must receive the PF71e no later than 10 working days after the date of retirement.	
Death in membership FORM PF74	within 3 working days of all the information being gathered, e.g. birth and marriage certificates.	

Regarding the Data Protection Act 1998, the employer will protect from improper disclosure any information about a member contained (where applicable) on AXIS, and also membership certificates and any other item sent from the Office. It will also only use information supplied or made available by the Office for the operation of the Local Government Pension Scheme.

- 3.7 Regarding the Occupational Pension Schemes (Disclosure of Information) Regulations 1996, the employer will issue to all new employees eligible to join the Fund, at the time of appointment, a copy of the employees' guide to the pension scheme (*Your Pension a simple guide*). This may be in the form of:
 - a PDF, or

3.6

• the employer can also direct all new employees to the members' website (**www.gmpf.org.uk**), where the guide is available to view and/or download.

Text for inclusion in appointment letters is referred to in section 2.17 of the *Pensions Office Guide to the LGPS*.

- The employer will ensure that both employee and employer contributions are deducted at the correct rate, including any contributions that are due on leave of absence with reduced or no pay and any additional contributions the GMPF request the employer to collect. Contributions (but not Prudential additional voluntary contributions) should be paid to the GMPF on a monthly basis by cheque or preferably BACS payment to Sort Code: 16-00-02, Account No: 21103726. For all such payments form PF8 (Remittance Advice) must be completed and forwarded to Pensions Accountancy either with the cheque or in advance of the BACS payment. The PF8 needs to be certified by an authorised officer, detailing the period for which the contributions were due and showing the breakdown between employees and employers contributions for the period in question. All contributions (but not Prudential additional voluntary contributions) should be credited to the GMPF without delay by the first working day of the month following that in which they were deducted. Under the Pensions Act 1995 the Pensions Regulator may be notified if contributions are not received before the 19th of the month following that in which they were deducted. If contributions are overdue by more than one month the employer will be required to pay interest.
- 3.9 The employer will pay any Prudential additional voluntary contributions to the Prudential within one week of them being deducted. Under the Pensions Act 1995 the Pensions Regulator may be notified if contributions are not received before the 19th of the month following that in which they were deducted
- 3.10 In the event of the Office being fined by the Pensions Regulator, this fine will be passed on to the relevant employer where that employer's action or inaction (eg. the failure to notify a retirement within the time limits described above), caused the fine.
- 3.11 From time to time Tameside MBC auditors may request member data or may ask to attend at employer offices to carry out audits regarding, for example, the calculation of final pays. Employers are requested to co-operate with these activities.

4 Pensions Office Duties & Responsibilities

- 4.1 The Office will act for the employer regarding:
 - the issue of membership certificates, with the employer continuing to be responsible for employer decisions, and the Office for administering authority ones;
 - the determination of benefits following the death of a deferred beneficiary or pensioner;
 - the payment of annual or spouses' compensation, and any adjustments due arising from, for example, re-employment.
- 4.2 To issue forms, newsletters, booklets and such other materials as are necessary for the administration of the Scheme.
- 4.3 To support employers by way of:
 - the Pensions Office Guide to the Local Government Pension Scheme;
 - technical notes;
 - the GMPF employers' website;
 - Pensions Officer Meetings, with employers being invited to submit agenda items;
 - day to day contact.
- 4.4 There is also an open invitation for employer Pensions Officers and other representatives to visit the Office, subject to notice, to discuss any aspect of co-operation.
- To produce annual pension forecasts for despatch to contributors by 31 August each year (assuming receipt of accurate year-end information from the employer by 30 April or 15 May, as appropriate).

- 4.6 Annual benefit statements to be issued to deferred members by 31 May.
- To operate in 90% (or better) accordance with standards set by the Pension Fund Management Panel that in summary are as below, with day meaning working day:

Task	Standard
Letters/emails answered or acknowledged	5 days
New starters processed	10 days
Changes in details processed	10 days
Calls to helpline answered in office hours	100%
Pensions forecasts issued for deferred members	By 31 May
Pensions forecasts issued for active members	By 31 August *
Estimates for divorce purposes processed	10 days
Non-LGPS inward transfers processed	15 days
Non-LGPS transfer out quotations processed	10 days
Non-LGPS transfer out payments processed	10 days
Internal and concurrent transfers processed	10 days
Refund payments	10 days
Deferred benefits calculated	10 days
Annuity quotations calculated	5 days
ARC illustrations calculated	10 days
AVC amendments noted on AXIS	10 days
New retirement letters sent detailing options	10 days **
New retirement benefits processed for payment following receipt of election	5 days ***
Deferred benefits processed for payment following receipt of election	5 days ***
Notification of a death processed	5 days
Processing of dependants' pensions for payment following receipt of all documents	5 days
Processing of death grants for payment following receipt of all documents/due date	5 days
Retirement lump sums processed for payment by Payroll	5 days
Stopping of pension (inc BACS recall) upon notification of death	Processed if received before noon on the eve of payday
Changes to bank details notified	Processed if received before closedown day

^{*} where year end returns have been received on time

^{** |}or within 20 days of the retirement date if the retirement notification is received sufficiently in advance

^{***} or within 10 days of the retirement if the election is received sufficiently in advance

5 Unsatisfactory Performance

5.1 Where an employer materially fails to operate in accordance with the standards described in this Strategy, which leads to extra costs being incurred by the administering authority, the administering authority may issue a written notice to the employer requiring that these extra costs be met by the employer.

Useful contacts

General members' enquiries

Greater Manchester Pension Fund, Concord Suite, Manchester Road, Droylsden, Tameside, M43 6SF



www.gmpf.org.uk (mail@gmpf.org.uk





0161 301 7000

Director of Pensions

Peter Morris

Greater Manchester Pension Fund, Council Offices, Wellington Road, Ashton under Lyne, Tameside, OL6 6DL



0161 342 2952



peter.morris@tameside.gov.uk

Pensions Administration

Greater Manchester Pension Fund, Concord Suite, Manchester Road, Droylsden, Tameside, M43 6SF

Head of Pensions Administration, Ged Dale



0161 301 7227



ged.dale@gmpf.org.uk

Investments

Greater Manchester Pension Fund, Council Offices, Wellington Road, Ashton under Lyne, Tameside, OL6 6DL

Head of Pensions Investments, Steven J Taylor



0161 342 2880



steven.taylor@gmpf.org.uk

Accountancy

Greater Manchester Pension Fund, Council Offices, Wellington Road, Ashton under Lyne, Tameside, OL6 6DL

Head of Pensions Accountancy, Tracey Boyle



0161 342 2883



tracey.boyle@tameside.gov.uk

Legal

Greater Manchester Pension Fund, Council Offices, Wellington Road, Ashton under Lyne, Tameside, OL6 6DL

Head of Pension Fund Legal, Ray Grainger



0161 342 3435



ray.grainger@tameside.gov.uk

Property

Greater Manchester Pension Fund, Council Offices, Wellington Road, Ashton under Lyne, Tameside, OL6 6DL

Head of Property Investments, Charles Lofstedt



0161 342 3741



charles.lofstedt@tameside.gov.uk

Special thanks to all the organisations who supplied information or photographs for this report, including Invensys, Morrisons, Pizza Hut and U-POL.